# The Mindfulness-Based Ecotherapy Workbook

Charlton Hall, MMFT, LMFT/S

#### Copyright © 2015 Charlton Hall

All rights reserved. No part of this book may be reproduced in any form, except for the inclusion of brief quotations in a review, without permission in writing from the author. The author grants permission to reproduce the worksheets contained in this work only for the purposes of use in a therapeutic setting. Reproduction for any other purpose is forbidden without author permission. If worksheets are reproduced during the course of a program, copyright and contact information must be left intact.

You may contact the author at chuck@mbft.org

ISBN-13: 978-1514840108 ISBN-10: 1514840103

## Contents

ACKNOWLEDGMENTS	4
ABOUT THIS HANDBOOK	4
Overview of the Mindfulness-Based Ecotherapy Workbook and Program	5
Session 1: Mindful Awareness	19
Session 2: Radical Acceptance	37
Session 3: Wise Mind and Wise Body	53
Session 4: Letting Go	75
Session 5: Living in the Now	87
Session 6: Centering	105
Session 7: Connecting	119
Session 8: Nature as Metaphor	139
Session 9: Nature as Teacher	165
Session 10: Nature as Nurture	179
Session 11: Nature as Healer	195
Session 12: Living in True Self	211
Glossary	229
References	234
ABOUT THE MINDFULNESS-BASED ECOTHERAPY PROGRAM	242
ABOUT THE AUTHOR	242
Books by Charlton Hall, MMFT, LMFT/S	242

## ACKNOWLEDGMENTS

My journey into the world of ecotherapy began in my teen years in the 1970s when I read works about Native American holy men and healers. From books like *Black Elk Speaks* and *Lame Deer, Seeker of Visions* I learned to trust my own inner wisdom. From books like *Rolling Thunder* and *Seven Arrows* I learned to trust the healing power of nature. And from Joseph Campbell's collected works and Carlos Castaneda's *Don Juan* series I learned the power of personal myth.

In the 1990s I discovered my Celtic heritage and began to read works by those who followed a Celtic spiritual path. A book from this genre that helped to shape my path was John O' Donohue's book, *Anam Cara: A Book of Celtic Wisdom. Anam cara* is Gaelic for *"friend of the soul,"* and O' Donohue's work is indeed that.

All of these works, and others like them, set my feet on the path of nature. To their authors I will be forever grateful.

## **ABOUT THIS HANDBOOK**

The *Mindfulness-Based Ecotherapy Workbook* was written to replace my earlier work, *The Mindful Ecotherapy Handbook*. This new handbook is dramatically different from the prior edition. Both were written to accompany the 12-week *Mindfulness-Based Ecotherapy* workshop series, but this new edition was created as more information and research became available.

This new version of the handbook introduces the 12 skills of Mindfulness-Based Ecotherapy (MBE) and introduces one of these skills at each of the 12 sessions in the program. Although this book is designed to accompany the 12-week Mindfulness-Based Ecotherapy workshop series, it may also be completed on your own at home. The experiential nature of the work allows anyone with access to outdoor spaces the opportunity to complete the series.

If you are completing it on your own, you may visit the website at www.mbft.org or email me at chuck@mbft.org for resources, assistance or clarification. I'd also love to hear your feedback regarding this book!

## **Overview of the Mindfulness-Based Ecotherapy Workbook and Program**

Mindfulness-Based Ecotherapy (MBE) is a blending of Mindfulness and Ecopsychology. MBE uses nature to facilitate mindful awareness. MBE is used as a framework for helping individuals and families to find deeper connections in their own lives, and to give more meaning and enjoyment to the activities of daily living.



"I went to the woods because I wished to live deliberately, to front only the essential facts of life, and see if I could not learn what it had to teach, and not, when I came to die, discover that I had not lived."

- Henry David Thoreau, Walden

## 0.0 Introduction to Mindfulness-Based Ecotherapy

Do you enjoy nature? Have you ever been camping, hiking or canoeing? Do you enjoy hunting and fishing? If so, you are probably already aware of nature's power to relax and heal. A large and growing body of research demonstrates that nature is good for the mind as well as the body.

Mindfulness is a way of paying attention to the moment in which you find yourself by focusing on your immediate experience rather than on ruminations that may be producing stress depression, or anxiety. The benefits of mindfulness as a tool for stress reduction and self-improvement have been thoroughly researched. Mindfulness works so well in this capacity that it has been referred to as the *"penicillin of mental health."* 

Mindfulness-Based Ecotherapy (MBE) is a blending of Mindfulness and Ecopsychology. MBE uses nature to facilitate *mindful awareness*, the first skill of MBE, covered in the materials for Session 1.

For those of you interested in learning more about mindfulness and ecopsychology, there is an extensive list of citations and references at the end of this book.

MBE is used as a framework for helping individuals and families to find deeper connections in their own lives, and to give more meaning and enjoyment to the activities of daily living. By re-integrating ourselves with nature, we are able to tap into nature's healing power and to heal the earth as we heal ourselves.

## 0.1 What is Mindfulness?

Think about the last time you were stressed out or depressed about something. Hold that thought in your mind and ask yourself, "Was the stress due to something that happened in the past? Was it about something that may or may not happen in the future? How much of what I was anxious about has to do with right now, at this very moment, as I read this sentence?" Mindfulness is a way of paying attention to what is happening right now, in this moment.

By focusing on our experiences in the now, from moment to moment, we come to realize that we are free to choose which thoughts and feelings to pay attention to, and which thoughts and feelings not to focus on. This doesn't mean that we're trying to stop thinking or feeling. It means that we're just making a conscious choice on how much attention to focus on those thoughts or feelings.

The past only exists in our memories. The future is only a projection of the past. Anxiety about future events is the result of playing the odds based on past experiences and expecting similar occurrences to happen in the future. Mindfulness is a way of using the present moment to choose what to believe about the past and the future. We can choose which memories to pay attention to, and which projections about the future to focus our attention on. Mindfulness isn't about trying to make anxious or depressing thoughts and feelings go away. It is about choosing whether or not to dwell on such thoughts and feelings.

Try this: Imagine that everything that has ever stressed you out or depressed you is written on this page. Now hold this book about six inches from your nose, or as close to your face as you can while still being able to read the words on this page.

With the book this close to your face, how much of your surroundings can you see? If you're like most people, you probably can't see much of anything in the immediate environment except this book. If your stressful thoughts and feelings were written on this page, they'd be in the way. They'd be blocking your view. When we let our stressful thoughts and feelings occupy all of our attention, then like this book, they tend to block our view of anything else that might be going on in our lives.

Now instead of having all your stressful and depressing thoughts written on this page, imagine that they're written on a boomerang. If you tried to throw that boomerang away, it would eventually come back to you. If you weren't careful, it might actually smack you in the head on its return trip! The harder you try to throw this boomerang away, the faster it comes back to you. When we try to "throw away" stressful and depressing thoughts and feelings, they tend to come right back at us as well. That's because, like it or not, stressful and depressing thoughts and feelings are just as much a part of us as happy thoughts and feelings. Trying to throw them away is trying to throw away a part of ourselves.

What if, instead of trying to throw that boomerang away, you simply set it in your lap? If you did this, those negative thoughts and feelings written on the boomerang would still be with you, but they wouldn't be blocking your view. You could still see and interact with the world, but you also wouldn't be trying to throw away a part of yourself.

Mindfulness is a way of setting that boomerang of stressful and depressing thoughts in your lap so you can see the world around you. It's not a way of trying to throw those thoughts and feelings away. Remember, if you try to do that, the boomerang may come back with a vengeance! Instead, mindfulness is about learning to accept that such thoughts and feelings are a natural part of existence, and accepting that we don't have to let them keep us from interacting with the world unless we consciously choose to do so.

#### 0.2 Upstairs Brain vs. Downstairs Brain

Feelings of depression, anxiety, sadness, and other emotions are generated in a part of the brain called the *limbic system*. This 'downstairs' portion of the brain is only interested in three things: *Fighting, fleeing,* or *freezing*. In 'fight' mode, the *downstairs brain* wants to protect you from harm by fighting against the threat. When it is triggered, your heart may race, your palms may get sweaty, and you may have a sharp increase in irritability and anger. In 'flee' mode, you may experience a similar adrenaline rush, but in this instance your brain is preparing your body to run away from the danger. In 'freeze' mode, we tend to retreat inside ourselves. This is the deer-in-the-headlights feeling of *"If I'm very quiet and still, the bad thing won't see me."* 

Whether you're in fight, flee, or freeze mode, your downstairs brain is preparing you to deal with a real or perceived threat in the only way it knows how. When your downstairs brain is engaged, the upstairs part of your brain tends to get overwhelmed. The *upstairs brain*, which consists of the *neocortex* of the brain, is the part responsible for thinking things through, figuring things out, and solving problems. When the downstairs brain takes over, the upstairs brain is out to lunch. That's why when you're emotionally overwhelmed it is nearly impossible to figure out a way to deal with it. Upstairs brain is all about finding solutions to problems, but downstairs brain is all about fighting, fleeing, or freezing. When your upstairs brain is overwhelmed, thinking things over isn't going to work. That's because at that point your downstairs brain is in charge. For those times when your downstairs brain is running the show, mindfulness is a way of disengaging from the thinking cycle for a while so that you can re-center yourself and reconnect with yourself and the world around you.

#### 0.3 Doing Mode vs. Being Mode

Another aspect of mindfulness is stepping outside of *doing mode* and entering into *being mode*.

When we're caught up in thought and feeling cycles that lead to depression and anxiety, we usually feel that we should be *doing* something to fix it. The problem with this is that sometimes there is nothing you *can* do to fix a problem. Mindfulness is a way to escape this cycle of trying to fix things by simply focusing on our moment-to-moment experience. When we are doing this, we are in *being mode*. In being mode, we are not trying to fix anything. We are not trying to go anywhere. We are not trying to do anything. We are not trying to do anything.

In being mode we are free to enjoy our experiences from moment to moment by focusing on what our senses are telling us rather than focusing on trying to find a way out of a problem. When downstairs brain is engaged, and upstairs brain is temporarily disconnected, moving into being mode allows us a little breathing room.

#### 0.4 Thinking Mode vs. Sensing Mode

The way to move from doing mode to being mode is to shift our mental energy from *thinking mode* to *sensing mode*. Our brains only have a finite of energy to spend on any given task at any given time. If we have a stressful or depressing thought cycle going on, we can shift energy from what our thoughts are telling us by engaging our internal observer to start focusing on what our senses are telling us. As you read this paragraph, can you feel your breath going in and out of your lungs? Were you even aware

you were breathing before you read the previous sentence? When caught up in thinking cycles, we're focusing on the boomerang. But by shifting our attention to our direct experiences and focusing on what our senses are telling us, we're able to move into sensing mode.

When in sensing mode we are no longer giving energy to ruminating cycles that are leading us to states that we do not want to experience. We are able to move to sensing mode by focusing first on our breathing, then on our direct experiences of the current situation. We do this by using all of our senses, in the moment, to explore the environment around us. What do we hear? What do we see? What do we smell? What do we taste? What do we feel? By asking ourselves these questions, we are able to move into sensing mode.

## A Tale of Two Wolves


An old Grandfather said to his grandson, who came to him with anger at a friend who had done him an injustice, "Let me tell you a story. I too, at times, have felt a great hate for those who have taken so much, with no sorrow for what they do. But hate wears you down, and does not hurt your enemy. It is like drinking poison and wishing your enemy would die. I have struggled with these feelings myself many times." He continued, "It is as if there are two wolves inside me. One is good and does no harm. He lives in harmony with all around him, and does not take offense when no offense was intended. He will only fight when it is right to do so, and in the right way. But the other wolf is full of anger. The littlest thing will set him into a fit of temper. He fights everyone, all the time, for no reason. He cannot think because his anger and hate are so great. It is helpless anger, for his anger will change nothing."

"Sometimes, it is hard to live with these two wolves inside me, for both of them try to dominate my spirit."

The boy looked intently into his Grandfather's eyes and asked, "Which one wins, Grandfather?"

The Grandfather smiled and quietly said, "The one I feed."

A Tale of Two Wolves, based on a Cherokee legend as re-told in The Mindful Mood Management Workbook by Charlton Hall



The more energy we spend on sensing, the less energy we have to spend on thinking. Based on the tale of two wolves above, we could see the two wolves as "thinking wolf" and "sensing wolf." The more energy you give to sensing wolf, the less energy you give to thinking wolf. The less energy thinking wolf receives, the weaker thinking wolf becomes. Conversely, the more energy sensing wolf receives, the stronger sensing wolf becomes. By shifting from thinking to sensing, you're not trying to 'kill' the thinking wolf. You're not engaging in doing by trying to make the thinking wolf go away. You're simply depriving it of energy so that it may eventually go away on its own. Even if it doesn't go away on its own, you're not focusing your attention on it. Since your attention isn't on it, thinking wolf can't grab you by the throat, refusing to let go.

It could be said that focusing on what your senses are telling you is a type of thinking as well, and that is partially true; however, the difference is that focusing on what your senses are telling you is a type of thinking devoid of emotional content. If you're in a thinking cycle that is causing you anxiety or depression, then anxiety and depression are emotions. But unless you hate trees for some reason, simply sitting quietly in a forest and observing a tree as if you are an artist about to draw that tree, is an exercise devoid of emotional content. By focusing on the emotionally neutral stimuli found in nature, we give ourselves the opportunity to feed the sensing wolf.

The exercises in this workbook all involve a type of doing, but it is a type of doing that is emotionally neutral. The exercises here, unless otherwise specified, are a type of doing that trains your brain to focus on your experiences in the here and now, devoid of troublesome emotional content.

#### 0.5 Basics of Mindfulness

Going back to the anxious thoughts you recalled when you read Section 0.1, ask yourself this: Was the anxiety a product of the circumstances in which you found yourself, or was it a result of what you believed about those circumstances? If the anxiety was a result of the circumstances themselves, then nothing can be done to change the situation, because we can't control what goes on outside of ourselves. But if it's the result of what we *believe* about those circumstances, we can consciously choose different beliefs that don't lead to anxiety and depression. The essence of mindfulness is accepting that while we cannot change what goes on outside of ourselves, we can change our beliefs about it so that we become proactive rather than reactive.

Mindfulness accomplishes this goal through several basic skills. The skills of mindfulness used in Mindfulness-Based Ecotherapy include: *Observing, Describing, Fully Participating, Focusing on One Thing at a Time, Being Non-Judgmental,* and the *Power of Intention.* 

#### 0.6 What is Ecotherapy?

For most of its existence *homo sapiens* has lived in harmony with nature as hunter/gatherers. Such a lifestyle requires a vast knowledge of the seasons, and of the patterns and habits of wildlife, and of plants and herbs and their healing powers. Industrialization and urbanization are fairly recent phenomena on an evolutionary scale. We still carry the genetic memory of our ancestors who lived in untamed nature. Our brains are wired for the outdoors and nature. A growing body of research demonstrates that not only do we feel better when we make time for nature, it is actually a requirement for good physical and mental health!

The field of *ecopsychology* studies how humans interact with nature. Ecopsychology is a philosophy combining elements of psychology and ecology. It is the philosophy that mental health is contingent upon the health of the environment. Humankind and the environment are part of an interrelated system. We are not separate from nature. We are a part of nature.

At its core, ecopsychology suggests that there is a synergistic relation between planetary and personal well-being; that the needs of the one are relevant to the needs of the other. In short, what we do to the environment, we do to ourselves. *Ecotherapy* is the practical application of this knowledge. In ecotherapy nature is the "therapist." In practicing the techniques of ecotherapy, we allow the healing power of nature to work its magic on us. Hölzel et al (2011) demonstrated that meditative states of mindfulness stimulate neural growth in the cerebral cortex in the areas of the brain responsible for emotional regulation, good judgment, insight, and impulse control. Nature experiences have been demonstrated in several studies to produce meditative states (fascination, relaxation, and mindfulness).

Experiences in and with nature, or *natural experiences*, are ways in which we consciously choose to allow nature to work its healing magic on us. Some types of natural experiences include:

#### **Facilitated Wilderness Experiences**

In these types of experiences, a trained facilitator takes you into the woods for an adventure. These events can be anything from a wilderness experience in ecotherapy led by a therapist or counselor, to a hunting trip led by a wilderness guide. Kuo & Taylor (2004) demonstrated that therapy and other activities conducted in outdoor settings reduced symptoms of Attention-Deficit Hyperactivity Disorder. Whittington (2006) found that wilderness skills training gave adolescent girls increased self-esteem and self-confidence and helped to shatter gender stereotypes.

#### **Animal Assisted Therapy**

Animal therapy in the form of contact with pets and/or wild or domesticated animals enhances self-actualization and can lessen symptoms of depression. Antonioli & Reveley (2005) found that simply swimming with dolphins can greatly reduce symptoms of depression. Other studies have shown that owning pets, or even just watching fish in an aquarium, can greatly reduce stress. Equine Therapy uses horses to facilitate mental and physical wellbeing. There are many other ways that animals can help us lead happier lives, as any pet owner can tell you!

#### **Therapeutic Gardens**

Sempik & Spurgeon (2006) demonstrated that therapeutic gardening reduces stress and lessens symptoms of depression. Blair (2009) discovered that gardening can be used as a means of helping school children to enhance self-sufficiency, social identity, meaning, and self-integration. There's just something very healing about planting something and nurturing it as you watch it grow.

#### Vacations

Sponselee, et al (2004) discovered that outdoor activities reduce stress and restore energy. If you've ever had to miss a vacation, you're probably painfully aware of the regenerative power of taking a week or so off to spend time in nature. Roggenbuck & Driver (2000) found that you don't

need a facilitator or guide to enjoy health and well-being benefits from the use of wilderness areas. There's a reason we're attracted to beaches and national parks!

#### **Architecture Incorporating Natural Spaces**

Nature can be incorporated into the home environment through the use of plants, an aquarium, or even recorded nature sounds. Alvarsson et al (2010) studied the positive mental health effects of listening to nature sounds.

#### **Outdoor Classrooms**

Purcell, et all in 2007 revealed that outdoor classrooms enhanced many critical factors of the educational experience, including: Enhanced retention, better focus, more attention to detail, less hyperactivity, more relaxation, increased confidence and self-esteem, and better cognitive functioning

#### 0.7 Characteristics of Natural (Nature) Experiences

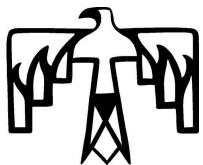
In a 2005 study on the effects of nature, van den Berg and ter Heijne introduced the concepts of *focused attention* and *fascination*. Focused attention is a concentrated cognitive effort to avoid distractions in the environment, while fascination is a natural interest in the environment, requiring no effort of concentration. The study found that wilderness or nature experiences produce fascination. Fascination has been demonstrated to reduce stress, improve concentration, and promote overall wellbeing.

A natural environment (including flora, fauna, natural scents, music or natural sounds, etc.) promotes fascination and requires less reliance on focused attention. With less demands being made on focused attention, more cognitive resources are available for the heightened awareness necessary to achieve a peak experience or a meditative state.

Studies in the past have concluded that experiences in natural spaces lead to increased selfesteem, an increased internal locus of control (meaning that people feel in control of their circumstances instead of being controlled by their circumstances), deep reflective experiences, visionquesting (determining a life path), enhanced abstinence effects for people with addictions, feelings of connectedness to nature; feelings of oneness, lowered heart rate and blood pressure, enhanced stress management capabilities, better immune system functioning, lessened recovery time from illness or surgery, and better quality-of-life ratings from people who live in suburbs designed to incorporate green spaces.

#### 0.8 Mindfulness-Based Ecotherapy: An Integration of Mindfulness and Ecopsychology

"You have noticed that everything as Indian does is in a circle, and that is because the Power of the World always works in circles, and everything tries to be round. The sky is round, and I have heard that the earth is round like a ball, and so are all the stars. The wind, in its greatest power, whirls. Birds make their nest in circles, for theirs is the same religion as ours. Even the seasons form a great circle in their changing, and always come back again to where they were. The life of a man is a circle from childhood to childhood, and so it is in everything where power moves." –Black Elk, Oglala Shaman (1853-1950) For hundreds of centuries prior to the Industrial Revolution, people lived together in small tribes, whether in nomadic bands or geographically fixed in location in villages or towns. Evolution wired our brains for nature. But with the advent of agriculture, we settled down more and more, and built cities. With cities came modernization. First we built mechanical machines, then, with the discovery of electricity, we began to build electric machines. Thomas Edison's invention of electric light forever robbed the night of its power to evoke mystery and terror by creating a perpetual electric twilight in our towns and cities, making



more hours available to labor in the factories. The more domesticated we became, the more the wilderness retreated beyond the city limits. We ceased to mark time by the cycles of the seasons and began to keep time by the factory whistle.

Our minds retreated from nature, but our bodies did not. Evolution programmed us to need nature, and our bodies and minds still respond to it.

Our modern, mechanized lifestyle has brought about many changes for the better. We live longer and more productive lives, but our hearts still long for the cry of nature.

Ecopsychology studies the relationship between mental health and the environment. This field of research views the mental health of humankind as a part of the geo-ecosystem that is the living planet we call Earth. If all life on Earth is interrelated, and human beings certainly are a type of life on Earth, then what happens to the rest of the planet affects us all. Ecopsychology recognizes that not only does the environment impact our physical health, but it also has a direct influence on our mental health. While artificial, stressful, polluted environments have the power to harm, nature has the power to heal, both physically and mentally.

From the perspective of ecopsychology, everything is connected to everything else. According to this paradigm, people don't exist in a vacuum. They are part of the larger system of their neighborhood, and of the even larger system of their particular societies, and ultimately the system of all life on Earth, circles-within-circles. Each of these systems communicates to us in different ways, and we interact with each of these systems. The individual is not only a part of a system of interacting human beings, but also as a part of an ecosystem. We interact with the environment, and the environment interacts with us. For those who know how to listen, the wind in the trees can sing. The view of a mountain range or a moonlit ocean can tell a story. The smell of the first flowers of spring can speak just as clearly as a loved one's voice can. The touch of a ray of sun can be as powerful as a lover's caress.

On the other hand, a crowded, polluted city street can communicate as well. The messages we get from our environment have an impact on us, whether or not we are consciously aware of that impact. This environmental impact changes our sense of self, and our sense of wellbeing. If we could make a paradigm shift to a lifestyle that makes room for nature, what would that do to our sense of wellbeing?

Mindfulness-Based Ecotherapy (MBE) is one of the paths to help to make this paradigm shift. MBE is a 12-week nature program. Each session meets outdoors for about 90 minutes and is guided by a trained MBE facilitator. This handbook was designed to accompany the 12-week program, but if the program isn't offered in your region you may also use this book to complete the exercises on your own.

A facilitator manual is also available for mental health professionals interested in training in the program. For details, visit www.mbft.org.

Mindfulness-Based Ecotherapy is a set of 12 skills and a 12-week program. Each session of the program focuses on one of the skills of MBE. The outline in the next section below is an introduction to MBE and an overview of the content and topics of each of the 12 sessions. The rest of the book is divided into chapters. Each chapter focuses on one of the skills of Mindfulness-Based Ecotherapy. If you are completing this workbook as part of a workshop, your homework is to read the material for each session prior to participating. The activities in each session will be done during the workshop, so don't try to complete them ahead of time. Just read over the materials so you'll have a good idea of what to expect in each session.

If you are completing the workbook on your own, feel free to do the activities at any time, at your own pace. Many of the activities require or suggest outdoor locales. You may use your own best judgment as to whether or not the weather is appropriate in your location for any suggested activities. If you've had to postpone an activity due to bad weather, make an effort to try it again when the weather is better. In doing so you'll get the full benefit of each exercise.

#### 0.9 Outline/Overview of the Mindfulness-Based Ecotherapy (MBE) Program

Mindfulness-Based Ecotherapy consists of 12 skill sets. The Mindfulness-Based Ecotherapy program is a 12-week program, with one session per week. At each session, one of the 12 skills of Mindfulness-Based Ecotherapy is discussed and practiced. The skills of Mindfulness-Based Ecotherapy (MBE) include:

#### **Session 1: Mindful Awareness**

Mindful Awareness is a way of tuning in to what is happening right now, at this moment. It is a shift from *doing mode* into *being mode*. Mindful Awareness involves the skills of Observing, Describing, Fully Participating, Being Non-Judgmental, Focusing on One Thing at a Time, and the Power of Intention. Mindfulness-Based Ecotherapy (MBE) teaches you these skills.

#### **Session 2: Radical Acceptance**

Mindful Awareness teaches us the art of acceptance. Emotional reactions to our circumstances are natural, but that doesn't mean that we have to respond to these emotions. The mindfulness skill of acceptance teaches us that we can experience these emotions without engaging in cycles of behavior that lead us to negative consequences. Acceptance teaches us that we are not our thoughts, and that we are not our emotions. At any time we can choose which thoughts and emotions we wish to respond to. If, at any time, we should engage in thoughts and behaviors that lead to negative consequences, this does not mean that we have become bad persons. This simply means that we are human beings, and as humans we are entitled to make mistakes. Each mistake is an opportunity for growth and learning. Forgiveness is a skill and an art. The place to start with learning the art of forgiveness is in learning first to forgive ourselves when we make mistakes. Mindfulness-Based Ecotherapy (MBE) teaches you the art of Radical Acceptance.

## Session 3: Wise Mind and Wise Body

When you are being logical, rational, and devoid of emotion, you are said to be in *Rational Mind*. When you are allowing your thoughts to be driven by your emotions, you are said to be in *Emotional Mind*. The idea of Mindfulness-Based Ecotherapy is to achieve *Wise Mind*. The Mindfulness concept of Wise Mind is the joining of Rational Mind and Emotional Mind in perfect balance and harmony. It is a moving beyond opposites to a mindful state of acceptance. Likewise, when we come to realize that there is no line between mind and body, and that they are one and the same, we are able to move beyond the duality that implies that mind and body are separate entities. From there we see that the body can change the mind, and the mind can change the body. Wise Mind is the first step to living in True Self. Mindfulness-Based Ecotherapy (MBE) gives you some of the tools you will need to help you develop your own Wise Mind and your own Wise Body.

## Session 4: Letting Go

The art of Mindful Acceptance can best be described as the *Art of Letting Go*. Once you have done everything in your power to solve a problem, you have done all you can, so at that point worry and stress is counterproductive. Note that letting go of the stress and anxiety doesn't necessarily mean letting go of the problem itself. For example, suppose you have a car payment coming up, and you don't have the money to pay it. This would naturally cause you anxiety. If, after brainstorming for solutions, you find that you still don't have the money to pay the car payment, then at that point you've done all you can do. So at that point, you let go of the anxiety associated with the problem. That doesn't mean that you let go of car payments altogether. You'll make the payment when you can. In this instance, "letting go" just means that you won't worry about not being able to make the payment. The energy you might have used worrying about the situation could be put to better use in trying to come up with solutions. Mindfulness-Based Ecotherapy (MBE) teaches us how to let go through the power of radical acceptance.

## Session 5: Living in the Now

*Living in the Now* means leaving *Doing Mode* and entering *Being Mode*. In Being Mode we learn that there is no past, there is no future. There is only this present moment. Living in the Now means allowing yourself to be in this moment...here and now. Mindfulness-Based Ecotherapy (MBE) teaches you the skills of Living in the Now.

## Session 6: Centering

Centering yourself is allowing yourself to get in touch with and being open to your True Self. It is allowing yourself to realize that you are perfect just as you are, even with your imperfections, because those feelings and desires are also a part of who you really are. If you accept your imperfections and integrate them into your way of thinking and feeling about yourself, you will obtain peace of mind, and you will be centered. Mindfulness-Based Ecotherapy (MBE) teaches you how to Center.

## Session 7: Connecting

Suppose you could take all the spiritual paths practiced worldwide, put them into a cauldron, and boil them down to their essence. What would remain? I believe that the common thread to all spiritual practices is a feeling of connection. In this sense, spirituality means connection to others, or

connection to the divine, or simply connection to nature and to ourselves. In short: spirituality is *connectedness*. If you think back on the spiritual experiences you've had in your lifetime, do recall feeling connected on some level? Many describe spiritual experiences as a sense of oneness. *Oneness* implies connection to something outside ourselves. In this sense, even an agnostic or an atheist could achieve spirituality through connection. Mindfulness-Based Ecotherapy (MBE) can be one of the paths you use to re-connect to spirit.

## Session 8: Nature as Metaphor

Each of us lives in our own personal fairy tale called "my life." We all have good things that happen to us, and we all have bad things that happen to us. We create our own personal myths by choosing which things to focus on in our own lives. The good news about the myth of our lives is that we are the authors. So if we don't like the way the story is going, we have the power to do a rewrite at any time. We can't always choose the circumstances of our lives, but we can always choose the story we create about those circumstances. If you go out into the woods and start observing things, you will notice something begin to happen. You will begin to create stories about the events you observe there in the forest. These stories that spring to mind in the woods can tell you a great deal about what is going on in your own unconscious mind, if you know how to pay attention to them. Mindfulness-Based Ecotherapy (MBE) teaches you how to pay attention to those stories.

## Session 9: Nature as Teacher

Our ancestors knew hundreds of medicinal uses of local plants and herbs. They knew the seasons, when to plant, when to harvest, how to forecast the weather by the behavior of plants and animals, and a host of other things based on their observations of nature. The lessons our ancestors learned haven't gone away. They're still there, waiting in the forest like an open book. All we have to do is to learn how to read it. Mindfulness-Based Ecotherapy (MBE) teaches us the language of nature so that we may read its "book."

## Session 10: Nature as Nurture

A large and growing body of research has demonstrated that nature has incredible healing and nurturing powers. People who go into the woods become calmer, more relaxed, less stressful, and healthier. Mindfulness-Based Ecotherapy (MBE) can be used to tap into the nurturing power of nature.

## Session 11: Nature as Healer

Research continues to demonstrate the healing power of nature. People in hospital rooms that have windows overlooking a garden recover faster than those who do not. People who swim with dolphins recover from depression more quickly than people who take antidepressants. Children with ADHD who play outdoors regularly display fewer symptoms than those who do not. These are just a few examples of the many beneficial effects of the healing power of nature. Mindfulness-Based Ecotherapy (MBE) helps you to connect to this healing power

## Session 12: Living in True Self

Do you remember a time when you knew exactly who you were, what you wanted to be, and where your life was going? When you do something that isn't healthy for you, or make a mistake, which part of you is it that recognizes the mistake? What part of you is it that holds the highest dreams and

aspirations for your life? Mindfulness-Based Ecotherapy (MBE) recognizes that part of you as your *True Self.* The ultimate goal of Mindfulness-Based Ecotherapy (MBE) is to realize your True Self, and to live in it. Doing so allows you the opportunity to re-connect in positive ways with nature, with others, and with yourself.

## **Session 1: Mindful Awareness**

Mindful Awareness is a way of tuning in to what is happening right now, at this moment. It is a shift from *Doing Mode* into *Being Mode*. Mindful Awareness involves the skills of Observing, Describing, Fully Participating, Being Non-Judgmental, and Focusing on One Thing at a Time.



#### 1.0 What is Mindfulness?

Mindfulness simply means paying attention to the present moment. Think about the last time you were stressed out. Did the stress have anything to do with something that happened in the past? Did it have anything to do with something that may or may not happen in the future? How much of the stress had to do with what is going on right now, in this present moment, as you are reading this sentence?

The modern world has conditioned us to live in our heads. We so often get caught up in our thinking cycles that we forget how to pay attention to what's going on right now in the world around us. This thinking process kicks into overdrive when we're caught in depressing or anxious thought cycles. One negative thought leads to another, and another, until soon we're caught in a snowball of negativity.

We're so conditioned to these thought cycles that sometimes we aren't even aware that they're happening until we suddenly find ourselves stressing out. It's as if our thoughts are a film running at double speed.

What if we could somehow slow that film projector so that we could look at each thought frame by frame? By engaging our ability to *observe* and *describe* our own thoughts to ourselves, we are able to do just that. Mindfulness is a way to engage the internal observer that lives inside of each of us so that we can pay attention to life moment by moment.

Each of us has an *upstairs brain* and a *downstairs brain*. The upstairs part of the brain is the part that does the thinking, and the downstairs part of the brain is the part that does the feeling. When stressful or depressing thoughts and feelings become too much to bear, our downstairs brains engage. This downstairs brain is only concerned with three things: fighting, fleeing, or freezing. When downstairs brain is in charge, our natural tendency is to want to do something to fix the situation. The problem there is that the upstairs brain is the part that comes up with solutions to problems. So when downstairs brain is engaged, the only solutions we can see are those involving fighting, fleeing, or freezing. In short, when we're stressed or depressed, the part of the brain that does the *doing* is temporarily out of order.

#### 1.1 Doing Mode vs. Being Mode

One way mindfulness can help in this situation is by moving from *doing mode* to *being mode*. In doing mode we're trying to come up with solutions, or trying to stop the anxiety or depression, or trying to escape from the repercussions of the problem. In being mode, we're just allowing ourselves some

space to be in the moment, without trying to push the problem away or solve it (remember, *trying* is *doing*).

The first step to leaving doing mode is to become aware of the ways in which we engage in it. To explore this idea, go to the exercise on the next page.

## Ways I Engage in Doing Mode

Name: \_\_\_\_\_ Date: \_\_\_\_\_

Think about the ways in which you slip into Doing Mode throughout your day. Doing Mode involves solving problems, figuring things out, and participating in day-to-day activities. List a few of the ways you engage in Doing Mode below:

1.	
2.	
3.	
4.	
5.	
6.	
7.	
8.	
9.	
10.	
11.	
12.	
13.	
14.	
15.	
16.	
17.	
18.	
10. 19.	
20.	



#### 1.2 Engaging in Being Mode

When we move our attention from the thinking cycle to the sensing cycle, we often find that it is not necessary to do anything right now. When we leave *doing*, we enter *being*.

Think of it this way: Imagine that I held a belief that I should never have a cloudy day. This belief says that every time I go outside the sun should be shining. If I held such a belief, I'd be setting myself up for disappointment, because cloudy days are a natural part of the weather. If I expected that the sun would always be shining, I would have an unrealistic expectation of the way the weather works.

We sometimes create unrealistic expectations for ourselves by assuming that stressful or depressing thoughts and feelings are somehow not 'natural.' In fact, just the opposite is true. It is perfectly natural to have stressful or depressing thoughts and feelings from time to time.

Try this sometime: Ask everyone you know if they've never in their entire lives had a depressing or stressful thought. I'm willing to bet that you won't be able to find anyone who would say that they've never been depressed or anxious. That's because, like cloudy days, stressful and depressing feelings are a natural part of being alive.

If we can accept that we don't have to do anything to fix cloudy days, we can accept that we don't have to do anything to fix negative thoughts and feelings as well. In fact, sometimes our attempts to fix such thought cycles could be the very thing that makes them worse. Here's an example of how this process works:

Suppose I am prone to panic attacks. One day I find myself feeling anxious. I can tell by the way my thoughts are racing and by the way my body feels that my anxiety is rising. I know from previous experience that rising anxiety has led to panic attacks in the past. As I realize this, my anxiety increases even more because I'm afraid that I'm about to have yet another panic attack. So I try to do something to stop it by trying to force myself to calm down. But *"trying to calm down"* is doing mode. The harder I try to calm down, the more I stress out about the fact that I can't calm down. The more I stress out about the fact that I can't calm down. The more I stress out about the fact that I can't seem to calm down, the more my anxiety rises, because I'm trying to do something to fix it, and what I'm doing isn't working. The more I fail at fixing it, the more I stress out and try even harder to fix it. This cycle builds and builds until I have another full-blown panic attack.

What if, when I felt my anxiety rising, I was able to say, "Oh, that's another panic attack about to happen. I've had them before. Yes, they're unpleasant, but I've managed to survive them. No need to try to stop it."

In this case, I'm not trying to do anything. I'm not trying to stop the attack. I've consciously chosen to sit with it and be in the moment with the experience, paying attention to and describing the sensations to myself. Because I'm not engaging in doing mode by trying to fix something, I'm not adding to the

anxiety. I'm just allowing things to happen in their own time, while I observe with my senses. From this perspective, even if I do have another panic attack, I'm being still with it and observing it rather than interacting with it. I know from previous experience that it won't kill me, however unpleasant the experience might be. I'm engaging my internal observer to be with the experience.


This ability to pay attention to the present moment is the essence of being mode. To gain some insight into how to explore Being Mode, go on to the next page and complete the exercise on *Ways to Engage in Being Mode.* 

## Ways to Engage in Being Mode

Name: Date:

One of the most basic ways to engage in Being Mode is to simply start paying attention to the sensations you experience in the world around you. One thing you can always focus on is your breath. This is because your breath is always with you. Try this now by taking a few deep breaths and noticing the sensations. What did you feel in your body? Did you notice any smells in the air? Were you able to taste anything on the air as you exhaled? What does your breathing sound like? Leaving Doing Mode and entering Being Mode can be as simple as paying attention to what your senses are telling you. Think about some ways you can engage all of your senses and write them in the appropriate sections below. For example, for "smell," you might write, "Light a scented candle."

#### SMELL



#### **1.3 Skills of Mindfulness**

For purposes of Mindfulness-Based Ecotherapy, the primary goal of mindfulness is to leave doing mode and enter into being mode. This may be accomplished through the following six skills:

- 1. Observing
- 2. Describing
- 3. Fully participating
- 4. Focusing on one thing at a time
- 5. Being non-judgmental
- 6. The power of intention

The next sections will describe each of these skills in turn. As you read the sections below, think about how each of the skills of mindfulness would help you to focus on your moment-to-moment experience of the world, and to leave doing mode and enter into being mode.

## 1.4 Observing

The next time you're out in the woods, find a tree and look at it closely. It may be a tree that you've walked past several times before. This time, look at it in a different way. Imagine you're an artist who is about to draw or paint this tree. Do you see it differently when you think about it in these terms? Do you notice how many different shades of color there are in its bark and leaves? Do you see how the light and shadow fall on it? How many leaves are there? How many branches? Is your experience of the tree completely new when you look at it in this way? The mindful skill of *observing* allows us to be present with the



tree, or with our environment, or with others, by focusing on our moment-to-moment experience. It is a way of leaving thinking mode and entering into sensing mode. When we leave thinking mode, we become open to what our senses are telling us in the here and now.

This technique may also be used to observe our own inner cycles of thinking and feeling. If we are experiencing strong emotional states like anxiety, sadness, or depression, we may use the skill of observing, along with the skill of describing, to simply note the experience in the moment without having to react to it.

This observation of our own inner states is an eventual goal of Mindfulness-Based Ecotherapy, but for now we're just going to practice observing and describing things with neutral emotional content, like trees, plants, and other objects readily found in nature.

## 1.5 Describing

Describing works hand-in-hand with observing. It is a way of noting what our senses are telling us. In the example of the tree above, *describing* would be used to note the characteristics of each detail of the tree. Perhaps the leaves are various shades of brown. In the fall, they may be a rainbow of autumn colors. In the spring, blossoms might present a different palette. The texture of the bark might be rough or smooth, with fine variegations or with large reticulations. There will be a specific aroma associated with each individual tree.

There may also be sounds that a particular tree makes as the wind blows through the leaves. If you were a sightless person, would you be able to distinguish one tree from another simply by the sound the wind makes in the leaves? Would you be able to identify a tree by its aroma?

These are the describing skills of mindfulness. By describing our moment to moment experiences to ourselves in context, we are able to live richer and more meaningful lives. We are also able to consciously choose to shift attention away from troubling thought and feeling patterns and onto the world of our immediate experience.

When it comes to regulating our emotional states, we may also use our describing skills to experience strong emotions in the present. By describing these states to ourselves, we are able to step outside of the maelstrom of feelings that they generate. We are able to focus on the bigger picture without becoming overwhelmed.

This is an eventual goal of the tool of describing, but for now we're just going to gain practice with the technique by examining things with neutral emotional content.

Go to the next page and complete the Observing and Describing Nature exercise.

## **Observing and Describing Nature**

Name:

Date: \_\_\_\_\_

Weather permitting, find an outdoor space where you may practice this exercise relatively undisturbed. It can be a park, a woodland area, or your own back yard. If the weather is too bad outside, you may practice this activity indoors with a houseplant.

Before you begin, rate your current stress level using the scale below. Make a slash mark in the appropriate place on the line below:

## CURRENT STRESS LEVEL

NOT STRESSED AT ALL --1-2-3-4-5-6-7-8-9-10-EXTREMELY STRESSED OUT

## ACTIVITY

- If you can do this activity outdoors, select a tree, bush, or other flora in the environment to
  observe and describe. This should be located in a place where you may sit comfortably next to it
  while you perform the exercise. If you are doing this indoors with a houseplant, place the plant in
  front of you while you sit comfortably in a chair or on the floor. If you are wearing any tight
  clothing you may wish to loosen it.
- 2. Once you are comfortably seated near the plant, begin by taking a few deep breaths. Bring your thoughts to the activity at hand, letting other thoughts gently float away, like a fallen leaf drifting downstream.
- 3. When you are feeling grounded and centered, begin the activity by observing and describing the plant you have chosen. Imagine yourself as an artist about to paint a picture of this plant. How many leaves do you see? How many branches? In how many directions do the branches twist and turn? How many different colors do you see? How do the light and the shadow fall on your plant?
- 4. Observe and describe the plant to yourself in this manner for at least 20 minutes. If you have a watch or a cell phone with a timer you may wish to set it to let you know when your time is done. If you prefer, you can just do the exercise until you think 20 minutes have passed. The observing and describing are more important than the amount of time you spend doing it. The answer to the question, "How long should I do this?" is, "As long as necessary."
- 5. When you have finished the exercise, rate yourself again on anxiety and stress using the scale below.

## CURRENT STRESS LEVEL

NOT STRESSED AT ALL --1-2-3-4-5-6-7-8-9-10-EXTREMELY STRESSED OUT

## 1.6 Reflections on Observing and Describing

Did you note any differences in your stress level before and after the exercise? If so, what happened is that you moved your mental energy from the thinking part of your brain to the sensing part of your brain. Your brain only has a finite amount of energy it can devote to a given task. By re-directing your brain's energy to the activity of observing and describing your chosen plant, you took energy out of any stressful thought cycles. So if you observed any decrease in stress after the exercise, you starved the anxiety wolf and fed the sensory wolf. This means that you moved energy out of the anxiety cycle and put energy into the sensory cycle, adding to your experience of the present moment.

## **1.7 Fully Participating**

Many of us live inside our own heads from time to time. We get caught up in thinking about the dayto-day tasks of living. We all have to-do lists that we constantly go over during the day. Sometimes these lists become so long that we begin to feel overwhelmed. When this happens, the art of *fully participating* allows us to slow down and enjoy the experience of each moment. Fully participating is another way to shift from Doing Mode into Being Mode.

## **Optional Activity: The Last Kiss**

(For each session there will be optional exercises that you may do on your own, or under the guidance of a facilitator if you are taking this course as part of a workshop. They will be included in these insert boxes in the materials for each session)

I love chocolate. There have been times when I've been absent-mindedly eating chocolate kisses while working on the computer. On occasion I've reached into the bag only to find it empty. At those times I've thought to myself, "I wish I'd realized that the last one I ate was the last kiss in the bag! If I had known, I would have paid more attention to it!"

There was nothing different about the last kiss in the bag. It was just like all the other kisses in the bag. What was different was the fact that I should have been focusing my attention on it.

What if we were able to focus our attention on every kiss? What if we could make every kiss as important as the last one? Try this exercise with a piece of chocolate. If you cannot eat chocolate, you may wish to use a raisin or other small food item.

- 1. Hold the chocolate in your hand. Observe it and describe it to yourself. Picture yourself as an artist about to draw this piece of chocolate. How many colors do you see? What is its shape? How do the light and the shadow fall on it?
- 2. Now unwrap the chocolate and hold the wrapper up to your ear. Close your eyes and rub the wrapper between your fingers. What does it sound like? If you were a blind person, would you be able to identify the wrapper simply by the sound it makes?
- 3. Now place the chocolate on your tongue, but don't bite it. Allow it to slowly dissolve. Where on your tongue can you first taste it? The four basic taste buds are sweet, sour, salt and bitter. Can you taste each of these sensations?
- 4. Pay close attention to your sense of smell. Can you notice any aroma as you eat the chocolate?
- 5. Now savor the chocolate as if it is the last piece of chocolate on earth. There is nothing to do right now but to enjoy this piece of chocolate.

Did the exercise above change your experience of chocolate in any way? If so, you've learned the art of *fully participating*.

Think about the last time you talked to a loved one. Were you fully participating in the conversation, or were you busily texting someone on your cell phone while conversing? Were you one-on-one with the other person, or were you watching television while chatting? Were you really there for them, or were you also plugging away on your laptop computer while attempting to hold a conversation?

How about the last time you went for a drive in the country? Were you focusing on absorbing the scenery, or was your mind on something else? Did you take the time to enjoy the experience, or were you so busy thinking things over that you forgot to stop and smell the roses?

Fully participating means putting all of your attention into what's going on right now, at this moment. By participating in life moment to moment we are able to live life more fully. To experiment with *Fully Participating*, try the optional *Last Kiss* exercise on the previous page.

#### 1.8 Focusing on One Thing at a Time

The mindful skill of *focusing on one thing at a time* works together with fully participating. Focusing on one thing at a time means not getting caught up in endless to-do lists until we overwhelm ourselves. The journey of a thousand miles begins with one step. If we focus on the thousand miles, we'll be too overwhelmed to take the first step; but if we focus only on the first step, then the next, then the next, eventually the journey will be over and we will have reached our destination.



Focusing on one thing at a time is the realization that the way to complete a thousand-mile journey is to avoid the temptation to focus on the thousand miles. If we focus on the thousand miles to come rather

than on the first step, we may become so overwhelmed that we never want to take that first step. By focusing only on one step, or on one thing, at a time, mindfulness allows us to let go of the anxiety that comes with having a full agenda.

A way to practice focusing on one thing at a time in our daily lives is to ask ourselves, "What is the smallest step I can take today that will make a difference?" while remembering that sometimes the answer to that question might be, "No steps at all." Mindful awareness allows us the wisdom to know that sometimes it's okay if the only things we do today are to breathe and to enjoy life in the moment.

One way to accomplish this goal is to ask ourselves, "What is the worst thing that could happen in this situation?"

This doesn't mean that we're being dismissive of the situation. Instead, it means that we are consciously evaluating things to see what might happen if we lose sight of our goals. If we can identify what the worst thing is in a given situation, and we can prepare ourselves for it, then anything else that may happen is already accounted for.

For example, if I'm stressed out about a huge project at work, I am probably worried that I might not get the project completed by the deadline. If I don't make the deadline, the worst thing that can happen in that situation is that I may get fired if I don't complete the project on time. I could prepare myself for the worst thing by asking myself, "*Is it really likely that they'd fire me for not completing this project on* 

# time? Can my company really afford to lose an employee who stresses out this much about missing a deadline?"

If I judge the answer to this question to be "yes," then I might want to ask myself if I really want to work for a company that places so little value on employees who try their best. And of course, if the answer is "no," then I may be needlessly stressing myself out over an outcome even I don't think is likely to occur. In such a case, the ability to focus on one thing at a time might actually be the thing that allows me to set aside my anxiety and concentrate on the job at hand so that I can complete it one step at a time, and to make the deadline.

#### **1.9 Being Non-Judgmental**

Think about how many times in the past stressful and depressing thoughts may have arisen because you misjudged a person, place or situation. Such misjudging usually happens by making assumptions about the person's intentions or about the situation. The mindful skill of being non-judgmental is the skill of letting go of our preconceptions and assumptions about others. It means letting go of judgments about the way the world works, especially if those judgments lead to negative consequences. It also means letting go of our own negative self-judgments.

Consider this example of how judgments can alter our reality:

Suppose I have a bad experience that leads me to make the judgment that "everyone is out to get me." That judgment is going to set my perception filter to look for evidence that confirms this assumption, while rejecting evidence that denies this assumption. This means that I'm going to see only the things that I want to see. In this particular case, the things I've set my perception filter to see are the things that affirm my judgment that "everybody is out to get me."

Notice that once I've set my perception filter in this way, *everyone* starts looking like they're out to get me. Suppose I meet someone who is being nice to me. This person is treating me well, because this person is not out to get me. But since my perception filter is set based on the assumption, *"everyone is out to get me,"* I'm going to perceive this person's niceness as an attempt to butter me up so that they may take advantage of me later. My perception filter sees a person who is being nice because they want something from me.

Now further suppose that I go around treating everyone as if they're out to get me, based on this judgment and this assumption. What's going to happen? Isn't it true that all the nice people in my life will eventually get tired of being treated like they're up to something? When they finally get tired of being treated in this way, they're going to stop trying to interact with me. That means that the people who really aren't out to get me will eventually go away, and soon the only people who will interact with me are the people who really *are* out to get me. So by making a judgment, I've created a reality in which everyone I meet *is* out to get me.

Being non-judgmental teaches us not to have false senses of expectation about ourselves and others. Being non-judgmental means not making assumptions that can cause our perception filters to create realities we may not want to experience. When we have learned the art of being non-judgmental, we have learned to be with others and with ourselves in the moment, free of judgments, assumptions and false perceptions about ourselves, others, nature, and the world around us.

#### 1.10 The Power of Intention

We can talk about problems all day, but until we start talking about solutions, nothing will ever get solved. The way to solve a problem is to take positive, intentional steps towards finding a solution.

All of the skills of mindfulness come together in the power of intention. A mindful life is a life lived deliberately. Such a consciously lived life is not driven about on the winds of whim and fortune. It is a purposeful life. The power of intention helps us to solve problems in a purposeful manner. It is possible to live a life of purpose through tapping into this power. The way to use the power of intention is to begin by asking two questions:

- 1. What am I trying to accomplish here?
- 2. Are my thoughts, feelings, and behaviors going to help me to achieve this goal?

To practice the power of intention, go on to the next page and try the Power of Intention activity.

## The Power of Intention

Page 1 of 2

Name: \_\_\_\_\_

\_\_\_\_\_ Date: \_\_\_\_\_

"We don't attract what we want. We attract what we are." -- Dr. Wayne Dyer

The Hua Hu Ching, by Lao Tzu, says, "Those who want to know the truth of the universe should practice the four cardinal virtues. The first is reverence for all of life. This manifests as unconditional love and respect for oneself and all other beings. The second is natural sincerity. This manifests as honesty, simplicity and faithfulness. The third is gentleness, which manifests as kindness, consideration for others and sensitivity to spiritual truth. The fourth is supportiveness. This manifests as service to others without expectation of reward."

What do you want to accomplish in your life? It has been said that if you don't know where you're going, any road will get you there. Living a life of intention means knowing where you want to go with your life and what you would like to do with your life. Imagine you are lying on your deathbed, looking back on your life. What are the things you'd like to be remembered for? What are the things that you'd regret not accomplishing? If your life were to be summed up in a few paragraphs in a "Who's Who" at some future date, what would your entry say? What would your loved ones say about you and remember about you after you're gone? Think about these questions. Take all the time you need before answering.

## My intention (purpose) for this life is:


## **The Power of Intention**

Name:

\_\_\_\_\_ Date: \_\_\_\_\_

In order to live a purposeful life, or a life of intention, we must live our values. The final skill of Mindfulness-Based Ecotherapy (MBE) is living in True Self. The way to live in True Self is to know who and what we are, and to use that knowledge to set our intentions and purpose. The first step lies in creating a roadmap. Looking back on your answers to the question on the previous page, think about which values and traits you have that might help you to accomplish your goals. Write these traits in the spaces provided below.

I demonstrate my reverence for all of life by manifesting unconditional love and respect for myself and all other beings in the following ways:

I demonstrate my natural sincerity by manifesting honesty, simplicity and faithfulness in the following ways:

I demonstrate my gentleness by manifesting kindness, consideration for others and sensitivity to spiritual truth in the following ways:

I demonstrate supportiveness by manifesting service to others without expectation of reward in the following ways:

## 1.11 Achieving Mindful Awareness

By using the six mindfulness skills outlined in Session 1, we are able to move towards achieving mindful awareness. The skills of observing, describing, fully participating, focusing on one thing at a time, being non-judgmental, and the power of intention allow us to experience life more fully in the present moment by consciously choosing to focus on our immediate experiences.

It has been said that there are three ways to deal with a problem. The first is to solve it. If it is a problem that cannot be solved, then the second way to deal with it is to change the way we think about it so that it is no longer a problem. If we can't change the way we think about it, then we may just have to accept that this is the way things are.

The more experience we gain in achieving mindful awareness, the more we are able to move towards a state of radical acceptance. Such acceptance allows us to deal with life as it really is, in the present moment.

The most basic feature of mindfulness involves simply paying attention to the present moment. One way to do this is to focus only on your breathing, without thinking about anything. If a thought comes to mind, simply note it and let it go, without judging yourself or the thought. It's perfectly natural that thoughts will try to surface, because we are taught to be thinking creatures. However, as you practice with mindful awareness, it will get easier to let those thoughts go, so don't get frustrated if it is difficult at first.

Remember that it's not a question of trying not to have any thoughts.



A better way to picture it is as ripples on a pond. The water in the pond is your thoughts. The ripples are the troublesome or negative thoughts. If you try to smooth out the pond you'll only succeed in making more waves. But if you sit quietly and wait for the pond to settle down on its own, soon your pond will be as smooth as glass.

The features of mindfulness are tools that we may use to help to smooth out the surface of our own inner ponds. When we are able to

achieve such a state at will, we have achieved mindful awareness.

Mindfulness is a skill like any other. It can sometimes be difficult to learn at first, because it is so diametrically opposed to the way we're accustomed to thinking, acting, and doing. Some of the techniques of mindfulness may feel strange at first, simply because they are different.

"Different" doesn't mean "better" or "worse," it simply means "different."

There's an old saying in therapy circles that, "Insanity is doing the same thing in the same ways and expecting different results." To put it another way, if what you're doing isn't working, then doing more of the same isn't going to work either. If we've been doing things that lead to negative consequences, we're probably doing those things because they feel familiar to us. But the way to get different results is to do things in different ways. This leads to different consequences for our actions. It's only natural that doing things differently will feel strange or weird at first. If it didn't, chances are you already be doing things that way. So learning to get different results means being willing to do things differently.

Mindfulness is a way to do things differently.

Although meditation is a part of mindfulness, mindful awareness is much more than a meditative technique. Mindfulness is a way of life. The techniques of mindfulness can be applied to any of our day-to-day experiences. They are not restricted to the realm of meditation.

Like anything else that has to be learned, mindfulness is a skill that requires practice. Leonardo da Vinci didn't paint the Mona Lisa the first time he picked up a paintbrush. Likewise, you probably won't be able to jump right into mindful awareness mode of being without a lot of practice. That's okay. Give yourself permission to practice once in a while.


The more you do so, the more mindful you'll become!

In Session 2 we will learn more about radical acceptance and how to achieve it.

## **Session 2: Radical Acceptance**

Mindful Awareness teaches us the art of acceptance. Emotional reactions to our circumstances are natural, but that doesn't mean that we have to respond to these emotions. The mindful skill of acceptance teaches us that we can experience these emotions without engaging in cycles of behavior that lead us to negative consequences. Acceptance teaches us that we are not our thoughts, and that we are not our emotions. At any time we can choose which thoughts and emotions we wish to respond to.

If, at any time, we should engage in thoughts and behaviors that lead to negative consequences, this does not mean that we have become bad persons. This simply means that we are human beings, and as humans we are entitled to make mistakes. Each "mistake" is an opportunity for growth and learning.



### 2.0 Acceptance

"God grant me the serenity to accept the things I cannot change; courage to change the things I can; and wisdom to know the difference." –from the Serenity Prayer of Reinhold Niebuhr

Now that you have a basic understanding of the techniques of mindfulness, we're about to go on a journey of self-discovery. Think back for a moment to a time in your life when you knew exactly who you were, and what you wanted to be. It may have been a time in your childhood, or a time later on in your life. Or it may be that you've never thought about exactly who you were and who you wanted to be. That's okay too. Perhaps you've never just learned how to acknowledge your own motivations in this way. If this is the case, close your eyes and think for a moment about who you would be if there were no barriers keeping you from living up to your own potential. Imagine your own Fairy Godmother has showed up and offered you the power to transform yourself. Who would you become? The vision you have right now in your mind is called your *True Self*.

Hold that vision firmly in your mind as you read and complete this session's materials.

Your True Self is that part of you that recognizes when you've done something in character for you. It is the part of you that is the internal observer; the part that holds your highest aspirations and your highest dreams for yourself. It is the part of you that holds your core values. The Humanist psychotherapist Carl Rogers called it your *Ideal Self*. According to Rogers, the Ideal Self is the person you would be if you could *"get out of your own way"* and dare to be who you were meant to be.

The ultimate goal of Mindfulness-Based Ecotherapy (MBE) is to find the road to your own True Self, and to live more fully in it. If you're not living in your True Self, what is it that is keeping you from doing so? MBE may help you to answer this question. This session's materials will help you to begin to integrate your True Self into your being by learning to accept all parts of who you are as parts of yourself.

### 2.1 Things that Cause Me Stress

Stress is a natural part of life. Even the most laid-back person has experienced stress at some point. Radical acceptance teaches us that a certain amount of stress is normal, and that what's important in life is not avoiding stress, but learning how to deal with it when it comes.

To explore ways of dealing with the inevitable stressors of life, complete the exercise *Things that Cause Me Stress* on the next page.

# **Things That Cause Me Stress**

Name: \_\_\_\_\_ Date: \_\_\_\_\_

Think about some of the things in your life that have caused you stress. List a few of these things in the space below. You don't have to fill up all the spaces on the list, but try to think of at least 3 or 4 things to list below.

1	
2	

### 2.2 Escaping Stress in the Present

One way of achieving radical acceptance is by living in the now. This is accomplished by focusing on the present moment. To illustrate how this works, go back to the list you've just created of *Things That Cause Me Stress*. For every item on the list that involves things that happened in the past, write a 'P' beside that item. For every item on the list that involves things that may or may not happen in the future, write an 'F' by that item.

Some of your responses might have both a 'P' and an 'F' beside them. You might be worried about something that happened in the past, and also worried that it might happen again in the future. Maybe you've had past arguments with a family member, and you're expecting a visit from them. Based on past performance, you're expecting a future argument. For those items, it's okay to place both a 'P' and an 'F' beside them.

Looking back over the list again, how many items don't have either a 'P' or an 'F' beside them? If you're like most people who do this exercise, you probably don't have many.


The point to this exercise is that most of the things that cause us stressful or depressing thoughts are things that involve past or future events. This means that we can consciously choose, right now in the present moment, which thoughts to give our energies to.

It has been said that if you are worried about the past you are depressed, and if you are worried about the future, you are anxious. We have all been hurt in the past, and we tend to make educated guesses about what the future holds for us based on past performance. In this way, the future is just the past projected.

A way to achieve radical acceptance of the things that stress us out is to realize that if we are victims of our circumstances, then we cannot control our lives. This is because we cannot control what goes on outside of ourselves. We cannot control what other people do, and we can rarely control what life throws at us. So if we are victims of our circumstances, we will always be victims. But if we are victims of our *beliefs* about our circumstances, then we are always free to change our beliefs. Doing so frees us from the tyranny of the past and the anxiety of the future.

### 2.3 Crystal Ball Thinking

We are very good at anticipating the thoughts, actions, and feelings of others and ourselves by placing judgments on motives and intentions. Theoretically, this has survival value. If you're around a dangerous person, it's probably a good idea to anticipate what they might do that could threaten your wellbeing. So we're good at it. The problem comes when we guess what another person is feeling or thinking, and we get it wrong. How often have you assumed what another person might be thinking or feeling? How often have you guessed incorrectly, and how did that person react?



In my Marriage and Family Therapy practice, the past gets brought up quite often between partners who are arguing. The reason for this is that when a

partner has done something wrong in the past the other partner automatically assumes that this behavior will continue in the future, based on past performance. The problem, from the point of view of

the partner being accused of wrongdoing, is that until someone invents a time machine he or she cannot go back in time and correct past mistakes. They can only promise to do better in the future. So if the other partner continues to bring up the past, this individual will be constantly battling the ghosts of previous behaviors.

By constantly bringing up the past, we forestall any opportunity for change in the future, because we judgmentally set up our perception filters only to look for evidence that confirms our assumptions. In this case, the assumption (or judgment) is that the past behavior will continue in the future. If we assume that this is true, then we're going to have a hard time seeing any evidence that confirms the opposite assumption: That this behavior will *not* continue in the future.

Likewise, a lot of arguments among family members come about because one family member guesses at what another family member is feeling at a given moment. Consider this conversation:

Jane: "What are you mad about?" Joe: "I'm not mad about anything." Jane: "Yes you are, I can tell. So what is it?" Joe: "I told you, I'm not mad about anything." Jane: "Come on, I know you. I can tell when you're mad!" Joe: "I'M NOT MAD!"

In the above scenario, Jane's interpretation of Joe's emotional state became a self-fulfilling prophecy. Although Joe wasn't angry at the start of the conversation, by the end of it he most definitely was!

In this context, being accepting means not making assumptions about what the other person is feeling or thinking. The easiest way to tell what a person is thinking or feeling at any given time is to simply ask them, and not to try to guess what their motivations or emotions might be. If you feel tempted to anticipate what a person is thinking or feeling, you are engaging in what I call *crystal ball thinking*.

Unless you have a crystal ball, you cannot possibly know what another person's thoughts or feelings may be. Of course, if you ask them, they can always be deceptive in their answers, but if they are, then that's their responsibility, not yours. You've given them the opportunity to be truthful about their feelings. If they choose not to be, then you can't control their need to be emotionally distant. All you are responsible for is acting upon the information they give you, and how you choose to respond to that information.

Another type of crystal ball thinking occurs when we try to make predictions about our own behaviors based on past experience. We can tell when this happens because there's a tendency to use statements like the following:

*"I always screw things up." "I'll never find love." "I'm just not good enough for this." "I'll never understand."* 

Based on the examples above, you can probably come up with your own statements that reflect your own crystal ball thinking.

Note that identifying such statements doesn't mean that we're going to try to make them go away. Remember, *trying* is *doing*, and one of the objects of MBE is to leave doing mode and enter being mode. So we're not trying to change this inner dialog. Using the skill of mindful acceptance, we are just going to observe and describe these thought cycles to ourselves, without choosing to interact with them or to believe them to be true. Mindful acceptance means, in part, that we accept that on occasion our minds are going to engage in these crystal ball thinking cycles, but that doesn't mean we have to believe what our minds are saying. Mindful acceptance is the knowledge that we are not our thoughts, and we are not our feelings. We are something else.

That something else is the *True Self*. The True Self accepts that minds occasionally generate thoughts that can be negative. But the True Self also recognizes that these thoughts are just thoughts, and they are neither true nor false unless we choose to believe that they are. True Self recognizes that our brains are going to do what they're good at, and that's generating thoughts and feelings. But when we're living in True Self, we can recognize that even though our brains are going to generate thoughts and feelings, we don't have to let those thoughts and feelings bully us or push us around.

The True Self also knows through past experience that if we can enter into being mode and sit quietly with these thoughts and feelings that they may eventually subside. And even if they don't, True Self knows that those crystal ball thoughts cannot touch us unless we choose to let them. They are only "true" if we decide to make them true.

The way to escape crystal ball thinking is to remember mindfulness and mindful awareness. Crystal ball thinking is just another type of thinking, and thinking is doing. The goal is to move from troublesome thoughts about the past or anxious thoughts about the future by shifting from doing mode to being mode. In the being mode, there is no past, and there is no future. There is only this present moment. If we are truly connected to the present moment, then we avoid the temptation to blame others or ourselves for our past mistakes, or to try to anticipate what our future mistakes might be.

In being mode, mindful acceptance becomes possible because we are not using our crystal balls to make educated guesses about our own motivations or the motivations of other people. Educated guesses are still guesses, and mindful acceptance is a way of setting such guesses aside while being present in the moment with self and others.

When we learn the art of acceptance, we also learn to accept that whatever other people may be feeling or thinking in the present moment is their responsibility, and not ours. The only responsibility we have to ourselves is to change ourselves in order to accommodate our own sense of wellbeing. When we are able to ground and center ourselves using mindful acceptance, we are able to share our own sense of wellbeing with others.

If this involves changing how we respond to difficult people, the choice is still ours. We get to decide whether such a change is worth it or not. Mindful acceptance doesn't mean accepting any sort of abusive treatment from others. It means being able to set firm and consistent boundaries with abusive people. In some cases, mindful acceptance can mean accepting the fact that an abusive person isn't going to change, and in that case we will have to accept the loss of the relationship.

That's okay too. Living in True Self means accepting that you as a worthy child of the universe do not have to accept being abused, whether that abuse is physical, sexual, emotional, or verbal.

### 2.4 Mindful Acceptance

"Never underestimate your power to change yourself; never overestimate your power to change others." -- H. Jackson Brown, Jr.

One of the more difficult life lessons from Mindfulness-Based Ecotherapy (MBE) and from life in general is that we cannot change the thoughts, feelings and behaviors of others. We can only change our own thoughts, feelings and behaviors. The best we can do where others are concerned is to ask them to change. Then if they are willing to change, they will; however, if they are not willing to change, then at that point we've done all we can do. Further attempts to get them to conform to our expectations of them are doomed to failure because we are not in charge of how other people choose to live their lives.

In Session 1 we discussed some of the skills of mindfulness. One of those skills is being nonjudgmental. If we are trying to change others to conform to our expectations of them, we are judging them to be less than perfect (by our standards, at least) as they are now. But what if we set aside attempts to change others? What if, using the power of being non-judgmental, we were able to recognize that people are doing the best they can in the only ways they know how? Would such a change in viewpoint allow us to accept them for who they are?

Mindful acceptance is the ability to set aside our expectations and assumptions about self and about others so that we may be more accepting of our own true selves and of the other people in our lives.

### 2.5 A Basic Mindful Meditation

Mindful meditation is letting go of doing mode, and embracing being mode while focusing on the moment. This act of letting go allows us to enter being mode because we are accepting ourselves in the present moment, free of expectations, judgments, or assumptions. It is an exercise in mindful acceptance of self.

One of the simplest ways to do a mindful meditation is to focus on something and to allow ourselves to experience it through our senses, without expectations or assumptions. For centuries, Buddhists who practice mindful meditation have focused on the breath. The reason for this is that our breath is always with us. By focusing on our breath we may engage in mindful meditation almost anywhere, at any time by directing our attention to the sensations of our breathing.

The following basic mindful meditation contains instructions on how to practice *Mindful Breathing*. You may wish to record yourself speaking it so that you may play it back and follow along. Alternately, you may download a recording of it for free from www.mbft.org in the *Resources* section. Look for *Basic Mindful Meditation* in the 'Search' box.

Read over the bullet points below at least once to gain an understanding of the process of basic mindful meditation before trying it:

• To begin this Basic Mindful Meditation, find a comfortable position, free of distractions, either sitting or lying down. Align your spine so that you are free of any stress points. If you are wearing any tight clothing, you may wish to loosen it. It is best to practice this meditation at least an hour after eating, as digestion tends to interfere with relaxation.

- When you find your comfortable position, close your eyes.
- Remember that at any time during this meditation, should you encounter thoughts or feelings that become overwhelming to you, it is best to cease the exercise until you can return to it in a calmer state.
- To begin, first center yourself. To center yourself, let go of the cares of the day by turning your attention inward. Focus on nothing but the sensations of your breathing.
- To allow yourself to just 'be,' gradually become aware of thoughts and feelings you may be experiencing.
- In the 'being' mode, we realize that just because we are having thoughts and feelings, we do not have to act upon them.
- Notice the sensations of your abdomen as it rises and falls with each breath. Turn your attention inward as you focus only on your breathing. You are not trying to go any place; you are not trying to do anything. You are simply present in this moment, observing your body as you breathe.
- As you continue to focus only on your breathing, you may notice that from time to time your mind begins to wander. This is only natural. It's what minds do. Be aware that if your mind wanders, you don't have to follow it. Simply wait for your mind to return to you by continuing to focus on your breathing.
- If you do notice your mind wandering, don't consider this to be a failure. If you start judging yourself for allowing your mind to wander, such thoughts are simply more thoughts, and one of the objects of Mindful Meditation is to empty your mind of thoughts so that you can just 'be.' If you find yourself having such thoughts, just return to your breathing and allow your mind to come back to you by returning your attention only to your breathing.
- As you continue to breathe, remember that there is no past, there is no future. There is only this present moment. Allow yourself to be in this moment...here and now. Any time your consciousness wanders, return to the 'now' of the present moment.
- To end the meditation, gradually expand your awareness. If you are sitting, allow yourself to become aware of how your body makes contact with the chair. If you are lying down, allow yourself to feel how your body contacts the bed or the floor.
- Continue to expand your consciousness outward until you become aware of your immediate surroundings.
- When you feel you are ready, slowly open your eyes and return to yourself.

Conclude this mindful meditation by taking with you any insights, thoughts or feelings you may have gained in your practice. As you end this meditation, open your eyes while remaining calm, yet alert and relaxed.

### 2.6 Radical Acceptance

"To be a human being means to possess a feeling of inferiority which constantly presses towards its own conquest. The greater the feeling of inferiority that has been experienced, the more powerful is the

urge for conquest and the more violent the emotional agitation." -- Alfred Adler

Radical acceptance is the idea of mindful acceptance taken to the next level. Think about the last time you were stressed or depressed, and ask yourself, "Was my stress or depression the result of the circumstances in which I found myself, or was it the result of what I believed about those circumstances?"

If our distressing thoughts and feelings are the result of our circumstances, then we will always be victims of our circumstances. But if our distressing thoughts and feelings are the result of what we believe about those circumstances, then we have the power to change our world. We often cannot control what life throws at us, but we are always in control of what we think and feel about what happens to us. We can choose what to believe, and therefore what meaning to create, from the experience.

The Lakota had a saying, *"It is a good day to die."* 

This saying doesn't mean that the Lakota went into battle hoping to die. It meant that they were wise enough to know that if they were prepared for their own deaths, and had accepted the fact that one day they would die, then nothing else could conquer them.

What if you knew that today was your last day on earth? What would you differently? Who would you wish to speak with? What would you like to tell them?

## **Optional Activity: Naming Ceremony**

Most indigenous peoples from around the world named their children after things found in nature. We are familiar with this practice through the names of Native Americans like Sitting Bull or Crazy Horse. These names have obvious sources in nature, but did you know that many other names have their origins in the natural world? My middle name, "Bruce," means "brushwood thicket." The name "Glen" originally meant "from the fertile valley," the name "Mary" means "wished for child," the name "Ann" means "merciful one," etc.

As you begin your journey to living in True Self, you may wish to select a new name for yourself that reflects this new identity.

To do this, first go outside to a natural place. The wilder, the better. If you have the time and the opportunity you may wish to do this activity in a national or state park.

Prepare yourself by taking several deep breaths, and by grounding and centering yourself. Once you feel prepared, go into the forest. Keep your attention open and accepting. Set your intention on the activity.

Continue to walk in the forest until you find something that appeals to you. This could be any natural object, animal or plant that your find yourself attracted to. This thing that caught your attention shall be your new name.

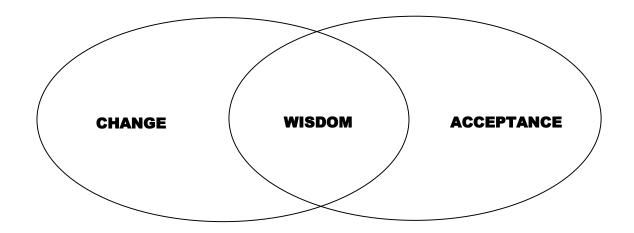
For example, if you are walking on the trail and a hawk flies overhead, you might choose the name, "Flying Hawk."

Once you have found your new name, you may wish to have a ceremony where you announce it to your family and friends. This ceremony may be as formal or as informal as you like. This is your own rite of passage, so you may craft it to meet your needs and expectations.

Now that you have your new name, use it when exploring the skills of Mindfulness-Based Ecotherapy. At our workshops, selecting this name is one of the first things we do. Workshop attendees are addressed by their "nature name" for the duration of the course. This helps to reinforce the idea that attendees are becoming new people, as are you as you progress through this workbook. The Lakota saying, *"It is a good day to die,"* is not a death wish. It is an acknowledgement that a life lived fully is a life that is at peace with whatever may come. This radical form of mindful acceptance asks the question, *"Once we have conquered our fear of death, what else can touch us?"* 

The lesson of this saying is that there are things within our control, and things not within our control. True wisdom is the ability to know what we can control and to distinguish that from what we must accept. It is a way of saying, *"I am one with all that is, all that was and all that ever will be."* 

Suppose you could graph this concept. It might look something like the drawing below:



In this graphic, there are things we have the power to change, and things that we must accept. In other words, true wisdom lies where change and acceptance meet. This is not always as easy as it sounds. A rule of thumb for making this determination of what we can change and what we must accept is to ask ourselves, "Am I trying to impose my own will on what the universe is showing me?"

Wisdom lies in remembering that in this life, we don't attract what we want, we attract what we are. The good news is that we have the ability to determine who we are, and nobody else can take that from us. When we are secure in this knowledge, we will gain the wisdom to know that which can be changed and that which should be accepted.

### 2.7 Radical Acceptance of True Self

### "All behavior is purposeful if you understand the context." – Alfred Adler

People do all sorts of crazy things. Some people smoke, some people do illicit drugs, some people engage in risky hobbies like skydiving or rock climbing, some engage in criminal activities, and many participate in behaviors that, to an outside observer, might look downright harmful. Have you ever had a friend or family member who insisted on doing things that were potentially dangerous to themselves or to others?

Adler's quote above explains such self-harming behaviors.

To someone without a substance abuse problem, it is difficult to understand how someone could abuse dangerous drugs like crack cocaine or methamphetamine. To someone not in the depths of despair and depression, it might be impossible to understand how suicide might look like a viable option to a person locked in their own personal hell. Suicide might even be considered a selfish act to a person who doesn't understand the harsh effects of depression on the human mind and brain.

But to someone with an addiction problem, or to someone with suicidal tendencies, their behavior makes perfect sense. Perhaps to a person with an addiction, getting high beats the alternative of having to live with overwhelming emotions. Perhaps to a suicidal person, death looks like a more viable option than having to live with overpowering emotional pain. In either case, to the person engaging in the behavior, the behavior makes perfect sense.

Every human being on the planet has experienced occasional feelings of shame, guilt, blame, or inferiority. Such feelings are a natural part of the human condition. They are the source of many of the problems we experience with our relationships, careers, spiritual endeavors, and day-to-day living.

As human beings we're conditioned to disown certain parts of ourselves. We don't like to admit our feelings of shame or guilt, because doing so might mean that we are less than perfect. But what does "perfect" really mean?

Try this sometime: Ask three of your closest friends or family members what their idea of the "perfect day" is. I'm willing to bet you'll get at least three different answers. So if you do get three different answers to the question, *"Describe your perfect day,"* what does "perfect" really mean?

The obvious answer to this is that the term "perfect" is defined by the individual. This means that your idea of perfect might be completely different from my idea of perfect. Each of us is in charge of what "perfect" means to us.

The good news about this is that if "perfect" is self-defined, and if my own personal idea of what "perfect" means is causing me stress, then I am free to change it at any time. The way to do this is to realize that all of us have feelings of depression, stress or anxiety from time to time. All of us fail to live up to our own expectations for ourselves from time to time. We may choose to beat ourselves up for failing to be "perfect," or we may choose to realize that as human beings, failing to be "perfect" is a natural part of existence.

By learning to love ourselves "warts and all," we learn the art of radical acceptance of the True Self.

The next page contains an exercise for determining who you are and what you would like to become. It is designed to help you identify your True Self, and to accept that this is who you are. You may wish to make several copies of the exercise, doing one each week until you complete the course. Notice how your answers change over time!

The last session in this course and in this workbook is *Living in True Self*. You may re-visit the *Radical Acceptance of True Self* exercise after completing Session 12 as a means of charting your progress over the duration of the course, so you may wish to hang on to your answers as you do this exercise for the first time.

# **Radical Acceptance of True Self**

Page 1 of 3

Name:

\_ Date: \_\_\_\_\_

This exercise will help you to gain practice in accepting yourself for who you are and who you wish to be. Answer the questions below, being as honest as you can. Do this exercise at least once per week for the duration of this course, and see how your answers change as you gain more experience in acceptance.

What do you care about? What gives your life passion and meaning?

What thoughts, feelings and behaviors generate feelings of blame, guilt or shame in you?

# **Radical Acceptance of True Self**

Page 2 of 3

Name: \_\_\_\_\_

\_ Date: \_\_\_\_\_

Of the things about yourself above that generate feelings of blame, guilt or shame, do any of them reveal hidden strengths? How? Example: If you get angry easily, could it be because you are passionate about the things you care about? Could this passion be turned into a strength?

What are some ways that you could accept these feelings of blame, guilt or shame as parts of yourself without having to buy into them? Are there any ways that you could think about these feelings and thoughts so that they are no longer a problem? Be as specific as possible in your answers.

How would these different ways of believing and behaving about your thoughts and feelings create a more compassionate and positive reality in your life? To complete this section, you may wish to draw upon your responses to the *Power of Intention* exercise from Session 1.

# **Radical Acceptance of True Self**

# Page 3 of 3

Name:	Date:
What would have to change about the way you view yourself in order for you fully in your True Self?	u to be able to live more
What strengths do you possess that will allow you to make those changes?	
What are some potential things that could go wrong when you plan to make the	ose changes?
What are some potential solutions if those things go wrong?	

The more experience we gain in achieving radical acceptance, the more we are able to live in True Self. Such acceptance allows us to deal with ourselves as we really are. There are two ways to achieve this: We may either change the way we see ourselves to bring it more in line with our True Selves, or we may change our concept of True Self to bring it more in line with the way we see ourselves. When we have done so, we will be living in Wise Mind.

In Session 3 we will learn more about Wise Mind and how to achieve it.

## Session 3: Wise Mind and Wise Body

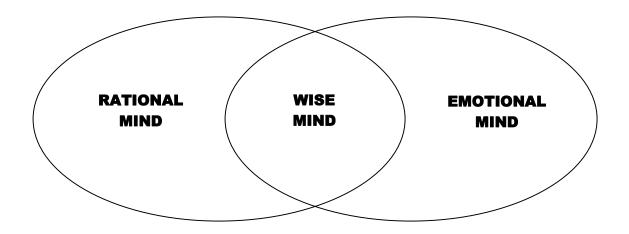
When you are being logical, rational, and devoid of emotion, you are said to be in *Rational Mind*. When you are allowing your thoughts to be driven by your emotions, you are said to be in *Emotional Mind*. The idea of Mindfulness-Based Ecotherapy is to achieve *Wise Mind*. Wise Mind is the joining of Rational Mind and Emotional Mind in perfect balance and harmony. It is a moving beyond opposites to a mindful state of acceptance. Likewise, when we come to realize that there is no line between mind and body, and that they are one and the same, we are able to move beyond the duality that implies that mind and body are separate entities. From there we see that the body can change the mind, and the mind can change the body. Wise Mind and Wise Body is the first step to living in True Self.

#### 3.0 What is Wise Mind?

When we are being logical, rational, and devoid of emotion, we are in *Rational Mind*. When we are allowing our thoughts to be driven by our feelings, we are in *Emotional Mind*. A goal of Mindfulness-Based Ecotherapy (MBE) is to achieve *Wise Mind*. Wise Mind is the joining of Rational Mind and Emotional Mind in perfect balance and harmony. It is a moving beyond opposites to a mindful state of acceptance.

We sometimes tend to think of things in black-and-white terms. When in this mode of thought, we tend to see experiences as *"all good"* or *"all bad."* But if we use our skills of mindful awareness to see what is really there, we may come to recognize that rarely are things all good or all bad. There is usually a little bit of bad in the best good things, but likewise there is usually a little bit of good even in the worst bad things. One of the skills of Wise Mind is seeing the gray areas of life for what they are instead of interpreting them as black or white.

If we were to graph out the idea that Wise Mind is a blend and balance of Emotional Mind and Rational Mind, the graph would look like the illustration below.



To look at an example of how this Wise Mind might appear in the real world, let's imagine that a woman has stolen a loaf of bread to feed her children, who are starving. A person who is totally cold, calculating and logical, devoid of emotion, and operating solely from Rational Mind, might say something like, "Yes, it's unfortunate that her children were starving, but the law is the law. She should be punished."

But a person who is operating from Wise Mind has the ability to use a rational mind tempered by emotion. In this case, such a person might say something like, "*The law is the law, but we should also have compassion. Who among us wouldn't steal a loaf of bread if our children were starving?*"

Let's look at another example, this time from Emotional Mind.

Suppose I'm in line at the grocery store. I only have a few items, so I'm in the "ten items or less" lane. The person in front of me has a cart completely full of groceries. It's obvious that she has far more than ten items.

If I'm operating from Emotional Mind, I might let my emotions get the better of me and make an angry comment to this person, causing a scene in the grocery store. But a person operating from Wise Mind in this situation might temper the emotional reaction with Rational Mind. Such a person might take the opportunity to say to himself, *"This person is obviously going to be a while. I don't need to let the fact that she's breaking the rules ruin my day. Instead, I can take this opportunity to do a mini-meditation while I wait."* 

When operating from Wise Mind, we are able to gain the wisdom to know what we have the power to change, and what we must accept. Once we have achieved this state of acceptance, we are able to integrate Wise Mind into Wise Body. This is because mind and body are part of the same whole. Integrating mind and body is the first step towards integrating person into nature.

#### 3.1 Wise Mind and Wise Body

"Don't let your mind bully your body into believing it must carry the burden of its worries."

--Astrid Alauda

"Realize that this very body, with its aches and it pleasures, is exactly what we need to be fully human, fully awake, fully alive."

-- Pema Chodron

We're conditioned to believe that mind and body are separate entities; however, this is not true. The mind and the body are one. When the mind cries out, the body suffers. When the body is in pain or ill, the mind is impacted. A healthy mind is a part of a heathy body.

How well do you know your own body? Do you know its moods and its ways of communicating with you? If you are a person who, like most of us, struggles with overeating, do you recognize the messages your body sends you when you're full?

Maybe you have a chronic pain issue. Do you know the signs and signals your body gives you when you're about to have an episode?

Maybe you have a problem with anger. Do you recognize the physical signs your body gives you prior to losing your temper?

Are you affected by the weather? Do you feel more gloomy and depressed when the weather changes? Do you feel happier when the sun is shining and it is warm outside?

Mindfulness-Based Ecotherapy (MBE) is about how we connect to family, friends, the natural world, and ourselves. One way of connecting with ourselves is to get in touch with our own bodies. In the following sections we'll examine how to do so.

### 3.2 Sensory Integration Meditation

To begin getting in touch with your body, we will use the techniques of mindful awareness to explore and integrate more fully with the information we get from our senses. One way of doing this is with a *Sensory Integration Meditation*. Instructions and a script for this meditation are included below. You may wish to record yourself reading the instructions below for future playback. Alternately you may wish to download the Sensory Integration Meditation from www.mbft.org. Visit the website and search for *Sensory Integration Meditation* to download the recording for free.

The Sensory Integration Meditation allows us to bring our minds more in tune with our bodies by focusing only on the information we get from our senses. Our senses are our only connection with the world outside of our own heads, so the more proficient we can become with exploring the world with our senses, the more we are able to integrate mind, body and nature into one perfect coherent whole.

The instructions for the Sensory Integration Meditation are as follows:

- To begin this Sensory Integration Meditation, start by closing your eyes and taking a few deep cleansing breaths.
- As you feel the air entering your lungs, you are breathing in calmness and relaxation.
- As you exhale, allow worries, tension and stress to evaporate from your body, mind and spirit.
- Allow yourself to return to a state of mindful awareness for a time, focusing only on your breathing.
- Remember that if at any time during this Sensory Integration Meditation you should encounter thoughts or feelings that are overwhelming to you, you should stop the meditation and return to it when you are calmer.
- When you are ready, allow your attention to focus around the sensation of the air flowing into your nostrils as you inhale. Feel the air entering your nasal passages.
- As you direct your attention to your nose, do you notice any aromas? Are they pleasant odors or pungent odors? Do the scents you find around you evoke any memories?
- If a memory is triggered, remember that you don't have to follow it if it is unpleasant to you. Simply note it for future reference.
- If, on the other hand, you encounter a fragrance that triggers a happy memory, allow that happiness to embrace and envelope you.
- Linger here for a while with the aromas you find around you.
- When you are ready to move on, direct your attention to your mouth and tongue. As your breath leaves your body with each exhalation, do you detect any taste on your breath?
- It may be a subtle sensation, or not noticeable at all. If it is not a noticeable sensation, that's okay too. If it is noticeable, describe what sort of taste it is. Is it sweet or bitter? Sour or salty? How does it compare to the fragrances you smell right now?
- Move your attention now to your ears. What do you hear? Are there any background noises?
- Can you hear the sound of your breathing?
- Can you hear the sound of your own heart beating?
- Focus for a moment on the information your ears bring to you.
- Move your attention now to your body. If you are lying down, notice how your body makes contact with the bed or floor. If you are sitting, notice how your body makes contact with the chair.

- Are there any pressure points of contact?
- Do you feel pressure from any tight clothing?
- Overall, are you comfortable, or is there some tension somewhere in your body?
- Can you melt the tension away by focusing your attention on it?
- Now move your attention to your eyes. If they are still closed, open them slowly, giving them time to adjust to the light.
- As you observe your surroundings, see them without assumptions, in a new way.
- Imagine yourself an artist. If you were to paint the scene you see before you, how would you capture the detail you see?
- Observe the variations in color, shading and light that you see around you. Focus on the spaces between objects rather than on the objects themselves.
- If you were asked to draw only the spaces you see before you, what would that look like?
- Examine every detail of everything you see before you.
- Now close your eyes again and come back to yourself.
- Did this meditation evoke any memories, thoughts or feelings? If so, note them for consideration after this meditation is over.
- As you bring your awareness back to yourself, note how you are feeling right now. Remember this feeling when the meditation is done.
- Return your attention only to your breathing. Feel the air enter and leave your body.

When you feel you are ready, open your eyes again and end the meditation feeling calm yet invigorated.

Once you have completed the Sensory Integration Meditation at least once outdoors and at least once indoors, go on to the next page and complete the exercise, *Reflections on the Sensory Integration Meditation* in order to gain more insight into the utility of this meditation.

### 3.3 Reflections on the Sensory Integration Meditation

After completing the Sensory Integration Meditation, answer the questions on the following worksheet. If it is possible to do the meditation in both an indoor and an outdoor setting, do so, noting the differences between the indoor and outdoor experiences in the space provided.

# Reflections on the Sensory Integration Meditation Page 1 of 4

Name:	Date:
What did you learn about your own body from the med	ditation?
Indoor	
Outdoor	
Did you experience any new bodily sensations during manifest in your body?	g this meditation? If so, how did these sensations
Indoor	

Outdoor

# Reflections on the Sensory Integration Meditation Page 2 of 4

Did you experience any emotional sensations while doing the meditation? If so, did these emotions seem to be linked to a certain experience or sensation? For example, did the emotion seem to be triggered by an aroma? By a sound? By a sight? By any other sensation? Describe these sensations and emotions in the spaces provided below.

Indoor

Outdoor

# Reflections on the Sensory Integration Meditation Page 3 of 4

Name:	Date:
thoughts associated with any particular sense	sations trigger any streams of thought? If so, were these sations (for example, if you were doing the meditation and it triggered streams of thought about happy days in
Indoor	
Outdoor	
Did the meditation trigger any memories? If s	so, were these memories associated with any particular
Indoor	

Outdoor

# Reflections on the Sensory Integration Meditation Page 4 of 4

Name:	Date: _		
What did you learn from the meditation memories in relation to your physical sense	about how your body experiences thought sations? Describe in the spaces below.	s, emotions,	and
Indoor			
Outdoor			

### 3.4 The Mindful Body and the Wise Mind

Refer back to the idea of Wise Mind in Section 3.0. Remember that Wise Mind consists of Emotional Mind and Rational Mind in balance and harmony. The way that Wise Mind manifests itself in the body is by dissolving the barrier between mind and body. We tend to think of mind and body as separate things, but this distinction does not exist in reality. Just as the body can influence what the mind thinks and does, so can the mind influence what the body does. This concept is often talked about as *"mind over matter."* 

Picture a little dirt road in the country. It's a small, one-lane road without much traffic. As more people move to the country, the road gets used more often. Eventually, it has to be widened into a two-lane road to accommodate all the extra traffic. As the area gets more and more traffic, the road gets wider and wider. Eventually the road may become a six-lane or eight-lane highway. The more traffic the road has, the bigger the road gets.

Your brain works in a similar fashion. Hebb's Postulate states, "What fires together, wires together."

What this means is that when you have a new thought for the first time, the neurons in your brain reconnect in new pathways. The more those new pathways get used, the more neurons on those pathways connect to each other. If you practice thinking in new and different ways, then eventually the little dirt road in the country of your brain can become a superhighway. A study by Hölzel et al (2011) using fMRI and CAT scans of the brain demonstrated that using the techniques of mindfulness for as little as twenty minutes a day for eight weeks causes increases in cortical thickness in the areas of the brain responsible for good judgment, emotional regulation, and impulse control.

This means that you can actually re-wire your brain by using just the power of your mind! When you do so, you have used your power of mind to create physical changes in your body (brain).

Human beings in general are very good at getting caught in automatic negative thought processes. This probably had some survival benefits for our ancestors. You are more likely to survive if you imagine a wolf behind every bush and tree than you are if you assume that there are no wolves in the forest. In the former case you are always prepared for a wolf attack, but in the latter case you are likely to be surprised by a wolf. If we assume there are wolves out there, even if there are not any, we remain on high alert and minimize the risk of wolf attacks. It's a very short step from this to "The wolves are out to get me!"



This natural tendency to assume the worst leads us to a natural tendency to fall into automatic negative thinking patterns. To illustrate this, try a simple experiment. Buy a bag of marbles and carry it with you all day. Every time you have a negative thought, take a marble out of the bag. Every time you have a positive thought, put a marble back into the bag. At the end of the day, is your bag full or empty?

Negative thoughts are a chain reaction. One negative thought leads to another, and another, until we find ourselves caught in a downward spiral of negativity that can lead to depression, anxiety, and poor self-esteem.

Mindfulness is a way of setting aside negative thought patterns and paying attention only to the moment. It's not about avoiding, resisting or "fixing" unpleasant thoughts and emotions. Instead, it is a

way of stepping outside of the thought stream for a moment to realize that you are not your thoughts or feelings. It is a way of accepting that you don't have to buy into these negative thoughts about yourself and others.

Another way to picture this concept is that the more positive thoughts you have, the easier it becomes to have positive thoughts in the future. Of course, the opposite is also true. The more negative thoughts you have, the easier it becomes to have negative thoughts in the future. The choice is up to you whether you wish to have positive or negative thoughts.

To illustrate that you are not your thoughts, imagine that you are trying not to have any thoughts. Now imagine that while you are trying not to have any thoughts, a thought comes to your mind in spite of your best efforts. Your initial reaction might be, "Oh no, I've just had a thought."

If that is the case, what part of you was it that recognized that you just had a thought? It couldn't have been your thoughts that did the recognizing, because the thought was what you recognized in the first place. This means that there is an internal observer, separate from your thoughts, that is the real you. The Wise Mind of the Mindful Body recognizes that mind and body are one and the same, and that the way you think and feel becomes the way you are, in both mind and body. So you cannot be your thoughts, because your thoughts are what you recognized in the first place.

The part of you that recognized the thought was what is known as the *True Self.* It is the internal observer that watches the thoughts and feelings. A goal of mindfulness is the recognition of the True Self as who you really are, apart from troublesome thoughts and feelings. This wisdom leads us to be able to live more fully in True Self.

#### 3.5 Mindful Eating

We have an obesity epidemic in this country. Fad diets come and go, but the missing component in many of these diets is how we *think* about eating. Remember the Last Kiss exercise from Session 1? One of the ideas of the Last Kiss exercise is that if we focus on one thing at a time while paying attention to our eating, and only to our eating, then at meal time every chocolate kiss can be as enjoyable as the last one in the bag. You may even find that if you can approach eating with a mindful attitude, by focusing only on the enjoyment of your meals while eating, you may not have to diet at all, because mindful eating means you can get more enjoyment out of less food. Less food means fewer calories, and fewer calories means more weight loss.

Does a whole bag of chocolates taste better than a single piece of chocolate? If you can truly enjoy that one piece, is there any need to polish off the whole bag? Mindful eating is about quality over quantity.

The first step in mindful eating is to fully prepare yourself for the experience of eating. Eating is not something you want to do while multitasking! If you have a habit of eating at the computer, or while watching television, or while doing any of a hundred other activities, make a conscious decision right now that from now on, when you eat, the only thing you will be doing during meals is focusing on the pleasure of eating.

If you're a person who likes to wolf down meals, the first thing you will want to do is to learn to slow down and enjoy each bite. It takes quite a bit of time for your brain to get the signal that you are full. If you eat quickly, it is quite possible that you will continue to eat before your brain gets the signal to stop eating. Slowing down will allow your body's natural systems the time they need to signal your brain that your stomach is full.

To practice mindful eating, first eliminate all meal time distractions. You may find it helpful to do a brief centering and grounding exercise prior to beginning the meal. To do this, simply take a few deep breaths at the table, allowing your thoughts, feelings, and other mental distractions to quiet down before beginning to eat. For further information on grounding and centering, see Session 6: Centering.

When you are centered, begin to eat by focusing only on one bite at a time. Pay attention to the flavors and textures of the food. Savor each bite for as long as possible before swallowing. Give no thought to the next bite until you've finished enjoying the food that is already in your mouth. As you eat, feel the sensations that your body is giving you. Can you pinpoint exactly when you are full? If you were describing this meal to a person who had never tasted anything like it before, what words would you use? Practice your observing and describing skills as you taste and savor each bite.

Another part of mindful eating is learning to distinguish between *hunger* and *appetite*. You may have a craving for your favorite sweet, but is that really hunger talking, or is it just your appetite? Hunger is more of an actual physical sensation of an empty stomach, or a rumbling sensation in the belly area, while appetite is more of a psychological craving. A psychological craving is the product of a thought and/or feeling process. If you can learn to change this thought and feeling process, you will learn to control your appetite.

As you continue to grow in your practice of Mindful Eating, pay attention to how your body experiences food. Do certain foods give you more or less energy? Do certain foods seem to change your moods? Are there foods that heighten your overall sense of wellbeing? Allow your body to teach you how it handles the food you eat, and how it responds to your diet.

The most basic necessity of life is food. How you define your relationship with food will help to define who you are as a person. It will also help you to further develop that Wise Mind/Wise Body connection.

#### 3.6 Mindful Acceptance of Discomfort

America is a heavily-medicated society. We've been taught that we should pop a pill at the first sign of pain or discomfort. This heavy reliance on medication has led to a multi-billion dollar pharmaceutical industry. Unfortunately, one of the side effects of this "throw a pill at it" mentality is the creation of a multi-billion dollar addiction treatment industry as well. About a thousand people die annually by overdosing on prescription medications.

The good news is that studies have shown that the most effective non-pharmaceutical way to manage pain and discomfort is meditation (Carson, 2005; Snyder & Wieland, 2003; Gray, 2004; Garner-Nix et al, 2008). If you have difficulties with chronic pain or discomfort, remember that your attitudes and beliefs about pain will have a lot of influence on the sensations you will experience. *Woman to Mother* by Vanjie Bergum reminds us that in our culture here in the United States, *"pain means something is wrong, pain means punishment, pain should be avoided or taken away."* 

Our fear sense is awakened when we feel pain. We're unconsciously (and sometimes consciously) afraid that we have suffered an injury of some sort. If we suffer from chronic discomfort, and can learn

to focus on the meaning behind the pain instead of the pain itself, we can feel some power and control over it. Once we have accepted that the pain is not harmful in itself, we become more able to participate in the activities of day-to-day living without fear or stress.

Meditation can help achieve and sustain this level of control. Of course, before beginning any pain management program you should consult with your doctor to make sure that there isn't something critical going on that would require medical attention. Once you're sure that the source of the pain is something that cannot be treated medically, you can proceed with the techniques of the *Mindful Acceptance of Discomfort* exercise below.

To begin the Mindful Acceptance of Discomfort exercise, first complete a Body Scan meditation. This is done by getting into a comfortable position, either sitting or lying down, and loosening any restrictive clothing. Next, start at your fingers or toes and move up and down your body inch by inch, focusing only on a few square inches of your body at a time. It may help to imagine a laser scanner pointed at each particular part of your body as you go. That laser scanner represents your focus.

As you turn your attention to each body section, pay close attention to the sensations you find in that

particular body part. Is it hot or cold? Comfortable or uncomfortable? Tense, or loose and relaxed? Is there any pain here? Is it a sharp pain or a dull pain? A hot pain or a cold pain? Are there any pleasurable sensations to be found here? Can you describe them?

Proceed to scan every part of your body a little at a time, answering the questions above for each section of your body, until you have completed the body scan meditation. If you wish, you may download a Body Scan meditation for free from www.mbft.org. Go to the website and type "Body Scan" into the search box to find and download the free mp3 recording.

While doing the meditation, focus on where you are experiencing the discomfort. Observe it and describe it to yourself using the questions above. Be as specific as possible about the nature and character of the discomfort. When you have completed the Body Scan meditation, follow the instructions on the worksheet that follows to complete the *Mindful Acceptance of Discomfort* activity.

# Optional Activity: Going Inside the Discomfort

Our automatic reaction to discomfort is to tense up and to try to fight it. When "going inside the discomfort" we let go of any resistance to the discomfort, and welcome it in order to make peace with it. Instead of trying to fight it, we cultivate an attitude of curiosity and acceptance. What is the discomfort trying to teach me? What can I learn from it? If I accept it, will it cease to be discomfort? How can I change myself to be more accepting of the presence of the discomfort?

The next time you find yourself with discomfort, first make sure that you are not at risk of harm. If you are safe, try going inside the discomfort by greeting it with an open and accepting attitude, welcoming it and thanking it for trying to warn you of a danger.

When you do this, does it change your experience of the discomfort? How?

You will be using the mindful skills of observing and describing while answering the questions on the worksheet, and you will be using the mindful skill of acceptance while doing the meditation on your own. While doing the meditation, dwell on the idea of *Going Inside the Discomfort* found in the insert above.

# **Mindful Acceptance of Discomfort**

page 1 of 4

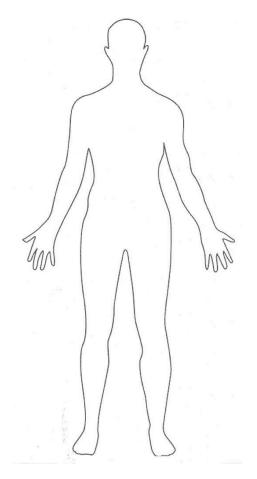
Name: \_\_\_\_\_

Date: \_\_\_\_

Do a Body Scan meditation, focusing on identifying any areas of discomfort in your body. Complete the Body Scan, paying special attention to where you may be experiencing any pain or discomfort in your own body. After completing the meditation, answer the questions below. Be as specific as possible in your answers.

Where did you feel the discomfort? Circle any areas of discomfort on the illustration below, and write the descriptions on the lines provided on the next page. Be as specific as possible. For example, don't say, *"In my back."* 

Instead say, "In my lower back, about an inch from the tip of my spine."



# Mindful Acceptance of Discomfort

page 2 of 4

Name: \_\_\_\_\_

\_ Date: \_\_\_\_\_

Specifically where did you feel the discomfort? If more than one location on your body, list all locations in the space provided:

Describe the discomfort. Was it sharp, or dull? Hot or cold? Constant or throbbing? Be as specific as possible.



# **Mindful Acceptance of Discomfort**

page 3 of 4

Name: \_\_\_\_\_

Date:

Were there any areas of your body that felt particularly relaxed during the meditation? How were these areas different?

What did you learn about your body during this meditation?

What did you learn about your body that would help you to trust your own inner wisdom? Be specific.

## 69


# Mindful Acceptance of Discomfort

Date:

Name: \_\_\_\_\_

Now do the mindful body scan again, keeping in mind the answers to the questions on the previous pages of this worksheet. Cultivate an attitude of open acceptance to what your body is telling you during the meditation. Don't fight the discomfort; instead, *go inside* of it by greeting it with open acceptance. Observe it and describe it to yourself in the moment.

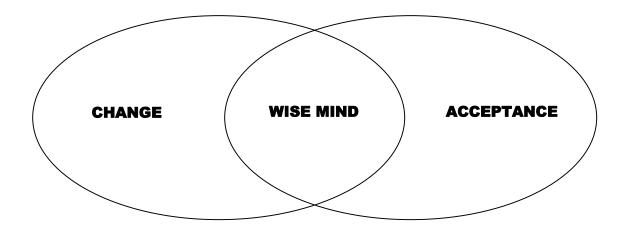
As you do the Body Scan meditation again, is your experience different this time? If so, describe the differences you noted in the space provided below:



page 4 of 4

#### 3.7 Wise Mind, Wise Body, and True Self

As you may remember from the beginning of this chapter, Wise Mind is a perfect balance of Rational Mind and Emotional Mind. But it is much more than that. In Session 2 we learned that wisdom is the ability to know what we can change, and what we must accept. This wisdom is a product of the Wise Mind. This concept of Wise Mind might be expressed with the graphic below.



As you look back on the Wise Body exercises we have done in this session, have the exercises helped you to be more accepting of your body and mind? Did they help you to learn how to change the things you can?

In Session 1 we learned that the ultimate objective of MBE is to be able to live more fully and truly in True Self. True Self is who we would like to be if we could stop putting limitations on ourselves. There is also another type of self, called Perceived Self. The Perceived Self is how we see ourselves now. When our Perceived Self is very close to our desired True Self, we are at peace with ourselves and with the world. But when the way we see ourselves is miles away from where we would like to be, we are stressed out, depressed, and anxious.

The more we can live in True Self, the more we can eliminate these stressful and depressing feelings. The more we can do this, the more we liberate ourselves.

There are two ways to do this. The first is to bring the True Self closer to the Perceived Self. The second is to bring the Perceived Self closer to the True Self. Using the tools of acceptance and change while engaging in mindful body activities like the ones in this chapter, we may find that there is not as much we would like to change about ourselves as we may have thought. By using radical acceptance we are able to embrace ourselves the way we are. This acceptance extends to our bodies as well as to our minds.

The mindful body of the True Self allows us to accept the vessel that carries us through this life. Mindful acceptance teaches us that thoughts such as, *"I'm too fat,"* or *"I'm too thin,"* or *"I'm not attractive enough,"* or *"I'm out of shape,"* are just thoughts. They do not have to become true unless we choose to believe that they are true.

The mindful body of the True Self also allows us to realize that pain and discomfort are a normal part of existence. This truth extends to mental pains like depression and anxiety as well as physical pains like fibromyalgia and chronic rheumatism. While we don't have to let our pain define us, we can still accept it as a part of ourselves. When we are able to welcome pain and discomfort as a natural part of our lives, we are able to gain our freedom and to enjoy life more fully.

Think again about your True Self. How could your mind and body help you to live fully and freely as the person you were born to be? How could your True Self manifest through the power of your mindful body? Go on to the next page and explore this idea by completing the worksheet, *The Mindful Body of the True Self.* 

# The Mindful Body of the True Self

Name: \_\_\_\_\_

\_\_\_\_\_ Date: \_\_\_\_\_

Our bodies are the vehicles that carry us through this journey we call life. The more you can learn about your body, the more you will know about yourself.

Picture your True Self in your mind's eye. Hold this image of your True Self in your mind for a moment as you answer the questions below.

How does your True Self manifest itself in your body?

Are there any aspects of your True Self that are not currently manifesting in your body? Example: Does your body posture indicate confidence? If it does not, what would it take to change that? How could you change your body posture to move more into alignment with your True Self?

Are there aspects of your True Self that are already manifesting in your body? In the way you carry yourself? In your posture? In the way energy flows through your body? How can you have more of these manifestations of True Self in your body?

#### 3.8 Mind and Body as One

"Argue for your limitations, and sure enough, they're yours." – Richard Bach, Illusions: Adventures of a Reluctant Messiah

In this session we have learned how to temper emotion with reason, and how to enrich reason with emotion. By achieving this state of Wise Mind, we are able to move forward and recognize that mind and body are not separate entities. Mind is an emergent property of body. Or to look at it from a more metaphysical viewpoint, perhaps it is more accurate to say that body is an emergent property of mind.

In either case, when we come to realize that there is no line between mind and body, and that they are one and the same, we have achieved Wise Body as well. From Wise Body we are able to move toward living fully in True Self. The True Self encompasses both mind and body, and is the sum total of who we are as individuals.

In the True Self of the Mindful Body, we are able to recognize that we are perfect, even with all of our imperfections. This is because we are the ones who get to define what "perfect" means, and if we choose, we may always define it in a way that accepts the totality of our being.

#### **Session 4: Letting Go**

The art of Mindful Acceptance can best be described as the *Art of Letting Go.* Once you have done everything in your power to solve a problem, you have done all you can, so at that point worry and stress is counterproductive. Note that letting go of the stress and anxiety doesn't necessarily mean letting go of the problem itself. For example, suppose you have a car payment coming up, and you don't have the money to pay it. This would naturally cause you anxiety. If, after brainstorming for solutions, you find that you still don't have the money to pay the car payment, then at that point you've done all you can do. So at that point, you let go of the anxiety associated with the problem. That doesn't mean that you let go of car payments altogether. You'll make the payment when you can. In this instance, letting go just means that you won't worry about not being able to make the payment. The energy you might have used worrying about the situation could be put to better use in trying to come up with solutions.



"Do everything with a mind that lets go. Do not expect any praise or reward. If you let go a little, you will have a little peace. If you let go a lot, you will have a lot of peace. If you let go completely, you will know complete peace and freedom. Your struggles with the world will have come to an end."

- Achaan Cha, A Still Forest Pool

#### 4.0 The Bare Necessities

As Achaan Cha reminds us, the more we are able to let go of things, especially things that trouble us, the more peace and freedom we are able to create. The only true needs any human being has are food, clothing, shelter and love. In some environments, we might not even need the clothing and shelter!

Think about all of the things that have stressed you out or caused you depression in the past. How many of those depressing or anxious thoughts involved the pursuit of things other than food, clothing, shelter and love? If we could learn to be happy with the basic necessities of life, how much of what causes us stress and depression would disappear?

What do we really need in life? How do we distinguish our needs from our wants?

For the next few moments, think about all the things in your life that have caused you stressful thoughts and feelings. Next, think about all the things in your life that have brought you pleasurable experiences. Do you notice any recurring themes in the stressful experiences? How about the pleasurable ones? If so, make a mental note of common themes in both stressing and pleasurable experiences. Hold those themes in mind as you go on to the next worksheet, *Wants vs. Needs.* 

## Wants vs. Needs

page 1 of 3

Name:

\_\_ Date: \_\_\_\_\_

A common source of stress in our lives comes from having difficulty distinguishing between our *wants* and our *needs*. For purposes of this exercise, a *need* is something that we could absolutely not live without (for example: food, medical care, clothing, shelter, or love), while a *want* would be something that might be nice to have, but is not essential to our survival and well-being (for example: a nice house, a nice car, money for recreation and entertainment).

Think about the things that are absolutely essential to your survival. Picture this as being stranded on a desert island. What would be the bare minimum you would need in order to live out the rest of your life while having your basic needs met? Write your answers in the space below.

#### NEEDS

Now think about the things in life that it might be nice to have, but that are not absolutely essential for survival. List those things in the space below.

#### WANTS

# Wants vs. Needspage 2 of 3Name:Date:

Look back over the lists you created on the previous page. Place a check mark beside everything on the list that has brought you pleasure, and place an 'X' beside everything that has brought you stress, depression or anxiety. Some of the things on your lists might have both an X and a check mark. For example, under the *wants* section, you might have listed, *"A new car."* You may have the desire for a new car, and the thought of getting a new one might have brought you pleasure, but now you find that the thought of payments, plus maintenance and upkeep are causing you stress. In that case, it's okay to put both an X and a check mark by the item.

When you have finished marking each list, count how many X marks you have, and how many check marks you have. Which list has more X marks, your *needs* list, or your *wants* list? What does this information tell you about the things in your life that cause you stress? Are you getting more stress from your *needs*, or from your *wants*?

What does this information tell you about the things in your life that cause you pleasure? Are you getting more pleasure and enjoyment from your *needs*, or from your *wants*? Once you've added up all the check marks and the X marks, go on to answer the questions below.

I had more check marks in my (circle one)

Wants List | Needs List

I had more X marks in my (circle one)

Wants List | Needs List

If you had more X marks in your NEEDS list, what specifically would you have to let go of in order to decrease the stressful thoughts associated with these items? For example, if you are stressed out about your diet, how could you change your thinking about the food you eat so that you could be more accepting of your dietary needs?

If you had more X marks in your WANTS list, is this a 'want' that you could do without? If you did without it, would your life be less stressful? How? Would having the item reduce your stress, or add to it? How?

## Wants vs. Needs

page 3 of 3

Name: \_\_\_\_\_ Date: \_\_\_\_\_

If you had more check marks in your NEEDS list, what specifically about these items brings you pleasure? For example, if you find pleasure in the place in which you live, what is it exactly about your home that brings you joy?

If you had more check marks in your WANTS list, what specifically about these items brings you pleasure? For example, if you find pleasure in possessions that are not absolutely essential to your survival, what is it exactly about those items that brings you joy? Would it be possible to find similar pleasure in items from your NEEDS list? If so, how?

#### 4.1 Alone in the Woods

"Do not trouble yourself much to get new things, whether clothes or friends. Turn the old; return to them. Things do not change; we change. Sell your clothes and keep your thoughts."

- Henry David Thoreau, Walden

The purpose of the *Needs vs. Wants* exercise is to demonstrate to us just how little we actually need in life in order to live a contented existence. We all need a few material possessions, but at some point we cease to own things, and things start to own us. If our happiness comes from the things that we own, what happens if we lose those things? Could we ever be happy again?

On the other hand, if happiness is something we learn to create from inside of ourselves, then nothing and no one can take that happiness from us. Happiness isn't about our relationship to possessions. It's about our relationship to ourselves and to others. Part of the art of letting go is recognizing our relationship to things that may be causing us stress in our lives. This can mean literal things like material possessions, or conceptual things like ideas and beliefs that are leading us into anxiety-producing thought patterns.

Imagine if we could let go completely, as the quote from Achaan Cha at the beginning of this chapter suggests. What if we could care about things and people without developing unhealthy attachments to them? What would our lives look like then?

In the mid-1990s I had the opportunity to conduct a personal experiment in *letting go*. During that time I went off into the woods to live in a small cabin without utilities or running water. I remained there for nearly a year, cooking my meals on a coal-fired hibachi and bathing in a stream (The story of this Walden-like experience

## The Happy Fisherman

Once upon a time, in a sleepy little village in Mexico, there lived a fisherman. He spent his days in a tiny little rowboat, drinking sangria and catching just enough fish every day to sell at the market and satisfy his family's needs.

One day an American businessman watched this fisherman from the shore. He noticed that the fisherman fished until noon, then brought his catch to the market to sell. Once he'd sold the last fish, he went home.

After several days of watching this, the businessman met the fisherman at the market for a chat.

"I've been watching you work, and I noticed that you only fish until noon," said the businessman, "Why don't you stay out longer? What could you be doing in the afternoon that's so important that you couldn't fish all day?"

The fisherman replied, "Why would I want to stay out longer? By noon every day, I catch enough fish to sell at the market. It gives me enough money to pay my bills and meet my daily needs. The rest of the time I spend playing with my grandchildren, taking siestas with my wife, and playing the guitar in the plaza."

"But if you stayed out all day, you could catch more fish and make more money," said the businessman, "and with more money, you could buy a bigger boat. Then with a bigger boat, you could catch even more fish, and buy more boats. Eventually you could have a whole fleet of fishing boats, and open your own fishing company!"

"Then what?" asked the fisherman.

"That's the best part!" said the businessman, "Once you own a whole fleet of fishing vessels, you can create an international fishing conglomerate and sell it to the highest bidder for millions of dollars!"

*"Millions of dollars, eh?"* said the fisherman, *"And what would I do with millions of dollars?"* 

*"Well,"* said the businessman, *"You could retire to a little fishing village in Mexico, where you could play with your grandchildren, fish, take siestas with your wife, and play the guitar in the plaza."* 

MORAL: Sometimes less is more.

is recounted in my book, *Green Circles: A Sustainable Journey from the Cradle to the Grave*). After living there in the woods alone for a month or so I found that my consciousness changed for the better.

The experience taught me how little I actually needed to survive and thrive. At the end of the year there in the woods, I found myself at complete peace with myself and the world around me. Even though I was living in a tiny cabin in the woods without running water or electricity, it was one of the happier and more peaceful times of my life. A large part of the reason for this is that I didn't have any attachments to material things weighing me down. I was able to let go of all of that, and to simply enjoy the pleasure of being.

Of course, I'm not suggesting that everyone should run off into the woods for a year. We can learn to let go of a lot of things in our lives without having to become hermits. The key is to ask ourselves openly and honestly how much of what we do in our lives is based on fulfilling our basic needs, and how much of what occupies our time has to do with chasing our wants and desires. When we can answer that, we have learned the art of letting go.

#### 4.2 Letting Go: The Seesaw

Do you remember playing on a seesaw as a child? It always took two people. If one person got off the seesaw, the other couldn't play.

Relationships are like that. If you find yourself in a disagreement, and there's no resolution in sight, then it's time to get off the seesaw. If you are both on the "problem seesaw," and that problem doesn't seem to have a resolution, you can choose to remove yourself from the situation by letting go. Your partner can't play on the seesaw if you consciously choose to get off the seesaw yourself.



In the martial art of Aikido, a smaller, weaker opponent can easily defeat a larger, stronger opponent. The reason for this is that Aikido doesn't meet an attack head-on. Aikido redirects the energy of the attack by avoiding it altogether. This idea from Aikido translates into relationships as well. By refusing to meet an attack head-on, you redirect the energy. When your partner pushes, you don't push back with equal force, you simply move out of the way. In other words, if your partner becomes highly agitated and emotional, you respond by becoming calmer, quieter and more rational. This is a skill that takes some practice, but if you are able to achieve it, you may be surprised at the results.

For example, suppose your partner says something like, "You never do anything I like to do!" Instead of arguing the point, you might agree to some extent. Notice that the statement "You never do anything I like to do!" is a global statement, using the word "never." Global statements are statements in which all-or-nothing thinking is being used. Such statements use words like "always" and "never" to try to paint black-and-white portraits of behaviors. If your partner used such a global statement, you could redirect the energy of your partner's attack by changing it to a specific, rather than global, statement, and by agreeing to a specific instance, by saying something like, "That's true, last night I didn't do what you wanted to do. I watched television instead."

If your partner's intent is to illicit an argument by stating that you never do what they want to do, you've gotten off of the seesaw by calmly agreeing to a specific instance where that statement was

true, but you've also changed it from a global to a specific instance. In this case, you've taken the negative energy out of the situation, because if you're agreeing with your partner, then there's nothing to fight about.

The key to getting off the seesaw is to meet your partner's high energy attacks with a low energy response, in a calm, quiet, and mindful manner. In order to do this, it helps to focus on what your intention is in the situation. The questions of intention are:

- 1. What am I trying to accomplish in this situation?
- 2. Does what I'm about to do or say reflect that intention?

For example, if it is my intention to have a happy relationship, but I'm always arguing and fighting with my partner, does my behavior match my intention?

A simpler and more succinct way of putting it is: "Is it more important to me to be right, or is it more important to be happy in this relationship?"

By looking at our intentions openly and honestly, we are able to let go of behaviors that aren't working and to focus on those behaviors that are helping us to achieve our objectives. We can talk

about problems all day, but until we start talking about solutions, nothing ever gets solved. By learning to let go of the problem, we are able to more easily manifest the solution. When we have done so, we will have learned to let go by getting off the problem seesaw.

#### 4.3 Simplify

We live in a materialistic society. We're constantly bombarded with messages that if we eat the right foods or wear the right clothes or drive the right car, we'll achieve instant happiness. But if that's really true, why are there so many millionaires whose personal lives are in tatters?

Given the choice between being the richest person in the world, yet living totally alone, or having just enough to get by, but living with a family and friends who love and care about you, which would you choose? The people who truly love us don't care about what sort of car we drive or what sort of clothes we wear. They love us for who we are, not what we own. Likewise, the people who truly love us and care about us are more interested in our presence than in our presents.

#### **Optional Activity: Survival Camping**

If you enjoy camping, here's an exercise you might try in order to learn how to simplify.

I once had a friend who bragged about being able to camp by only taking a knife and a ball of string. He had learned how to minimize his camping experience so he didn't have to lug a ton of camping equipment into the woods. He was an expert in backpack camping.

You can learn from my friend's skills. Next time you plan to camp, take a look at your usual list of camping supplies. How much of it could you truly do without? Make a list for a weekend camping trip, taking only the bare necessities. Don't leave anything behind (like food or water) that might be a safety issue, but try to leave the luxuries at home. Instead of taking a cooler, try taking MREs or foraging (only forage if you know what you're doing!). Instead of taking a cot and a tent, try taking a portable hammock with a rain fly, etc.

After camping this way for a weekend, do you notice anything different about your camping experience? Was it less or more enjoyable than your usual camping style? The more possessions you own, the more time you spend paying for and maintaining your possessions. The more time you spend on your possessions, the less time you have to spend with family and friends, or even with yourself. The more stuff you own, the more time you have to spend working in order to get the money to pay for and care for all that stuff, and the less time you have to spend doing the things you truly enjoy.

I once had a friend who wanted a big fancy boat. He worked hard until he could afford the downpayment on the boat, and then he was finally able to realize his dream. The problem came in when he started making payments on the boat. He soon found that he was working so much overtime paying for the boat that he never had the opportunity to actually *enjoy* the boat.

Of course, there has to be a balance. A certain amount of money is required simply to stay alive and to meet our basic needs. But one thing the current economic crisis has done, is to force us all to get by on less. In some ways this can be a good thing. It re-focuses our attention on what's important in life. Our basic needs are food, clothing, shelter and love. Anything beyond that is candy. And we all know what happens when you eat too much candy!

Going back over the *Needs vs. Wants* list you just created in the exercise from Section 4.0, how many of the material possessions on your list are things you could do without? How many of them are basic necessities of life?

Sometimes possessions can be places to hide. Engaging in activities centered on possessions can be great escapes from dealing with our problems. We probably all know some husband who goes out in the garage and tinkers with the car in order to avoid intimacy with his wife. We also probably all know some wife who avoids intimacy with her husband by logging onto Facebook or Pinterest.

What if we valued people more than possessions? How would that change our world?

If you find yourself using your possessions as a place to hide, a place to avoid connecting with others, with nature, or even with yourself, then make a promise to yourself right now that you will simplify your life. Maybe you could do with a few less new outfits. Maybe you could drive your car for another year or two instead of working overtime to pay for a new one. Maybe you could have a nice healthy home-cooked meal instead of gobbling down more greasy, fried fast food.

Mindfulness teaches us to slow down and focus on one thing at a time. The mindfulness of ecotherapy teaches us that we can slow down in our lifestyles as well. If we savor every moment, then we don't have to fill those moments up with an endless stream of meaningless possessions. The more we can simplify our lives by eliminating the unnecessary clutter, the more we can practice the art of letting go.

#### 4.4 Change is Inevitable: A Tale of Two Friends

I have two friends who talk about the weather a lot. One always complains about the weather. When the sun shines, he complains about the heat. When the sun doesn't shine, he complains about the cold. When it's cloudy out, he complains about the rain. Nothing the weather ever does seems to satisfy him. My other friend talks a lot about the weather too, but her approach is different. When it's rainy out, she says, *"I'm so thankful for the rain! My plants could sure use it!"* When it's sunny out, she says, *"I'm so thankful for the rain! My plants could sure use it!"* 

glad for the sunshine!" When it's cold out, she says, "Good, I needed a good excuse to curl up in front of the fire with a book and a cup of tea."

Both these people live in the same area. They both experience the same weather on the same days. What's different about these individuals is how each of them chooses to view change. One has learned to let go by practicing the art of mindful acceptance. She has learned that rainy days are at least as important as sunny ones. With this knowledge, she has learned to cherish and be thankful for all types of weather.

We tend to grumble and complain when bad things happen to us. We don't like to be in pain or misery. We don't even like to be inconvenienced. We'd probably all love to have our way all the time. But think about that for a moment. If we never had any bad times, how could we appreciate the good times? If you could eat pizza every day, even if pizza was your favorite food, wouldn't you eventually get sick of it?

One aspect of mindful awareness is being mindful that change is inevitable. As the sage has said, *"This too shall pass."* When change happens, we can accept it and go with the flow, or we can fight it and put ourselves in misery, like my friend who always complains about the weather (by the way, his complaining is pervasive. He complains about everything else in his life too!).

This concept of change applies to everything, even the bad times. So when things look bad, it may be helpful to remember that *this too shall pass*. This knowledge makes it easier to let go of the misery associated with bad times.

#### 4.5 Everything Changes - Ride the Wave

I work a lot with people who have addictions. These addictions aren't necessarily addictions to drugs and alcohol. People can be addicted to food, to bad relationships, to anger, or to a host of other different things. All of these things produce chemical changes in our brains.

Our bodies are complex systems of cycles. These cycles peak and trough throughout the day, and throughout our lifetimes. They come and go in waves. When certain waves peak together, that's when those addictive cravings hit. We may crave alcohol, or chocolate, or even an argument, to try to get our systems in balance again. When we're on top of that wave, it can feel like that urge is never going to go away. But since these changes occur in cycles, if you can 'ride the wave,' those urges will subside. If we don't give in to them, and wait patiently for them to go through their paces, we can take comfort in the fact that they will eventually go away. Mindful awareness helps us to know our bodies and their complex cycles. It also helps us to know that this too shall pass.

If we are troubled by addictions, whether to substances, material possessions, or emotional states of being, the way to ride the wave is to sit quietly in the moment with the craving to indulge. We know from personal experience that the craving will eventually subside, even though it may feel, in the moment, as if it is going to last forever. But if we are able, just for a moment, to let go of the urge to indulge, then another moment, then another, eventually the craving may subside. Even if it doesn't, mindful awareness allows us the knowledge that we are not our cravings. We are in control, if we choose to be. And we can mindfully choose to observe and describe the cravings to ourselves without having to act

upon them. The more practice we have at this, the more we will be able to let go of those craving cycles when they occur.



#### 4.6 Mindful Openness: Mindfully Letting Go

Do you remember what you were stressed out about five years ago? Ten years ago?

Think about the things that are stressing you out today. In five or ten years, will these things still matter to you? *Mindful openness* is the quality of learning to zoom out and see things in the bigger picture.

Imagine you were required to write a biography about your life from birth up to this present moment. Further imagine that you only had a paragraph or two (say 300 words or less) to write that biography. It may help to think of this couple of paragraphs as an entry in a sort of "Who's Who" of your life and accomplishments.

What would you say about yourself in such a small space that would describe the essence of who you are?

How much space would you have in that biography to talk about the things that are stressing you out at this moment?

Mindful openness is a way of gaining a sense of perspective on life's problems. It's a way of focusing on the forest rather than on each individual tree. By seeing the problem in the context of our whole lives, we are more easily able to let go of any stress and anxiety it generates.

It's important to note that letting go doesn't mean that we pretend that the problem doesn't exist. The idea isn't to ignore the problem, or even to try to make it go away. The idea is to consciously observe and describe the problem while choosing not to 'buy into' the anxiety it generates. We're not letting go of the problem. We're letting go of the anxiety it creates.

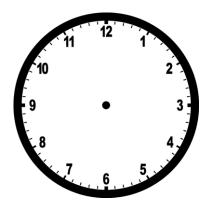
When we learn to do this, we have mastered the art of letting go.

## What Connection Means to Me

Name:	Date:
Answer the following questions. Try to be as specific as	possible in your answers:
When I feel connected in a spiritual sense, I am	
When I feel connected, my thoughts are	

## **Session 5: Living in the Now**

*Living in the Now* means leaving *Doing Mode* and entering *Being Mode*. In Being Mode we learn that there is no past, there is no future. There is only this present moment. Living in the Now means allowing yourself to be in the moment in which you find yourself...here and now.



#### 5.0 You are not Your Mind

"I think, therefore I am." - Rene Descartes

The philosopher Descartes summed up Western thought in a nutshell with his famous statement. Western modes of thought have convinced us that *we are what we think*. Most of our mental suffering in life comes from the concept that we are our thoughts and feelings. In fact, I would go so far as to say that all of our mental suffering is in the mind, by definition.

But what if we are not our thoughts?

Beginning students of mindfulness often assume that one of the goals of mindful meditation is to stop thinking. This is an oversimplification of the practice of mindful meditation, but let's suppose for a moment that it is true.

Imagine yourself sitting down to have a mindful meditation. You empty your mind and start focusing on your breathing. After a few moments pass, you have a thought. Perhaps it's a thought like, *"Why am I wasting time doing this? I have other things to do!"* 

As soon as you have the thought, you become aware of it, and say to yourself, "Oh no, I had a thought."

So which part of you is it that recognized that you had a thought? It can't be your thoughts that recognized that you had a thought, because your thoughts were, "Why am I wasting time doing this? I have other things to do!"

So the part of you that recognized that you had a thought could not have been your thoughts themselves, because that's the thing that you were recognizing: Your thoughts.

So if the thing that recognizes my thoughts isn't my thoughts, what is it?

In mindfulness, we call this thought-recognizer the *internal observer*. In Mindfulness-Based Ecotherapy, we call the internal observer the *True Self*.

This internal observation by the True Self teaches us that if we are having anxious thoughts and feelings, or depressing thoughts and feelings, or stressful thoughts and feelings, those thoughts and feelings are just that: Thoughts and feelings. They are not good or bad, or true or false, unless we choose to believe that they are. We don't have to identify with them unless we choose to do so.

The True Self is the internal mechanism that allows us to recognize that thoughts and feelings are only thoughts and feelings. They are not who we are unless we decide to let them be who we are. So if I'm having anxious thoughts, I am not an anxious person. I am simply a person who is, for a time, having anxious thoughts. If I'm having depressing thoughts, I am not a depressed person. I'm just a person who is, right now, having depressing thoughts. If I am having cravings, I am not an addict. I'm just a person who is, for the moment, having addiction cravings.

If we so desire, we can engage that internal observer called the True Self for a time to observe and describe thoughts and feelings to ourselves without having to become those thoughts and feelings. This is because we are not our minds. We are something more.

#### 5.1 Thought Streams: The River

Imagine that your thoughts and feelings are like a river. The river is always flowing, ever changing. In this river of the mind, sometimes positive thoughts float to the top, and sometimes negative thoughts float to the top. If we find ourselves in a spot on the river where those negative thoughts are floating to the top, our goal isn't to stop the river by trying to dam it up. If we try to dam up the river, the water will only continue to back up behind the dam until either the dam bursts or the water overflows.

This is what happens when people have panic attacks or "nervous breakdowns." The water behind the dam has no place to go, and it eventually builds up until a catastrophe happens.

Trying to stop negative thoughts and feelings by damming up the river isn't the answer, since it could lead to catastrophe. So how do we deal with such thoughts?

#### What if there was an alternative to trying to stop the river by building a dam across it?

If we find ourselves at a place on the river where those negative thoughts are flowing to the top, we can consciously decide not to drown in the river by choosing instead to get out of the river, sit on the riverbank, and watch those thoughts and feelings flow by.

When we make this choice, the river is still flowing. We haven't tried to dam it up. We're just not swimming in it. From our viewpoint on the banks of the river, we can watch those thoughts and feelings flow by without being carried downstream. Using our powers of observing and describing, we can acknowledge the river's presence without being at the river's mercy.

#### 5.2 Upstream and Downstream Thoughts

In our analogy of the river, the thing that makes it flow from Point A to Point B is the presence of time. The sage Bruce Lee has said, "You can't step twice on the same piece of water." This is because the water is always changing from moment to moment.

Imagine yourself standing in a gently flowing river. This is a river of the mind. Upstream, the past spreads out behind you. Downstream, the river flows into the future. To return to the past would involve wading upstream against the current. To visit the future would require swimming downstream with the tide.

Suppose you tried to wade upstream or swim downstream. Once you got to your new location, the past would still lie behind you upstream relative to where you are now. Likewise, the future would still lie downstream ahead of you.

No matter which direction you move, you will always find yourself right here, right now, in the river.

Imagine yourself turning now to face upstream, towards the past. You already know what lies behind you. There may be rocky shoals and rapids behind you. There may even be high waterfalls and boulders. But the fact that you are standing right now at this place and this time in the river means that you survived the journey. Regardless of what lies behind you on the river, you have made it this far. This means that you are a survivor! You have met the challenges on the river and have gotten to where you are today.

Now turn to face downstream. This part of the river is unknown to you. You haven't ventured there yet. There is no way of knowing whether more rapids lie ahead, or whether there is smooth sailing for the rest of the journey. You might try to make educated guesses as to what the downstream journey might be, based on the parts of the river you have already traveled, but there is no way to know with any certainty whether or not those guesses are correct. Rivers can suddenly change, and if you spend all your time worrying about what lies downstream, you miss the moment in which you find yourself. Worrying too much about what might lie downstream takes energy away from enjoying the pleasant experience of the river here and now.

Even if the worst happens, and we encounter catastrophes downstream, the choice to remain in

#### **Optional Activity: The River**

If you have the opportunity, find a gently flowing river near you. This should be a river where the water isn't flowing too rapidly, and where the water isn't too deep. Remember, safety first! This should be a river you know well, and it's best not to do this activity alone.

Once you have found your river, go out into it. Don't go any deeper than your waist. It's preferable to find a spot on the river where nature surrounds you.

Now stand in the river and do a little mindful breathing. Inhale and exhale deeply for at least three breaths. Ground and center yourself.

Now cultivate an open and accepting attitude towards everything you are experiencing. What do you see? What do you hear? Can you feel the river's currents with your body? Are there pleasant aromas on the breeze? Enjoy the experience of being in the river right here, and right now.

When you feel at peace with your surroundings, take a mental snapshot of all you have experienced here in the river. Mentally record the river in as much detail as possible. When you have done so, you may recall and retrieve this experience the next time you are feeling stressed out.

When you are ready, leave the river and sit on the riverbank while thinking over these questions:

- Once you were grounded and centered, did you find yourself thinking about what lies upstream or what lies downstream, or neither?
- 2. Once you were grounded and centered, did you find your mind wandering to your mental "to do" list of daily activities?
- 3. What was it about the river that made this experience different than your day-to-day life?
- 4. Is there a way to carry this experience with you into your day-to-day life?

the river is still ours. We can, at any time, make the conscious choice to step outside of the river for a while to watch it flow by.

We can't know what lies downstream, but we can prepare ourselves for it. We can't change the river, but we can change ourselves in order to increase the likelihood of a safe journey.

Life is like a river. When we learn to go with the flow, we decrease our chances of running aground.

#### 5.3 Time is an Illusion

By the time you finish reading this sentence, the experience of reading it will lie in the past. At which point does the present become the past? Now? How about now?

How about never?

Where exactly does the past lie, anyway? Once you have finished reading *this* sentence, the only place it will exist is in your memory. This means that all of your past experiences, all of those journeys you have already taken, only exist in what you remember about them. The past is a product of the mind.

Let's turn to the future now.

Without turning the page, do you know what lies ahead in this book? You may have read the table of contents, so you might have a general idea of what is to come, but can you, without turning the page, tell me what the fifth word of the second paragraph on the next page is?

Of course not, because you haven't experienced it yet.

One aspect of crystal ball thinking (see Section 2.3) is that such thinking tries to predict the future. We are quite good at crystal ball thinking. This is because crystal ball thinking helps us to plan for the future. Without a little planning and prediction, we never make any progress. If I don't plan to make the house payment, I may not have a house in the future. If I don't plan to eat today, and the next day, and the next, I might eventually starve to death.

But there is a difference between planning and catastrophizing. Catastrophizing involves focusing our attention only on the bad things that might happen in the future. I sometimes refer to it as *musturbating*, because it often takes the form of phrases like, *"I must do this,"* or *"I must not do this."* 

The difference between planning and catastrophizing is that planning involves setting concrete, measurable goals for the future while catastrophizing often ends in a storm of musterbation. Planning is a way of relieving anxiety, not of causing it. So if you're feeling anxious while planning, you're probably musturbating.

If you find yourself anxious when planning about the future, check to see if you are catastrophizing. Planning for the future is a way of anticipating negative outcomes and preparing for them so they don't catch you unprepared further down the river. It is a way of relieving anxiety by minimizing future catastrophes. When planning for the future, watch out for statements that focus on negative outcomes rather than positive ones. This doesn't mean that you cannot anticipate and plan for negative outcomes. If it did, nobody would ever buy health insurance! What it means is that you're planning for

negative outcomes in order to prevent or guard against them. When discussing possible negative outcomes during planning, it is as a means of having positive outcomes at a later time.

What if we do find ourselves catastrophizing? How do we escape it?

It's called "crystal ball thinking" for a reason. Unless you have a crystal ball, you cannot know the future with any certainty. This can be a scary proposition for people who have experienced catastrophes in the past, but if I find myself anticipating further disasters in the future, that possible future only exists in my mind. It is just as likely that something good might happen in the future. But if I've set my perception filter to only anticipate and look for bad outcomes, will I see a positive opportunity even if it presents itself?

Our perception filters only exist in our minds. The good news is that we are in charge of how those filters are set. We can choose which events in our lives to pay attention to.

The past only exists in memory, and the future is just an educated guess about what may or may not happen further downstream. Both past and future are nothing but products of the mind. We can consciously choose in the now which thoughts and feelings about past or future to give our energy to. When we do so, we are *living in the now*.

When we have anxiety, stress or depression, it is almost inevitably because we are dwelling on the past or on the future. As you read this sentence, are you having any stressful thoughts or feelings? If so, how many of those stressful thoughts or feelings are about what is going on *right now*, as you read this? How many of them are the result of things that happened in the past, or how many may or may not happen in the future?

To dwell on memories of the past, or projections of memory onto the future, is to be trapped by the mind. In the now, we can escape the *mind trap* and make conscious decisions on how much attention to give to those thoughts and memories. When we escape the mind trap, we step outside of time to the now. Here in the now, the past and the future cannot touch us unless we choose to let them.

In the now, we recognize that time is just the mind's way of keeping everything from happening at once. Once we grasp the concept that time is just an illusion, we are free to connect with our True Self.

#### 5.4 Reality and the Now

"Reality is that which, when you stop believing in it, doesn't go away." – Phillip K. Dick

As we discussed in the previous section, the past only exists in memory, and the future is just a projection of our memories. This means that both the past and the future only exist in our memories. The present moment is always becoming the past as we continue to move forward in time, and the future is always becoming the now as we continue to move forward in time.

Is time real? If the past and the future are products of memory and projections of the mind, do they have any real existence outside of this present moment? If so, how? Can a thing exist only in memory? If the past and the future are just imagined experiences created by the mind, then we are free in the now to create different experiences.

If there is any such thing as real time, then it can only exist right here, right now. If there is any such thing as free will, then it too can only exist right here and right now. This is because the past is gone, and the future is not here yet. We cannot travel back in time and exercise our free will about conscious choices in the past, because it no longer exists. Likewise, we cannot travel forward in time to choices that have not presented themselves yet because the future isn't here yet.

But here in the now, we can make choices. Here we may exercise our free will to believe anything we want about the future...or the past. That is because this present moment is all that is real.

#### 5.5 Creating Sacred Space

The original meaning of the word "sacred" was "set apart." A sacred thing is a thing that is set apart from ordinary everyday living. It is a place for quiet contemplation and meditation. Many aboriginal people believed that time and space are not separate. This was and is especially true of sacred spaces. The stone circles in Europe were aligned to mark the passage of time. For the early Europeans time was measured in sacred places. The perception of time is therefore linked to space.



In the observation of many tribal rituals throughout the world, people believed that to enter sacred space was to step outside of time. This is

the essence of living in the now. It is the ability to leave the time stream for a moment. Once inside sacred space, we may embrace the timelessness of being.

From a psychological perspective, setting aside a sacred space allows you to enter that space, step outside of time, and do your own work of contemplating the essence of being. If you have a special place set aside for this activity, and only for this activity, then entering it puts you in a special state of mind. Psychologists call this *situation-specific learning*. If your sacred space becomes associated in your mind with relaxation, meditation and contemplation, then after a while simply entering your sacred space will put you into a meditative state.

If you are fortunate enough to have access to a natural place that calls to you, you may make it your own by placing symbols and signs there that mean something to you. My own sacred space is marked by statuary and wind chimes. The gentle music of the chimes lends itself well to contemplation. When I am at home with the windows open, sometimes the wind blows through the trees, stirring the chimes. When this happens I am instantly reminded of my sacred space and the peace I find there. Even if I am busy working at the computer, the music of the chimes reminds me for a moment of the happy times I have spent in my sacred space in meditation.

If you don't have access to an outdoor place to create your own sacred space, you can create one indoors. Set up a small table somewhere in a corner of your home. Cover it with things that help you to achieve a meditative state. You may use candles, incense, house plants, or pictures of nature scenes or loved ones. You can use anything that might help you to connect with your True Self.

If you're out walking in the woods, you may come upon a place that calls to you. Stop there and meditate for a while. If this place is particularly meaningful for you, you may mark it for others by

making a small pile of stones. This has been a tradition of mine for decades now, and when we do Mindfulness-Based Ecotherapy workshops, students often do this. Coming upon a small pile of stones left by another can be a powerful way to connect yourself to others who have walked the path. It also allows you the opportunity to be in a sacred space that has been enjoyed by others before you.

Whether your sacred space is indoors or outdoors, it can be a useful place for finding your center and connecting with your True Self.

#### 5.6 Being in the Now: Coyote Walk

Mindful meditation is usually pictured as sitting quietly, legs crossed, while focusing on the breath. While this is one way of meditating, it is not the only way. One of the lessons of Mindfulness-Based Ecotherapy is that we may meditate anywhere, at any time. As long as we are living in the now by paying attention to what our senses are telling us in the moment, we can be said to be engaged in mindful meditation.

This means that we may engage in any activity in a mindful way.

A common exercise to perform in a mindful manner is an activity called mindful walking. The basic process of mindful walking is to walk while focusing on the physical sensations of the process of walking by shifting energy from the thinking cycle to the cycle of sensations. What do my leg muscles feel like as I walk? Can I feel my diaphragm as I breathe? What sights do I see as I walk? What do I hear? What aromas are in the air?

The Coyote Walk is a way to practice mindful walking. To practice this technique, first picture how a coyote walks. She places her paws one in front of the other so that she makes as little noise as possible. She experiences here environment largely through her sense of smell, pausing here and there to read her environment before moving on. If she spots something of interest, she stops for a while to investigate. She is open to what her senses tell her, but at the same time she approaches life with a playful attitude.


In coyote lore from native peoples around the world, the coyote represents the Trickster. She is seen as cunning and wise, and willing to use deception as a teaching tool.

The Coyote teaches us how wisdom is the twin of foolishness. In the antics of others, we see our own foolishness and we learn from their mistakes. Coyote teaches through humor and the ability to laugh at life's absurdities and ironies. Coyote strips away the masks we all wear so that we may get to the truth underneath all the fronts that we put on for others and for ourselves.

Coyote energy is reflected in the phrase, "Simplicity is perfection." She teaches us to learn to distinguish what we need from what we want. Coyote won't give us everything we want, but she will lead us to everything we need.

The howl of the coyote stirs something primitive and passionate in our souls, and reminds us to return to the place of the beginning: That childlike sense of wonder and fascination with the beauty of the world.

Coyote is a survivor, and is able to adapt to new situations by learning to bend and flow. The Way of the Coyote is to understand that all things are sacred, yet nothing is sacred. If you have any sacred cows in our life, coyote will be sure to devour them.



Coyote is also a strong protector of family. Coyotes often mate for life, and will fiercely defend mate and cubs. Coyotes will often adopt cubs who have become parentless. They realize that family is not always a matter of blood, but of spirit.

Coyote teaches by becoming a mirror. Coyote's tricks and jokes reflect our own folly back at us until we realize what is happening and learn from it...if we are fortunate enough to realize what is going on. Coyote will continue to hold a mirror up until we learn to see our true ourselves or until we become so angry and frustrated that we lose our way.

Coyote's humor also teaches us that what we do to others, we ultimately do to ourselves. She teaches us we reap what we sow. She teaches us to look for things we may have been avoiding or refusing to acknowledge in our own lives. This sometimes manifests in strange ways. Look at what you criticize the most in others, and see if you have those same characteristics.

Coyotes tend to spend all of their energy caring for others. They would do well to remember to take some time and energy for themselves also. Those who don't understand coyote's ways are often angered or alienated by the mirror because they don't wish to acknowledge what it shows them about themselves. So sometimes the way of the coyote can be a lonely way.

When you are in touch with your own coyote archetype, look closely at ways you may have been giving energy to foolishness. This is especially true in relationships, since we often fool ourselves in relationships, and refuse to see what is plain to everyone else.

Remember that coyote's ultimate goal is not to anger or frustrate, but to teach. In order for coyote to teach, we have to be willing to learn.

To perform the Coyote Walk, first go to an outdoor place, weather permitting, and find a spot where you may walk undisturbed for at least thirty minutes. When you have found your place, stand with your feet about shoulder-width apart. Now ground and center yourself while contemplating the energy in the archetype of the coyote described above. Feel yourself becoming the coyote. Take the coyote energy into yourself and begin to walk, placing one foot in front of the other as quietly as possible. To do this, it may help to visualize a straight line drawn on the ground. Imagine your feet touching that line with every step.

Continue to walk, remaining open to the sensations of your feet as they rise and fall, to the sensations of your breathing, and to all of the information your senses are giving you about the immediate environment. Don't stare at your feet, but instead look around you so that you may experience the environment to the fullest.

When you have completed this exercise, go on to answer the questions on the Coyote Walk worksheet on the next page.

Coyote Walk	page 1 of 2
Name:	Date:
Complete the Coyote Walk exercise from Section 5.6 of the Mindfulness-Babefore answering the questions below:	ased Ecotherapy Workbook
When you took the coyote energy into yourself by getting in touch with your you notice about yourself? Did you feel any differently? If so, how?	r coyote archetype, what did
During your walk, did coyote hold up a mirror to you? If so, what did you se	e in it?
Did you like what you saw in the mirror? If so, describe it. If not, how might	you change it?
Did coyote show you any ways you might be tricking or fooling yourself? If s	so, what were they?

# **Coyote Walk**

page 2 of 2

Name: \_\_\_\_\_ Date: \_\_\_\_\_

Did coyote show you any ways you might be tricking or fooling others? If so, what were they?

Did coyote show you anything you might like to change about yourself? If so, what was it, and how might you change it?

Did the Coyote Walk change your perception of time? If so, how?

Would the Coyote Walk be a useful tool to help you live in the now? If so, how? If not, why not?

#### 5.7 Wherever You Go, There You Are

One of the lessons of coyote is that we cannot escape ourselves. We all have a dark side. We cannot escape this dark side because it is a part of us. Coyote teaches us that if we ignore our darker natures, we will be consumed by our darker natures. But if we are able to acknowledge our darker and more chaotic tendencies, we have taken the first step towards controlling them. When coyote places us before the mirror, it's up to us what to do with what she shows us.

Coyote's lesson is that there is no such thing as a "bad" feeling. What may or may not be "bad" is the behavior that comes after the feeling. By acknowledging our more chaotic feelings we learn that just because we are having feelings, we don't have to act on them. By living in the now, we learn that feelings are just feelings.

Who are you really? Who is this internal observer known as the True Self?

Let's do a thought experiment to discover the nature of this entity. Think about what makes you, you. Right now you are looking at this page through your own eyes. Right now your senses are experiencing the sights, sounds, smells, and other sensations of your immediate environment. You are observing the world through your own perspective. The sum total of everything you have experienced up until this moment is contained within your head.

Now let's suppose it were possible to make an exact clone of you. This clone is your age and has all of your memories and experiences. For all practical purposes this clone is identical to you in every way. Once this clone is created, would you continue to see the world through your own eyes, or would you begin to see the world through the clone's eyes? Where is your point of view? With you or with the clone?

Obviously you would continue to see the world from your own perspective, even though the clone was an exact, identical copy of you.

So what is it that makes you unique? The clone is an exact copy of you in every way except one: The way in which your clone views the world. The clone has his or her own point of view, their own perspective, on the world, just as you have your own.

What does this mean? It means you have your own unique perspective on the world, and that perspective is not a product of blood, bone, sinew, or neurons. Since your clone would be an exact replica of all of your biological and neurological functions, yet you would still see the world from your own head and not your clone's head, this True Self cannot be solely a product of biology and material existence. It is something different. It is something eternal. It is something that is not dependent on time or matter.

It is your own internal observer. It is your own True Self.

#### 5.8 Experiential Avoidance

We're very good at trying to avoid experiences we don't like. If we're depressed or stressed, we often engage in a host of activities designed to help us avoid experiencing those feelings. The problem is that our experiential avoidance tends to make things worse instead of better. We often try to tell

ourselves, "Just don't think about it, and it will go away." This amounts to telling ourselves, "Try to stop having thoughts." The problem is that "trying" is thinking, so trying not to have thoughts is having thoughts.

When this dynamic occurs, we are playing a game without end. If I tell myself to try to stop thinking, and then I'm not able to stop thinking, this adds even more stress to the situation because my strategy was unsuccessful. So I try even harder to stop thinking, and I'm even more unsuccessful at it.

When we tell ourselves to stop thinking or stop feeling, we are attempting to push those thoughts and feelings away, and quite often this attempt to push those thoughts and feelings away is the very thing that makes them stay.

This tendency to try to stop thinking about thoughts and feelings is called *experiential avoidance* because we're trying to avoid the experience of stressful thoughts and feeling like depression or anxiety.

In Mindfulness-Based Ecotherapy, we come to realize that our thoughts and feelings are a part of us, and we therefore don't have to avoid them. But we also don't have to give more energy to them than they are due. When we give them energy by trying not to think or trying not to feel, we are feeding the bad wolf (see section 0.4).

Instead of feeding the bad wolf, we can instead choose to thank it for protecting us and send it on its way. Eventually it will go away on its own. Even if it does not, we have befriended it so that it is no longer a danger.

To explore experiential avoidance, complete the exercise on the next page.

# **Experiential Avoidance**

Name:	Date:	

Think about some of the thoughts and feelings you've tried to get rid of in the past, then answer the following questions:

The thoughts I'd most like to get rid of are:

The feelings I'd most like to get rid of are:

The behaviors I'd most like to get rid of are:

The memories I'd most like to get rid of are:

# **Experiential Avoidance**

Date: \_\_\_\_ Name:

Now that you've created your list, look at the list of strategies below for avoiding experiences. Place a check mark by each strategy you've ever used in an effort to get rid of the thoughts, feelings, behaviors and memories that you listed on the previous page.

- □ Worrying about it
- □ Trying not to think about it
- Trying to distract myself
- □ Staying busy
- □ Finding other things to do
- Dwelling on the past
- □ Catastrophizing about the future
- □ Fantasizing about escaping the situation (e.g. quitting your job, leaving your spouse, etc.)
- □ Imagining revenge
- □ Imagining suicide
- □ Thinking "Life's not fair"
- □ Thinking "I must" or "I must not"
- □ Thinking "I should have" or "I would have" or "I could have"
- Second-guessing past decisions
- □ Anticipating future problems
- □ Blaming myself
- □ Shaming myself
- □ Guilt-tripping myself
- □ Blaming others
- □ Shaming others
- □ Guilt-tripping others
- □ Blaming the world
- □ Substance abuse (alcohol, drugs, etc.)
- Overeating, or not eating, as a method of stress relief
- Addictive behaviors (gambling, worrying, being depressed, "woe is me" pity parties)
- □ Other:

Now ask yourself:

- 1. Did any of these strategies work in the long run?
- 2. Did any of these strategies actually make the things worse instead of better?
- 3. If you were able to live in the "now" of existence, instead of in the mind trap, how many of the things you were trying to get rid of would still be a problem?

Think of one thing from the list that you would like to get rid of Go outside to your own sacred space, ground and center, and just allow yourself to experience the thing you were trying to get rid of. Open yourself completely to the experience in the present moment, without assumptions about the past or expectations about the future. Just be in the now with the thing you were trying to get rid of.

Did this change your experience? By accepting it instead of trying to avoid it, do you look at it in a different way? What did being in your sacred space add to the experience, if anything?

#### 5.9 Befriending the Bad Wolf

Let's revisit the idea of the good wolf vs. the bad wolf. If you need to refresh your memory about the story, return to Section 0.4 and read it again before continuing.

There are things that you are consciously aware of, and there are things that you are not consciously aware of. As you are reading this, you are conscious of the words on the page, but you are probably not consciously aware of your breathing, or your heartbeat, or your kidney



functions, or any of the other automatic processes that happen continually in order to keep your body functioning. These unconscious functions are regulated by a part of your body called the *autonomic nervous system*.

The autonomic nervous system is further divided into two major parts: The *sympathetic nervous system* and the *parasympathetic nervous system*. The sympathetic nervous system is in charge of your fight, flight or freeze responses. It is the part that is activated when you are stressed. When it is triggered your heart rate increases, your blood pressure rises, and your adrenaline starts flowing. It is the "bad wolf" that gets fed when we give in to thought and feeling cycles that produce anxiety or stress.

The parasympathetic nervous system, on the other hand, is responsible for calming you down after the danger has passed. When it is activated, your body stops pumping adrenaline. Your heart and respiration slow down, and tranquility returns. This is the "good wolf" we feed when we dwell on positive thoughts and feelings.

Both parts of the autonomic nervous system are necessary. While it's nice to feel calm and relaxed, there are times when we need to have the adrenaline pumping. If you're being chased by a bear, it's usually not a good time to lie down and take a nap! The sympathetic nervous system protects us by preparing us to either fight or escape from the danger.

So the "bad wolf" of the sympathetic nervous system serves a useful purpose.

The problem is that the bad wolf, or the sympathetic nervous system, evolved long before civilization. Back then the dangers one might face on a day-to-day basis were more of a very real and physical nature. This bad wolf part of us evolved to keep us safe when predators attacked. But now we live in the modern world where the dangers are not so obvious. If the boss yells at me at work, it's highly doubtful that his intention is to tear me to shreds (unless it's in a metaphorical sense, of course), yet the bad wolf of the sympathetic nervous system still gets triggered. This is because it only has three ways it can respond: Fight, flee or freeze. It doesn't know the difference between a metaphorical threat and an actual physical danger. It doesn't know the difference between the boss yelling and a bear growling and charging.

So whether the boss is yelling or a predator is stalking, the sympathetic nervous system has the same response. It's going to gear up to fight, flee for freeze.

The reason for this is that the sympathetic nervous system's job is to protect us. But since it doesn't know the difference between the boss and a predator, its response to both situations is exactly the

same. To further complicate matters, if I try to demand that the bad wolf stop what it's doing, it's going to see me as a threat as well. The more I tell the bad wolf to calm down, stop thinking about it, or to stop feeling, the more threatening I am to the bad wolf. He's just trying to do his job, and I'm trying to stop him.

*Experiential avoidance* is one way we often try to keep the bad wolf from doing his job. If we choose to avoid the messages we're getting from the bad wolf, the bad wolf sees it as a threat, and responds with even more adrenaline in preparation for fighting or fleeing. When this happens, we are feeding the bad wolf.

What if, instead of trying to prevent the bad wolf from doing its job, we turn to it and thank it?

Remember, the bad wolf is just trying to protect us. It doesn't mean us any harm. It's just nature's way of keeping us safe. When the bad wolf of the sympathetic nervous system gets triggered, we can thank him (or her) for doing the job it was designed to do. Next time your bad wolf is triggered, try saying this to yourself, while picturing yourself addressing the bad wolf:

"I hear you. I understand that you are trying to protect me, and I thank you for it, but I am no longer in danger. I release you from your duty. You are free to go now."

You may need to repeat this several times, like a mantra, until the bad wolf returns to a calmer state.

When you thank the bad wolf in his manner, you engage the parasympathetic nervous system's calming power. The bad wolf sees that there is no more danger, and doesn't see you or the situation as a threat any longer. When this happens, the bad wolf feels it has done its job and is free to go.

What does the bad wolf have to do with living in the now?

The only moment that is real, the only moment that you can own, is this present one. You can't own the past, and you can't own the future. The bad wolf is trying to protect you from something that it sees as a danger *in the future*. But here right now, in this present moment, the danger has not yet arrived. Here right now, in this present moment, the past is over and done.

This means that if we are having stressful or depressing thoughts or feelings, those experiences are only happening in the mind. They are only the bad wolf barking, and warning us of what it perceives to be danger. Since those experiences are just thoughts and feelings, and not real dangers, we can choose to sit quietly with them in the present moment, without having to do anything to fix them. In being mode, in the now, we can befriend the bad wolf, heeding its warning without having to give it more attention and energy than it deserves.

#### 5.10 True Self and the Now

When we are able to live in the now of existence, we are able to recognize that we are not our minds. We are something different. All of our upstream thoughts about the past and downstream thoughts about the future are illusions, just as time is an illusion. The only reality we have, the only reality we can experience, is right here in the now, in this present moment.


When we come to this knowledge there is no need to avoid unpleasant thoughts and unpleasant feelings, because we can recognize them as illusory products of the mind trap. When we befriend the

bad wolf of our sympathetic nervous system, it frees us from the need to avoid unpleasant thoughts and unpleasant feelings because we can see them for what they are. They are not malicious or evil processes. They are just the bad wolf trying to protect us from danger.

When we come to the understanding, in the present moment, that thoughts and feelings are just processes of the mind, and not who we are, we are able to live in True Self in the now of existence.

### **Session 6: Centering**

Centering yourself is allowing yourself to get in touch with and be open to your True Self. It is allowing yourself to realize that you are perfect just as you are, even with your imperfections, because those feelings and desires are also a part of who you really are. If you accept your imperfections and integrate them into your way of thinking and feeling about yourself, you will obtain peace of mind, and you will be centered.



#### 6.0 Finding Your Center

*Centering* refers to the process of emptying your mind of any concerns about past problems or future worries. In Mindfulness-Based Ecotherapy centering is a way of preparing yourself for doing deeper meditative work.

In simpler terms, centering is getting in touch with your True Self. In this session we will learn a few centering techniques. These skills lay the groundwork for *connecting*, which will be covered in Session 7.We will focus on one particular method of centering using the Tree of Life Meditation and several exercises using your birth tree.

#### 6.1 Who are You?

Why are you, you? What are the things that make you the person that you are today? Why do inner work in the first place?

Many of us carry a vision of who we would like to be. We also carry a vision of who we perceive ourselves to be at this moment in time. The Humanist Psychologist Carl Rogers called these two visions the *Ideal Self* and the *Perceived Self*. At the times when we do not feel at peace with ourselves because of some anxiety, stress or depression, it is most often due to a conflict between our vision of who we would want to be, and who we actually perceive ourselves to be. In other words, we experience a conflict between the Ideal Self and the Perceived Self.

The act of centering involves striking a balance between the powers of chaos and order in our lives. From this perspective, the Ideal Self represents the power of order, and the Perceived Self represents the power of chaos. The way to strike a balance between these two powers is to introduce a little chaos into the order, or introduce a little order to the chaos.

If conflict and inner turmoil are arising within you because of the gap between your Ideal Self and your Perceived Self, then the way to achieve balance would be to narrow that gap or to close it completely. Suppose for example that your Ideal Self is a person who is organized, punctual and capable of completing multiple tasks at once during the day. On the other hand, your Perceived Self (the person you see yourself as) is not very organized, always late, and incapable of meeting all the goals you set for yourself in a day. The conflict within you has arisen in this case because you have set impossible standards for yourself, yet you feel you should be able to meet those standards anyway. One way to find balance in this situation would be to realize that your Ideal Self doesn't have to be perfectly organized and punctual all the time, thereby allowing a little chaos to enter into the "perfect" order established in your vision of your Ideal Self. Another way to introduce balance is to impose a little

more order upon the chaos of your Perceived Self by taking the time to plan better so that you are more able to meet the schedule set by your Ideal Self.

The ultimate goal of the inner journey that is Mindfulness-Based Ecotherapy is to strike a balance between the Ideal Self (or the life of perfect order) and the Perceived Self (or the life of perfect chaos). The more we learn about our own inner wants, needs and desires, and the reasons for them, the more we will draw closer to achieving the balance of individuation. In short, if we can change our thoughts and feelings, we can change the world. But in order to change our thoughts and feelings, we must first know what those thoughts and feelings are. Centering is a way to learn about your thoughts and feelings so that you may change them if you so desire.

There are many things we may wish to change about ourselves and about the world. We may even be able to change many of them. But there are also things that are beyond our power to change. Those things we cannot change, we must learn to accept. If we do not, then we will be endlessly frustrated by attempting the impossible. Of course, it can be very difficult to tell which things we can change, and which things we cannot. This is where wisdom enters the picture. One purpose of centering is to gain enough inner wisdom to be able to know the difference between the things we can change, and the things we must accept.

Think for a moment about the last time you were anxious or stressed out. Do you remember what caused your anxiety? Did that cause of your worry have something to do with an event that happened in the past, or an event that might happen in the future? Until someone invents a time machine, there is no way to go back and change the past. So worrying about something that happened in the past is counterproductive. Likewise, if you are worrying about something that may or may not happen in the future, you are wasting energy that could be put to better use in the here and now. Unless you have a crystal ball, there's no way of knowing for certain what may happen in the future. By worrying about it, you are expending energy that could be used to prevent the possible future disaster from happening in the first place.

When anxiety arises within us due to conflicts between our Ideal Self and our Perceived Self, we can restore balance and eliminate or reduce that conflict by seeking wisdom through *acceptance* and *change*. If the conflict between our Ideal Self and our Perceived Self has to do with something that happened in the past or something that might happen in the future, then that is something we will have to learn to accept, since it is impossible to change the past, and it is impossible to predict the future with any degree of certainty. The only changes we may make involve things that are happening right now, in the present moment.

Remember, as you set out on the path of making changes in your life, that you cannot change anyone but yourself. If problems arise in your life because of the actions of another person, you cannot force that person to do anything. All you can do is to accept that they are who they are. Knowing this, you may then be able to change yourself so that you can accept others more easily. This acceptance can occur more readily if you learn to let go of the past and the future and focus only on the present moment.

#### 6.2 Which Tree are You?

Do you have a favorite tree? What can your affinity for that particular tree tell you about yourself? What characteristics do you share in common with your tree? In short, which tree are you?

Celtic lore has months named for trees. Because of this, it is possible to create a horoscope based on trees and their characteristics. You don't have to believe in horoscopes or Celtic lore in order to derive benefits from the exercises contained in this section. If you prefer, you may just think of the information below as symbolic or metaphorical.

For this exercise we will be identifying the characteristics of trees and comparing them to the characteristics of humans. In this way we will be using trees as a metaphor in order to center ourselves. This act of centering occurs by comparing our own personal characteristics to the characteristics of a particular tree. Using nature as a metaphor for our own traits, we are able to learn more about ourselves, and therefore center ourselves.

We'll begin by finding your birth month on the tree horoscope.

#### 6.3 The Celtic Tree Alphabet

The Celtic alphabet known as *ogham* consists of three sets of five consonants and one set of five vowels. The traditional variant of this alphabet contains a total of twenty-five letters. Each letter in the ogham alphabet also stands for a tree. The letter 'A' stands for the elm tree, the letter 'B' stands for the birch, the letter 'C' stands for the hazel, and so on.

The Celtic year, unlike our solar year, was a lunar year divided into thirteen months. In his book, *The White Goddess*, Robert Graves speculates that the ancient Celtic months were named after trees. While scholars are dubious of Graves' claim, the tree horoscope has become a part of popular contemporary Celtic lore and mythology.

For our purposes the origins of the tree horoscope are unimportant. We're using it as a metaphor to help us in centering.

A Celtic horoscope can be constructed by determining the properties of the tree in whose month you were born. To begin our centering exercise, first find your birthday in the following list of tree months. The actual dates vary depending on the phases of the moon from year to year. The dates we will be using in the list on the next page will be for 2016. If you are doing this exercise for other years the dates below would only be approximate. If you are reading this book in a year other than 2016, you would calculate your birth month by starting at the first full moon after the winter solstice. The time between this full moon and the next would be the Birch month. The time between the full moon ending the Birch month and the next full moon would be the Rowan moon, and so forth.

Use the chart on the next page to help you determine your birth tree. Since the calendar below is based on the year 2016, the months are approximate. If you would like a more accurate determination of your birth tree, you may use the calculator at http://www.whats-your-sign.com/celtic-tree-astrology.html

## **Celtic Lunar Months for 2016**

Ogham Name in Gaelic	Tree Month Name	Dates for 2016
Beth	Birch Moon	December 26 - January 22
Luis	Rowan Moon	January 23 – February 21
Nion	Ash Moon	February 22 – March 22
Fearn	Alder Moon	March 23 – April 21
Saille	Willow Moon	April 22 – May 20
Huath	Hawthorn Moon	May 21 – June 19
Duir	Oak Moon	June 20 – July 18
Tinne	Holly Moon	July 19 – August 17
Coll	Hazel Moon	August 18 – September 15
Muin	Blackberry Moon	September 16 – October 15
Gort	Ivy Moon	October 16 – November 13
Ngetal	Reed Moon	November 14 – December 12
Ruis	Elder Moon	December 13 – January 12

Once you've found your Celtic birth month from the list above, identify the ogham letter associated with it. For example, if your birthday is December 13, your birth moon would be the Elder Moon, your birth tree would be the elder tree, and the ogham letter associated with your birth moon would be 'ruis.'

Now go on to the Celtic Tree Horoscope in the next section and identify the characteristics of your birth tree.

### 6.4 The Celtic Tree Horoscope

- **Beth** (BEH) represents the birch tree. The whitish color of the birch represents purity and determination. Birch people are persistent and loyal. They make good leaders, but they sometimes hide their feelings.
- Luis (LWEESH) represents the rowan tree. The rowan, or mountain ash, thrives in less than perfect conditions. This tree is a protector tree that guards against negative influences. It is also a powerful healer. Rune sticks were cut from rowan trees. Rowan people are creative and artistic

- **Nion** (NEE-uhn), the ash tree, is a loner, but it is far-reaching. Its branches and roots span the past, present and future. It represents prosperity. If you are an ash, you are spontaneous, curious, and often humorous. You are the life of the party, but you can be moody.
- **Fearn** (FAIR-n), the common alder is usually found along lowland rivers. Alder people are very spiritual and full of energy. They are usually outgoing and creative. They are also very affectionate, but can be fierce and stubborn at times.
- **Saille** (SAHL-yuh), the willow, loves the water. This tree represents feminine power and rules over romantic love, fertility and sex. Willows have good memories, but can be moody. Willows are unique. They stand out in a crowd, and are very strong-willed.
- **Huath** (HOO-ah) is represented by the hawthorn. The hawthorn is also a feminine energy. It represents peace and prosperity, and is associated with the goddess of the home and hearth. Hawthorns are creative, charming, and self-confident, but can be impatient and quick-tempered.
- **Duir** (DOO-r) is represented by the oak. It grows in the lowland forests, and can reach a height of 150 feet and age of 800 years. The oak is the King of the forest, and the word 'Druid' probably came from the Gaelic word for 'oak.' It is a powerful masculine energy. Oaks are survivors. They know how to endure. They are natural leaders who are self-confident, reliable and practical, but sometimes their self-confidence can lead them to act selfishly.
- **Tinne** (CHIN-yuh) is the holly. It is an evergreen of masculine energy. Hollies are practical, logical, and very right-brained. They love to figure things out and plan step-by-step. Purity, single-mindedness of purpose, and inner strength are Holly's traits. Hollies are self-confident, but they are very sensitive to personal criticism.
- **Coll** (CULL), the hazel, is used for introspection and meditation. Hazel people are introverted, quiet, and artistic. In spite of their calm exteriors, they can often be radicals, fighting for social change behind the scenes. Their inner eye sees much. This is their gift, but if not moderated it can lead them to be extremely critical of others.
- **Muin** (MUHN) is the blackberry, associated with pleasure, fertility and hedonism. Its berries can be made into wine. Blackberries are very good in social situations, and are natural directors and teachers. They can however also be very self-critical. They are peacemakers but they can occasional be insensitive to the needs of others.
- **Gort** (GORT), the ivy, survives in all weather conditions, and knows how to endure. A member of the ginseng family, the ivy is tough and strong. It is associated with healing. Ivy people tend to be restless. They are natural peacemakers, who like to consider all the options before acting. They can be timid, and on occasion manipulative.
- **Ngetal** (NYEH-tl), the reed is thin and fragile, and is related to matters of marriage, romantic love, and family. The spirit of the reed is male, but it is a softer male power. Reed people are complex and courageous, but they can also be stubborn and impulsive. They are fiercely loyal, but they can also be extremely jealous.
- **Ruis** (RWEESH) is the elder. Elderberries are used for jams and wine. It is associated with the power of life and death. Elders are spontaneous and open-minded. They hate routines and prefer to be self-sufficient. This tendency can sometimes lead to a lack of good judgment on their part.

#### 6.5 Your Birth Tree

Now that you've read the characteristics of your birth tree, do you agree or disagree? If you disagree with what the Celtic Tree Horoscope says about your birth tree, look over the list again and see if another tree better describes you. Perhaps you disagree with some of the characteristics, but not all of them. If there were positive characteristics associated with your birth tree that you disagreed with, are they characteristics that you would like to possess? How many of the characteristics of your birth tree match your own picture of your True Self?

We'll come back to the characteristics of your birth tree later. For now, just remember your birth tree. If it was totally out of character for you, pick one that more closely matches your own personal characteristics.

Now that you've selected a tree, can you identify it if you saw one in the woods? If not, search online or use a field guide to learn to identify your tree. If you have a park or forest nearby, try to find your tree somewhere outdoors. It should be a location where you may meditate undisturbed for at least ten minutes. If you don't have access to your own tree, you may do the meditation outdoors under any tree available. If you don't have access to any trees, or if



the weather isn't conducive to outdoor meditation, you may also do the meditation indoors. Picture yourself sitting under your tree as you do the meditation. Remember, we're reaching into the power of the unconscious mind, and activating our own personal tree archetypes during this meditation.

### 6.6 Tree of Life Meditation

Begin this meditation by finding a comfortable place, preferably outdoors. If you have identified your birth tree, and such a tree is nearby, sit comfortably underneath it (weather permitting, of course), with your back resting against the tree. If you must do this meditation indoors, sit comfortably in a quiet area where you may be undisturbed for the duration of the meditation.

You may read the directions below step-by-step as you perform the meditation. Alternately you may wish to record yourself reading the steps out loud, then play back the recording as you perform the meditation. If you have a trusted friend with a calming voice, you might also ask them to guide you through the meditation by reading the points below.

- Before beginning this meditation, center yourself by emptying your mind of all distractions.
- Start with a few cleansing breaths.
- Begin the Tree of Life meditation by thinking of a color that gives you peace and serenity. This should be a color that brings you happiness, joy, and relaxation.
- Now visualize a small sphere of light in this color, radiating from your solar plexus, just above your navel.
- Picture this light flowing downward, out of the tip of your spine, into the earth below you. See it branching off like the roots of a tree, drawing strength and energy from the earth. With each breath, you are drawing more energy out of the earth.

- Your spine is becoming the trunk of a tree: The Tree of Life. Feel the energy rising from the ground to become part of your being. This is called 'grounding,' and is the beginning of any meditation.
- Feel the energy rise through the trunk of your spine into the crown of your head. See the energy as colored light, bursting forth from the top of your head.
- The light energy emerging from your head is branching off in all directions, reaching out to touch the heavens above with each exhaled breath.
- Watch the energy rise far above you, like the branches and leaves of the Tree of Life.
- How far does your energy reach? Can you reach the stars? See the light energy flowing within you, uniting the realms of earth and sky. Feel yourself becoming a part of all that is. You are merging with the life force of all existence.
- When you feel you have reached Unity with the Tree of Life, meditate on these questions:
  - How am I like all that exists?
  - How am I different?
  - How can I be more at peace with all that is?
  - What teachings do my senses give to me?
  - What teachings do my dreams give to me?
  - How closely do my dreams match my reality?
  - Can I bring my reality into closer harmony with my dreams? How?
- To close this meditation, note any insights you have gained.
- Now see the roots and branches of energy slowly returning to the center of your being. The energy of the life force is not leaving you, it is simply concentrating itself into the center of your being.
- When you have returned to this world, open your eyes, and take with you the lessons you have learned today from the Tree of Life.

•

After completing the Tree of Life meditation, go on to the exercise on the next page, *Reflections on the Tree of Life Meditation.* 

## **Reflections on the Tree of Life Meditation**

Name: \_\_\_\_\_ Date: \_\_\_\_\_

During the Tree of Life meditation you were asked to reflect on how you are like all that exists. Which of the answers to that question are also personal truths from your own True Self? Answer below:

The meditation also asked you to describe how you are different from all that exists. Are any of these differences barriers to living in your True Self? How?

The meditation asked you to think about how you can I be more at peace with all that exists. Did your answers to this question reflect any of your own personal core values?

The meditation asked you to reflect on the teachings your senses give to you. Did one sense seem to predominate over all the others? Which one? What teachings did you learn from that particular sense?

## **Reflections on the Tree of Life Meditation**

Name: Date:

The meditation asked you to reflect on which teachings your dreams give to you. What do these teaching have in common with your own personal truths? What teachings from your dreams are different from your own personal truths?

The meditation asked you to reflect on how closely your dreams match your reality. Would you like your dreams to become more real? If so, why? If not, why not?

Did you learn anything from your birth tree while doing this meditation? If so, describe what you learned below:

#### 6.7 Getting to Know Your Tree

To begin exploring the wealth of knowledge to be gained from the trees and plants, you will start by selecting a tree to spend some time with. This tree can be your birth tree, or any tree that you feel drawn to. This should be a tree with which you have a strong relationship. If you have not yet developed a relationship with a tree, go out into the woods, preferably in the spring of the year, and select one that seems to call to you. Spend some time cultivating a relationship with that tree. Sit under its branches in the shade while meditating. Study its leaves, its branches, its roots, and its bark. Research folklore associated with your tree. Are there any medicinal uses for your tree? Does your tree have any practical uses? What might you make out of its wood? What might you use its leaves, bark, roots and fruit for? How is your tree like you? How is it different? What strengths does your tree have, that you might find lacking in yourself? What strengths do you possess that your tree does not? What can you learn about yourself from studying your tree?

As you learn about your tree, don't forget to bring it gifts from time to time. Talk to your tree, and listen for a reply. Don't expect answers in words; listen with your heart and spirit. Spend the time learning from your tree and befriending it. Watch how it changes from season to season. Know its moods and its habits. Know its needs and its gifts. Become an expert on your tree.

At first it may seem odd to think of trees as having moods, but as you come to know your tree, it may not seem so odd at all. As you spend time with your tree, learning its moods will become almost second nature to you.

### **Optional Activity: Your Birth Tree**

Because this activity takes an entire year, it is usually outside of the scope of the 12-week Mindfulness-Based Ecotherapy seminars, so you may wish to do this on your own.

Once you have identified your birth tree, you may wish to develop a deeper relationship with it. The best way to do this is to befriend your tree for at least a year. By doing so you will have observed your tree in all seasons. You will have experienced all of its manifestations throughout the year.

If you choose to do this, you may wish to keep a Birth Tree Journal. You may write any of your observations about your birth tree in this journal. You may also use it to record any lore, songs, or poetry about your tree. If your tree bears leaves, you might press them and place them in your journal, one for each season.

You may also take photographs of your tree from time to time, and watch as it grows.

Notice that from time to time, trees shed their leaves. Branches fall off. New growths of leaves or flowers or fruit begin. Trees are everchanging. They are a reminder that we are always changing and growing too. Just because on occasion our own leaves fall off and our own branches may need an occasional pruning, that doesn't mean that new growth won't come in the spring.

As you and your tree change together, it can help you to find your own roots, your own branches, and your own center.

To begin understanding how to learn a tree's feelings, think about how you observe the feelings of your friends and family. A subtle change of posture, or a slight change of facial expression, and you can tell when your romantic partner is feeling a bit down. Likewise, the more you know your tree, the more you will become sensitive to its moods.

Explore your tree with your senses. Taste its fruit. Smell its blossoms. Touch its bark. Does its scent change with the seasons? Does its bark feel different in the morning than it does in the evening? Can you tell by taste when the fruit is ripe for the picking? The more time you spend with your tree, the more you will become attuned to how these changes manifest.

When you truly come to know your tree, you will see that it can predict the weather by the way its leaves orient themselves. You will be able to know when your tree is about to bear fruit, when its leaves will begin to shed, and when the seasons are about to change. When you begin to understand the ways of your tree, you can take energy from your tree when you need it, and you can give energy to your tree when it needs you.

#### 6.8 The Tree at the Center

"Man did not weave the web of life - he is merely a strand in it. Whatever he does to the web, he does to himself."- attributed to Chief Seattle, 1854

How old are you? How long have you lived? What does age mean, really? In the beginning, the Universe was nothing but hydrogen. Then came the first stars, which exploded and made the elements. These elements congealed into planets, and eventually into animals, then humans. The body you inhabit now is made of star dust. The atoms in your body witnessed the explosion of the Big Bang. The elements of which you are made are billions of years old. You are as old as the stars. You have been here since the beginning of the Universe.

Your body is about 70% water. Some of your body's water was once dew on the first grasses that grew on the Earth. A dinosaur once drank the water that is now contained within you. Some of the water that makes up your body once flowed past the Sphinx in the Nile River. It once quenched a lion's thirst in the deserts of Africa. Your water has been mammal, fish, and fowl. It has known what it is like to be an insect, and a king. It has been a tiny raindrop and a mighty ocean.

The atoms that make up your body once slept at the heart of a star. Some of your atoms have been reptiles and amphibians. Others have been great eagles or majestic beasts. Still other atoms have dwelt within the trees of the forest before becoming you. The collection of atoms called 'you' is as old as the Universe.

Visualize your life as a timeline. Each choice you make on that line redefines who you are. With each choice, you create two paths: One path in which you made the choice and one path in which you didn't make the choice. All of our choices along the line of our lives branch out behind us like the twigs of a tree. Each node where a choice was made is a node where fruit can grow, or where fruit can wither and die.



Picture the line of your life as the trunk of a tree. This is the tree at the

center of your life. As you look at the tree which is your life, note that its roots disappear into the ground, out of sight. These roots have branches too. These branches are the choices you made in the past that brought you to this life, here and now. In your mind's eye, follow those roots. See how they intertwine with the roots of other trees in the forest. Can you tell where your tree ends and where another begins?

Now follow the branches of the tree that is you. Note how they mingle with the other branches of the forest. Can you tell where your branches end and other trees begin? How many trees are there, really? Could it be that they are all one? Is one tree really separate from another, or are we all part of the same Tree at the Center?

If we are all connected to everything and everyone around us, how can we ever be separate? From this perspective, learning is just the process of rediscovering what we already know. We already have the knowledge within us; we simply have to remember how to access it. Let nature be your guide, and then you will remember how to learn what you already know, deep within yourself.

#### 6.9 Lessons from the Tree of Life

As you spend more time with your tree, you may come to find that as you learn about it, you learn about yourself. Trees are centered and grounded. The more time you spend with your tree, the more you will find yourself grounded and centered as well. In the Tree of Life meditation you pictured your energy descending, root-like, deeply into the earth. As you progress through the lessons of Mindfulness-Based Ecotherapy you may likewise find your attention and consciousness becoming more and more rooted in the soil of your True Self. This centering in your true identity is the ultimate lesson from the Tree of Life. When you have learned it, you will always be able to find your center.

## **Session 7: Connecting**

Suppose you could take all the spiritual paths practiced worldwide, put them into a cauldron, and boil them down to their essence. What would remain? I believe that the common thread to all spiritual practices is a feeling of connection. In this sense, spirituality means connection to others, or connection to the divine, or simply connection to nature and to ourselves. In short: spirituality is connectedness. If you think back on the spiritual experiences you've had in your lifetime, do recall feeling connected on some level? Many describe spiritual experiences as a sense of oneness. Oneness implies connection to something outside ourselves. In this sense, even an agnostic or an atheist could achieve spirituality through connection.



#### 7.0 Spirituality

Most people on Earth practice some sort of spirituality. Obviously, spirituality must be pretty important to people. This is probably because there are some obvious benefits to having a spiritual practice. Studies tend to back this up (Benson, 1996). What the Benson's study shows is that the type of spirituality that people practice doesn't really matter. That is, the benefits of following a spiritual path (as opposed to a religion) aren't specific to the spiritual path you follow. No matter the path, the rewards are the same. Some of these rewards include relief from depression and anxiety, higher self-esteem, stress reduction, and higher self-efficacy.

Since the particular type of spirituality is secondary to the benefits gained (in other words, since all spiritual paths lead to a better quality of life for those who practice them properly), what is it about spirituality that allows it to work its magic?

I have my own theory about this. Suppose you could take all the spiritual paths practiced worldwide, put them into a cauldron, and boil them down to their essence. What would remain? I believe that the common thread to all spiritual practices is a feeling of connection. This is a feeling of connection to others, or connection to the divine, or simply connection to nature and to ourselves. In short, spirituality is simply the ability to connect.

If you think back on the spiritual experiences you've had in your lifetime, do recall feeling connected on some level? Many describe spiritual experiences as a sense of 'oneness.' Oneness implies connection to something outside ourselves. This connection could be to other people, to nature, to the Universe, to our own personal concept of God, or even to our own True Selves. In this sense, even an agnostic or an atheist could achieve spirituality through connection. Think for a moment about what being connected means to you, then go on to the next page and answer the questions in the *What Connection Means to Me* exercise.

# What Connection Means to Me

Name:	Date:
Answer the following questions. Try to be as speci	fic as possible in your answers:
When I feel connected in a spiritual sense, I am	
When I feel connected, my thoughts are	
When I feel connected, my feelings are	
When I feel connected, my body is	
When I feel connected, my spirit is	

#### 7.1 Reconnecting

Sometimes these spiritual experiences are described as *reconnecting*. The idea of reconnecting implies that we are connecting again to something that we somehow became disconnected with in the first place. How we became disconnected isn't really as important as finding out how to reconnect ourselves. If there are barriers between ourselves and the things we wish to be connected to, we have the ability to remove those barriers. Mindfulness-Based Ecotherapy allows connectedness by eliminating the barriers that keep us separate from our concept of the divine, from each other, and from our true selves.

So the way to have truly meaningful spiritual experiences is to remove those things that keep us from connecting.

Take some time right now to think about the things that keep you from feeling connected. Make a list on the next page. Complete the exercise on the next page before reading any further.

# Things that Keep Me from Feeling Connected

Name:	Date:

Write down things that keep you from feeling connected to others, to nature, to the divine, and to your own True Self. Try to think of at least three.

1.	
2.	
3.	
4.	
5.	
6.	
7.	
8.	
9.	
10.	
11.	
12.	
13.	
14.	
15.	
16.	
17.	
18.	
19.	
20.	

Now that you've completed your list, look at it again. Of all the things you've listed, how many of those things on your list have to do with barriers within yourself? How many of them have to do with other people? How many of them have to do with your circumstances or the environment in which you live?

What would it take to remove those barriers? Remember, you can't change others, you can only change yourself. So focus on things that would involve activities and actions that are within your power to change about yourself. For example, you may have a person in your life who has a wonderful talent for making you angry. This anger keeps you from feeling connected to this person. Since you can't change the other person, is there something you could change about yourself that would make dealing with this person easier and less stressful?

Brainstorm a number of solutions to removing the barriers you've listed above. If the answers are too difficult for now, don't be discouraged. Set this list aside and come back to it when you've completed this entire section of the handbook.

#### 7.2 Faces and Masks

Now that we've thought a bit about the barriers to connectedness we find in our own lives, how do we go about changing those barriers so that we can achieve connection?

Think for a moment about the different faces we wear each day. If you're interacting with people at work, do they see the same person that your family sees, or do you wear a different face in work situations? When you're at school, do you interact with people in the same way that you would interact with someone on a date? If you are at church, mosque, or temple, do you act in the same way you would act if you were out for a night on the town?



If you're like most people, you probably have different masks that you wear for different social situations.

Now think back on your list above. Are there any people on your list who prevent you from feeling connected?

Think about those people for a moment. Be totally honest with yourself. Do you think that those people act the same way in all social situations, or do they wear masks as well? Pick out one individual with whom you have difficulty feeling connected. Think of the mask they wear that seems to act as a barrier to your ability to connect with them. How much of that mask is their natural inclination, and how much of it is their response to the mask that you wear when you are with them?

This is not to say that you are responsible for the rude or reprehensible behavior of others. Each individual is responsible for his or her own behavior. The idea here is to evaluate your own responses to such behavior. Is there anything you can change that might make it easier to connect with them? If so, try it and see if their behavior improves. If, after changing the way you respond, you still find the person difficult to connect with, or even to be around, then you've done all you can do to correct the situation. At that point, your part in the problem is over and done with, and you will have to practice mindful acceptance. If you've done everything you can to try to get along with a difficult person, and

they're still being difficult, then this is usually a good indication that the problem lies with the other person and not with yourself.

With this idea in mind, you can also try to see beyond the mask that the other person is wearing. Masks are often worn to hide a person's true identity. Is the other person trying to hide something? Could it be that they wear the mask out of fear of letting someone see who they really are? What could you do to help them change their mask? Even if you can't get them to put on a different face with you or with others, you may come to understand that their mask hides a deep hurt, and their mask is their way of protecting themselves from further hurt.

What sort of mask do you wear with the world? What sort of mask would you like to wear? If your True Self were a mask, what would it look like? Go on to the *Faces and Masks* exercise on the next page to find out.

## Faces and Masks Exercise

Name:

Date:

We all have different faces (masks) that we present to others. These masks sometimes change depending on the person and/or the situation. The psychoanalyst Carl Jung called these masks the *persona*. Persona is Latin for "mask." In ancient Rome actors often wore masks that portrayed the characters they were playing.

We all have characters, or masks, that we like to put on from time to time. For this exercise, we're going to create a mask for the character of your own True Self.

To begin this exercise, meditate for a while on the nature and character of your own True Self. The True Self, for the purposes of this exercise, is the person you are if you are living up to your own highest aspirations for yourself.

When you have a good image of your own True Self in mind, answer the following questions before going on to the next page:

What is the nature of your True Self? Are you a lover, a warrior, a sage, a teacher, a trickster, a peacemaker, or something else? What word best describes who you are?

What are the elements of nature that might reflect the nature of your own True Self? Are you patient like a mountain? Strong like an oak? Wise like an owl? Playful like a coyote? What elements of nature best describe who you are?

How might these elements of nature assist you in finding your True Self? When you create your mask, how might you incorporate these elements into its design?

## Faces and Masks Exercise

Name: \_\_\_\_\_ Date: \_\_\_\_\_

### **CREATING YOUR MASK**

Now that you have a good idea of which elements to incorporate into your mask, gather the materials to make it. Try to focus on natural materials as much as possible, using wood, feathers, twigs, leaves, leather, etc. Many Native American tribes used dried gourds for this purpose.

When you create your mask, hold the idea in mind that it is a representation of your True Self; the person you are in the process of becoming. As such, when finished the mask should tell your own story in such a way that anyone looking at it would have a good idea of who you are.

When you have finished constructing your mask, go on to the next section of this worksheet and answer the questions below. Do not attempt to answer these questions until you have completed your mask. It may help, when answering the questions below, to meditate or take a walk in the woods first.

### **REFLECTIONS ON THE 'TRUE SELF' MASK**

Now that you have completed your mask, what did the exercise teach you about your own body and how you relate to it? Be as specific as possible when answering.

Now that you have completed your mask, what did the exercise teach you about the way you think about your True Self? Be as specific as possible when answering.

## **Faces and Masks Exercise**

Name: \_\_\_\_\_

Date:

Now that you have completed your mask, what did the exercise teach you about your passions? About what you really care about, and what gives your life meaning? Be as specific as possible when answering.

Now that you have completed your mask, what did the exercise teach you about your own spiritual development? Be as specific as possible when answering.

Imagine an archaeologist digs up your mask a thousand years in the future. What might this archaeologist conclude about the person who wore it? Would the mask be a good representation of who you are? Be as specific as possible when answering.

#### 7.3 Connecting

Go back to your list of barriers to connectedness. Keeping crystal ball thinking in mind, how many of those barriers having to do with other people could you transform or even eliminate if you throw away your crystal ball? If you can dissolve those barriers by eliminating your own crystal ball thinking, would that help you to connect?

Maybe there are people on your list who will still present barriers, even if you throw away your crystal ball. If this is the case, and you've done everything you can imagine to eliminate your own barriers, then the time has come to make a choice. Consider why it is important to you to connect to this person, and whether or not the effort is worth it if they're not willing to reciprocate. Consider all the positives and negatives before making a decision. Once you are certain you have considered all the options, then make your decision, and make your decision final.

Perhaps it's not a person that is helping to create a barrier to your connectedness. Perhaps it's a place, or a situation, or even yourself. The way to eliminate the barriers in this instance is to try to decide why a connection is important in the first place. Remember that connection in this sense is a spiritual sort of connection; what C.G. Jung called the *numinous*. Such a connection is a transcendent experience; one that changes the way you see things, and changes the way you view your place in the world. It is a deep, spiritual sense of belonging.

Think about the ways you'd like to feel connected in this context. Are there already ways in your life where you feel this connection? What is different about these connections? Evaluate the ways that you feel disconnected, and consider what would be different if you were not so disconnected.

One of the values of ecotherapy is that nature gives us something to be connected to. It's a safe place to practice our connection skills. For example, do you have a pet? Do you feel connected to your pet? Have you ever had an argument with your pet that led you to feel disconnected? Think about these questions as you read the following:

- Has your pet ever started an argument with you?
- Does your pet ever talk back?
- Does your pet ever disagree with you in a conversation?
- Has your pet ever asked you for your car keys?
- Has your pet ever dumped you for another human?
- Has your pet ever asked you for a loan?
- Has any pet borrowed your tools and then not returned them?
- Did your pet ever ask you if you wanted him to guard your property?
- Has a pet ever done any of the thousand things that humans have done to disappoint you?

It may be argued that pets are incapable of rational thought, but humans have also, on occasion, displayed a talent for irrational thinking. What pets are capable of is unconditional acceptance. Because of this ability, animals are the ideal subjects with which to practice connecting.

Likewise, the forest, the wilderness, even a garden, has no agenda and nothing to gain by withholding connections. A garden will not throw up any barriers to connection. This means that nature is the ideal environment for practicing connectivity skills. Think for a moment about those experiences of connection that would help you to gain a spiritual quality to your day-to-day living, then go on to complete the exercise on the next page.

# Ways I'd Like to Feel Connected

Name:

Date: \_\_\_\_\_

Go back to your list of *Things That Keep Me from Feeling Connected.* For all of those things on your list that act as barriers to connection, there are also things that you would like to be connected to, but are not. List the things you'd like to be connected to below. Keep the focus on things that would foster a spiritual connection of unconditional acceptance, love, and security. The things on this list can be things from the previous list, or entirely new things, or people. Try to think of at least three:

1.	
2.	
3.	
4.	
5.	
6.	
7.	
8.	
9.	
10.	
11.	
12.	
13.	
14.	
15.	
16.	
17.	
18.	
19.	
20.	

Now look at the list above. How many of the things you listed are people? How many are places? How many are things? For each item on the list, ask yourself if there was ever a time when you felt connected, but somehow the connection was lost. If this is the case, what happened? What changed? Did the person, place or thing change, or did you?

If there are things on your list with which you've never felt a connection, but would like to, ask yourself if there's a similar circumstance in which you did feel a connection to something or someone else. Could that connectedness translate over to the item on your list? How?

Finally, ask yourself why a sense of connection with the items on the list is important to you in order to achieve a spiritual experience. Dig really deep, and be specific. Could you achieve a spiritual connection in some other way with something or someone else besides what you listed?

#### 7.4 Connecting with Nature: A Great Place to Start

Look again at your list from the previous exercise. For the time being, eliminate any connections that have to do with people. Human relationships are complex and sometimes demanding, so we're going to start with something a bit easier. That something is nature. Since nature is usually non-threatening (unless you find yourself in a jungle or an African savannah teeming with hungry lions!), it's a great place to start forming spiritual connections.

What ways could you feel more connected to nature? Think back on times in your past when you felt that connection. Perhaps it was a fishing trip, or a nature hike, or a camping trip. Maybe you felt connected while skiing or skydiving or canoeing. If there was ever a time when you felt at peace with yourself and your surroundings, look back on it and ask yourself how you could recapture that experience. What was different about it? Where were you? What were you doing?

You may not live in an area where you can go out into the woods every day, but studies have shown that even having a few houseplants or listening to recordings of nature sounds can have a calming and soothing effect. So even if you can't go on a three-mile nature hike every day, you can find some ways to bring more nature into your immediate surroundings.

#### 7.5 How Important is Connectivity?

We all need to feel connected to someone or something outside ourselves. Not only is such a connection a means of developing emotional security, but it is also necessary for physical health and even for proper brain development. Ongoing studies with feral children (children who are raised with extreme neglect; i.e., with little or no opportunity to connect with other human beings) continue to demonstrate the extremely detrimental effects such a lack of connection can produce.

MRI scans of feral children, when compared to children who were raised in loving families, show marked differences. Children raised in situations in which they have been deprived of human contact show remarkable deficits in development of many critical areas of the brain, including the areas responsible for emotional regulation, good judgment, self-control and concentration. Such studies with feral children demonstrate that humans need connections with other humans in order to develop properly. So connectivity is very important!

#### 7.6 Mindful Connecting

Mindfulness-Based Ecotherapy is all about connecting; to ourselves, to each other, and to nature. Likewise, relationships are all about connecting to others. One way to connect with others is to eliminate any barriers to connection that may have grown up over time as the relationship progresses. We all have our own little escapes from connection.

When I counsel couples, I advise them to spend time alone together, working on their relationship. Sometimes I get couples who plan dates together, and when they return, I asked them what they did. Some common responses to this question include: *"We went to a movie,"* or, *"We watched television together,"* or *"We went out to dinner with another couple."* When I question further, I discover that although technically they spent time together, that time was not used in connecting with each other. Instead, they spent the time engaging in various behaviors to avoid that connection.

In the example with the couple going out to dinner with another couple, the guys talked about golf, and the ladies talked about the latest books they'd read. The couple in question spent a total of about five minutes the entire evening actually talking to each other, and most of that conversation revolved around their choices for dinner. Likewise, in the movie and television examples, the couples did spend time together, but their attention was focused on the television and the movie, and not on each other.

If your intention is to connect to your partner for the purpose of building a stronger, more meaningful relationship, then focusing on the television or your golf score or your neighbors is an escape from building that connection.

One of the ways we build connection is through communication; sharing our thoughts, feelings, and needs with each other. This doesn't necessarily mean that all communication has to consist of talking about things. About 70% of communication is non-verbal. A gentle caress or a kiss on the cheek can communicate volumes.

Mindfulness is shifting out of doing mode and into being mode. This means that to connect with your partner, you don't have to do anything but to be together. Explore the idea of simply being together, without having to do anything. No movies, no dinners, and perhaps not even any conversation. Just enjoy each other's company. The ultimate non-verbal message in connecting to each other is: *"I'm here for you. I understand you. I care about you."* You don't need words to communicate this message to each other. Try it sometime and see how it improves your opportunities to connect.

#### 7.7 Mindfulness-Based Ecotherapy and Connecting

How does Mindfulness-Based Ecotherapy fit into the idea of connection?

Pause for a moment and picture you and your partner in a romantic outdoor setting, far away from any distractions. You may picture yourselves hiking through the woods, or picnicking on the beach. Now think about the ways you escape connecting with each other, and ask yourselves how many of those ways would still be there if you were both outdoors in the setting you've just pictured.

For example, your partner may have listed *"watching television"* as one of their escapes. If you're picturing you and your partner sitting on the beach, would watching television even be an issue?

On the other hand, your partner may have listed, *"ignoring you"* as one of their escapes. If you were picnicking on the beach, it might still be possible for your partner to ignore you. If that's the case, you'll have to dig a little more deeply. You can talk about it together and decide together if it would still be an issue in a romantic outdoor setting.

Go over the ways you and your partner escape connecting with each other. How many of them have to do with things that occur in indoor settings? How many of them have to do with things that occur in outdoor settings? If you're like most people, most of your escapes potentially take place in indoor environments where there are things like television, Facebook, and housework. If so, you can see that one way of connecting, without potential distractions or escapes, is to go outdoors and spend time together.

Now go back to your *Things That Keep Me from Feeling Connected* list. Have they changed? Find the top thing from your list that is currently keeping you from feeling connected to your True Self. Hold that barrier to connection in your mind for a moment. We're going to take a closer look at it by going inside.

Before going any further, think about your number one barrier to connecting with your True Self, and answer the following questions:

- What is the exact nature of this barrier? Physical or mental?
- Is this barrier to connection a permanent barrier, or a temporary one?
- Is this barrier to connection a pervasive one, or a situation-specific one?
- Is this barrier to connection a personal one, or something external to you?
- Is it something you can change, or is it something you have to accept?
- Is it something you have control over?
- Is it something you can rephrase in order to turn it into a personal truth?

Now visualize yourself drawing a circle around this barrier to connection in your own mind.

Allow yourself to move from Doing Mode into Being Mode. Simply observe what's going on inside of this imaginary circle you've drawn around your barrier to connection. Are you able to pinpoint anything about your number one barrier to connecting with your True Self? Did you discover anything that might help you to remove it or to change it so that it is no longer a barrier? If you cannot change it, can you accept it so that it no longer prevents you from living in your True Self?

Did this exercise help you to find a way to make it easier to connect to your True Self?

#### 7.8 Memes

From the *Closer Look* exercises on the previous pages, were you able to pinpoint anything about your number one barrier to connecting with your True Self? Did you discover anything that might help you to remove it or to change it so that it is no longer a barrier? If you cannot change it, can you accept it so that it no longer prevents you from living in your True Self? If you cannot change it, and find it difficult to accept as it is, is there any way you could change the way you think about it so that it is no longer a problem? What would you need to let go of in order to accomplish this?

What behaviors might you be engaging in that might make this transition to connecting with your True Self difficult?

Behaviors are nothing more than habits of thought and action. The best thing about habits is that they can be broken. A habit of thought or action is called a *meme*. No, we're not talking about those cute pictures with witty sayings that get passed around on the Internet! A meme in this sense is an idea that gets passed on from one person to another. The word *meme* comes from the Greek word *mimeo*, meaning *"imitated thing."* 

Memes are to personality as genes are to an organism. If we change the DNA structure of an organism, we change the entire organism. Likewise, if we can change our memes, we can change our world!



Consider memes as little bits and pieces of your personality. They are core ideas that branch off and form more ideas, creating constellations of thought patterns and behaviors. There are memes that are core ideas, and memes that are branch ideas. Imagine these meme constellations as trees. The memes that make up the trunk of the tree are the core beliefs from which the branching memes spring.

If there are memes that are causing you difficulty in life, the best way to change them is to find the trunk of this tree. If you strike at the branches without pulling the tree up by its roots, the branches will continue to grow back. These *"tree trunk"* memes are called *"root memes."* 

If you can get to a root meme and change it, then all the other memes that feed off of that root meme will change as well. Looking back to your list of *Things That Keep Me from Feeling Connected*, find your number one barrier to connection with your True Self. Now look at the other things on your list. Can you see any patterns of relationship among these memes? If so, then they are all probably tied to a root meme. Find the patterns among your barriers to connection. Which one seems to be most important? That is, which one seems to be the one that all the others are connected to? That one is probably the root meme that is acting as a barrier to connection.

You may see no relationship whatsoever among your top ten barriers to connection. If that is the case, they may all be root memes. Or perhaps there are two or more groups of patterns. In this case, you have more than one root meme at play. Go over your list again, and try to isolate all of the root memes that are acting as barriers to connection with your True Self.

List them in the exercise on the next page.

#### Root Memes that Act as Barriers to Connection Page 1 of 2

Name: \_\_\_\_\_ Date: \_\_\_\_\_

What personal memes might be keeping you from feeling more connected to nature, to others, and to your own True Self? List them below:

1.	

#### Root Memes that Act as Barriers to Connection Page 2 of 2

Name:\_\_\_\_\_ Date: \_\_\_\_\_

Now that you have identified some of those root memes, pick the one that seems the most prominent or the most significant, and answer the following questions:

What is the nature of the problem meme/habit? (What do I hope to achieve in thinking/behaving this way? What is my Intention?)

How is the problem maintained? (Which behaviors do I want to change? Is there a way to change how I think about it so that it is no longer a problem?)

Why do I engage in this meme/habit in the first place? (Why is this behavior important to me? What would I lose if I let it go? What would I gain? What is my motivation for continuing this belief/meme?)

Practice this exercise whenever you feel disconnected from others, from nature, and from yourself. The more often you practice it, the easier it will become to re-connect.

#### 7.9 Change Your Memes, Change Your World

In the previous exercise, did you learn anything new about how to remove your barriers to connection with your True Self? Did it change your perception of your barriers to connection? Did it

change your assumptions about how you interact with the world and with your True Self?

Every day we create our own reality by our thoughts, feelings and actions. Our thoughts become our behaviors, and our behaviors become our thoughts. It makes perfect sense that if we have a set of beliefs (or memes), that our behaviors will stem from those thoughts. In other words, we act based on our beliefs. But it may seem counterintuitive that if we change our behaviors, we can change our thoughts as well. If this is a difficult concept for you, then the next time you're in a bad mood, force yourself to smile, even if you don't feel like it. It may help to smile at yourself in a mirror. Try smiling for five minutes in a row, even if you have to force it, and watch what happens to your thoughts!

When I counsel people with self-esteem issues, I have them meditate each day for at least ten minutes, repeating positive affirmations about themselves while doing so. I tell them to keep doing it, even though at first it may feel silly or awkward. I tell them to keep doing it even if they don't feel it to be true about themselves or even if they don't feel it. After a few weeks of engaging in the practice, the vast majority of my clients tell me that they have observed their own thoughts about themselves change. They began to believe what they'd been telling themselves during these meditations!

If you've been doing things a certain way all of your life, then doing things differently is bound to feel a little unnatural and strange at first, if for no other reason than the fact that they are new and unfamiliar to you. But if you give yourself some time, these new ways of being will become familiar, and soon you'll be well on your way to living in True Self.

#### **Optional Activity: The Bell Branch**

The Bell Branch is a branch selected from a tree that is meaningful to you. Once you have selected it, you may adorn it with colorful ribbons, feathers, or other decorations.

This branch is also adorned with bells. Each bell tied to your Bell Branch should represent a significant event in your life. The birth of a child might deserve a bell. A wedding might also call for a bell to be tied to your bell branch, as might a graduation, the passing of a loved one, a new job, or a new home.

The Bell Branch is a living record of the significant events in your life. You may use it in your sacred space for consecration and purification, or simply as a reminder of where you've been.

If you completed the optional activity, "Your Birth Tree," from Session 6, you may wish to select this branch from your birth tree. If you did not compete that activity, you may choose any tree to harvest your Bell Branch.

Select your tree and ask its permission to take a branch, then express your thanks once permission is received. Make an offering to your tree in the spirit of gratitude, and select your branch.

Once it has been selected, write or carve your name on it and decorate it with symbols that are meaningful to you.

Each time you have a significant event in your life, add a bell to your Bell Branch.

When you shake your branch, all of the bells will remind you of all of those significant events. The music that they make will be the rites of passage of your life singing back to you.

## **Session 8: Nature as Metaphor**

Each of us lives in our own personal fairy tale called *"my life."* We all have good things that happen to us, and we all have bad things that happen to us. We create our own personal myths by choosing which things to focus on in our own lives. The good news about the myth of our lives is that we are the author. So if we don't like the way the story is going, we have the power to do a 'rewrite' at any time. We can't always choose the circumstances of our lives, but we can always choose the story we create about those circumstances. If you go out into the woods and start observing things, you will notice something begin to happen. You will begin to create stories about the events you observe there in the forest. These stories that spring to mind in the woods can tell you a great deal about what is going on in your own unconscious mind, if you know how to pay attention to them.



#### 8.0 What is Ecotherapy?

"Meanings are not determined by situations, but we determine ourselves by the meanings we give to situations." -- Alfred Adler

People live in systems. We all grew up in a family that interconnected, interacted, and interrelated with each other in a systemic fashion. There were rules that our families lived by. Some of these rules were spoken, and some of them were unspoken. These rules were usually made by our parents or other authority figures.

Some of us were raised by both our birth parents, while some of us were raised in blended families with stepparents. Others were raised in single-parent homes, or by grandparents, or by foster parents. In each of these families, there are systemic rules that indicate what the expectations are for surviving and thriving within the family unit.

These family systems exist in the larger circle of the neighborhood. In cities these neighborhoods may be close-knit communities, while in rural areas these neighborhood communities may be more geographically spread out. Each neighborhood has rules that either form a coherent unit or create chaos among the members of the system.

These neighborhoods belong to larger systems of community, and to town or city, and to nation, and ultimately to the entire planet we call home. Each system has rules about interacting with other systems.

Nature is a system as well. How the system of nature chooses to interact with us is at least as important as how we choose to interact with nature. It is a reciprocal relationship; a "seesaw" of give and take. The more we interact in positive ways with nature, the more nature chooses to interact in positive ways with us. And of course, the more we choose to interact in negative ways with nature, the more we reap the consequences when nature responds in kind.

These complex interactions impact our psyche and influence our mental and physical wellbeing. If you've ever felt relaxed and invigorated after a walk in the park, or if you've ever felt sad after driving down a highway lined with litter, you know this to be true.

Our experiences with and in nature can influence our state of mind. The relatively new science of *ecopsychology* studies this process. As these interactions become more researched and documented, this knowledge can be used to create experiences in nature that promote wellbeing. The therapeutic use of the knowledge gained through ecopsychology is known as *ecotherapy*.

Ecotherapy is applied ecopsychology.

Mindfulness-Based Ecotherapy combines the tools of mindfulness and ecopsychology to create a nature-based program of mental health designed to prevent problems before they start by focusing on positive experiences.

One of the skills of mindfulness is the ability to focus on one thing at a time. In Mindfulness-Based Ecotherapy, we use this skill in order to be able to focus more on the natural world around us, and on how we change it and how it changes us.

The first step in connecting with nature in this way is to see nature as a metaphor for ourselves and our own inner journeys. By seeing ourselves reflected in nature and nature reflected in ourselves, we are able to open the doors to a wider world of experience. It is an adventure of healing both of ourselves and of nature.

In this session, we will examine ways to do this so we can slow down, take a look around us, and live deliberately and with conscious intent, using nature as our guide and mentor by harnessing the power of *nature as metaphor*.

### 8.1 Second-Order Change

*"We don't see things as they are; we see things as we are." – Anais Nin* 

Mindfulness-Based Ecotherapy is about learning a new way of being in the world. If is a

## **Optional Activity: Pilgrimage**

Pilgrimages are probably as old as the human race. A pilgrimage is just a journey undertaken for a sacred or spiritual purpose.

If you are participating in a Mindfulness-Based Ecotherapy workshop series, or just completing this workbook on your own, you are on a pilgrimage of a sort. Mindfulness-Based Ecotherapy can be a spiritual journey to your True Self.

This pilgrimage optional activity is a way to create Second Order Change in your own life. In order to do it, you must have access to some sort of hiking trail. This should be a trail that you can walk comfortably in a single day or less, unless you feel ambitious enough to make it a weekend backpacking and camping trip.

The purpose of this pilgrimage is to spend at least a day journeying in a natural setting while contemplating your own spiritual path. Be sure to take enough food and water for the journey!

If possible, set out at dawn and return at dusk. As you walk the trail, engage in mindful breathing and mindful walking as much as possible while remaining open to everything the trail has to show you and tell you. As you walk, contemplate these questions:

- 1. Who am I?
- 2. Who do I want to be?
- 3. What is my mission or purpose in life?
- 4. How am I living that purpose?
- 5. How am I not living that purpose?
- 6. What would I have to change about myself in order to accomplish my life's mission?

You may wish to take a journal with you. If any insights come to you as you walk, stop to write them down.

If you find any place that calls to you, stop there and meditate for a while, after asking permission and giving thanks.

Try asking the questions above before you set out on your pilgrimage, and after you return.

Did your answers change? How?

paradigm shift to a new way of thinking and feeling about our day-today lives.


In mindfulness, there is a concept called *beginner's mind*. The idea of beginner's mind is to greet each day with a new mind, without assumptions or judgments. It is about cultivating a childlike sense of wonder about the world around us, and about ourselves. Beginner's mind is about being childlike, but it is not about being childlish. The difference between childlike and childlish is that in beginner's mind we are cultivating our mindful awareness skills in order to cast off our preconceived notions about the world around us.

We all make certain assumptions in our lives, and many of those assumptions serve a useful purpose. For example, we assume that when we wake up in the morning and get out of bed, there will be a floor underneath the bed to support us. This is a useful assumption, because if we don't make that assumption, we might not get out of bed! This assumption is based on years of previous experience with getting out of bed and putting our feet on the floor.

There is, however, another category of assumptions that may not be so useful. Consider a person who has been raised in an abusive family. This person has received negative messages from her primary caretaker all of her life. Some of these messages might be, *"You're not good enough"* or *"You're a bad person."* If such a person gets enough of those messages from her primary caretakers (her parents or other guardians), then that person's assumptions might be that *"I'm not good enough"* or *"I'm a bad person."* This person has made assumptions about herself based on messages she has received in the past. Even though those messages may not have been true, they have become a part of the way she sees herself. In other words, she has assumed them to be true.

Let's look at another example.

Centuries ago, people assumed that the world was flat. This is because this assumption matched their observations about the world they saw around them. Think for a moment about living with this paradigm. What assumptions would you make about the world if you thought it was flat? If you thought the world was flat, and you were sailing into uncharted waters with Christopher Columbus, how would you feel about the likelihood of returning home safely?



As time went on and scientific knowledge grew, we learned that the world is a sphere. With that new information, our worldview changed. It was a paradigm shift from a flat Earth to a round Earth. Imagine you were a sailor armed with this new knowledge. How would such information change your thoughts and feelings about sailing with Christopher Columbus?

In cybernetic systems theory, we have the concepts of First Order Change and Second Order Change. First Order Change involves playing the same game over and over again by the same rules and expecting different results, while Second Order Change

means thinking outside of the box and re-interpreting the rules so the game can be won. In our example above about Christopher Columbus, the ability to make a paradigm shift from the view of the earth as flat, to the view of the earth as a sphere would be an example of such a change.

The ability to achieve Second Order Change is the ability to achieve beginner's mind and to look at things in a fresh, new way. By seeing things in a new way we are able to escape assumptions that are keeping us from seeing solutions.

#### 8.2 Beginner's Mind

Mindfulness-Based Ecotherapy is a way of achieving beginner's mind. It allows us to examine the assumptions we have made about our world and how we exist in it. Some of those assumptions may be useful assumptions, but some of those assumptions may not be. By beginning each day with a blank slate, we erase those assumptions that may lead to results we don't want.

How do you tell which assumptions are useful and which ones are not? The answer is that we use the mindful skill of focusing on one thing at a time to really pay attention to our thoughts and feelings, and to the thoughts and feelings of those around us. When using mindful awareness to examine our own inner motivations, we are able to discover which assumptions are useful in our daily lives, and which assumptions might need to be modified, or even cast away.

When we are able to set aside these negative assumptions and perceptions and greet each day with a sense of childlike wonder, we have achieved beginner's mind.

#### 8.3 True Self and the Power of Intention

The ultimate goal of Mindfulness-Based Ecotherapy is to free yourself from the assumptions and barriers to connection that keep you from living fully in your True Self. Refer back to your list of *Things that Keep Me from Feeling Connected* from Session 7. How many of those barriers to connection have to do with your own assumptions about the way things work in your life? How many of those barriers to connection involve things that you have assumed to be permanent, personal, and pervasive? That is, how many of those barriers to connection have you assumed to be unchanging, inevitable, and centered on your own experience of the world?

Our intention with Mindfulness-Based Ecotherapy is to be able to live fully in True Self. What paradigm shifts would have to take place in order for that to happen? What moves from a flat earth to a round earth would you have to make in your own way of seeing the world that would allow you to become the person you were born to be? How many assumptions about your life and the way the world works have you made that may not be helpful to living fully in your True Self?

#### 8.4 Nature as Metaphor

Fairy tales were used in the past, and are sometimes still used today, as teaching tools (for a great example of a fairy tale being used as a teaching tool in the modern world, see Robert Bly's book, *Iron John*). These stories often contained moral lessons. Another thing most fairy tales contain are archetypal images and elements of nature. Think of your favorite fairy tale. What are the elements of nature in it? Does the fact that it is your favorite fairy tale have anything to do with those elements of nature? Are those elements good like the Goose that Laid the Golden Egg, or bad, like the Big Bad Wolf, or neutral like the beanstalk in Jack and the Beanstalk? What does your fondness for those particular elements of your fairy tale tell you about yourself?

Are there any archetypal elements to your story?

Each of us lives in our own personal fairy tale called "my life." We all have good things that happen to us, and we all have bad things that happen to us. We create our own personal myths by choosing which things to focus on in our own lives. The good news about the myth of our lives is that we are the authors. So if we don't like the way the story is going, we have the power to do a rewrite at any time. We can't always choose the circumstances of our lives, but we can always choose the story we create about those circumstances.

If you go out into the woods and start observing things, you will notice something begin to happen. You will begin to create stories about the events you observe there in the forest.

I remember once when I watched a flock of crows defending their turf against a hawk. I had created personalities for each of the crows, and for the hawk. Before I knew it, I had created back story for each of the characters, and dialogue for the major players. I had watched this show for about ten minutes before I realized that the story I had created in my mind told me a lot more about what was going on inside my own head than what was happening with the birds.

The next time you are able to observe nature for a time, pay attention to what sort of stories come to mind. What could it be that your unconscious mind is trying to tell you? Can you see nature as a metaphor for your own inner journey? To practice the art of observing nature as a metaphor for your own life, go on to the next page and complete the exercise, *A Closer Look*.

# A Closer Look

Name: \_\_\_\_

Date: \_\_\_\_\_

This exercise will help you to gain practice in seeing nature as a metaphor. These skills help us to live more fully in True Self by helping us to observe our own inner dialogs and to describe them to ourselves. In this exercise you will observe and describe an experience in nature.

## INSTRUCTIONS

You may wish to purchase a Hula Hoop<sup>™</sup> or similar toy before trying this exercise.

Weather permitting, go outside on the lawn in a park, your backyard, or other natural area. If you have a toy hoop, place it on the ground in front of you, and sit down on the grass. If you don't have a hoop, mark off an area about 3 feet in diameter with a rope, or by drawing a circle, or by just using your imagination. Now imagine that the entire world is contained within that hoop. See yourself as an artist, about to paint or draw everything you see inside that hoop. At first you may see nothing but blades of grass, but as you pay more attention you may begin to notice how no two blades are different. Each is pointing in a different direction, and each is a slightly different color, texture, and shape. You may notice the soil beneath as well. What color is it? Is it fine or grainy? Do you see any insects in the little world you have created? If so, what are they doing? Are there any stories unfolding in your little patch of grass? Pay attention to what you see before you for at least ten minutes. Shift your attention to what you see, hear, smell, taste, and feel as you sit on the grass. When your time is up, write your response below.

## RESPONSE

Write a description of what you saw in the grass. Think of it as a story, from "Once upon a time" to "...and they all lived happily ever after." Imagine you are now documenting the story in the section below. What story did you see unfolding in the grass? Use extra paper if necessary to write your story.

As discussed earlier in this chapter, ecotherapy is the use of nature to facilitate mental wellbeing. One way that Mindfulness-Based Ecotherapy does this is by using nature as a metaphor. The story you just created in the *Closer Look* exercise is a metaphor for your own inner journey.

The idea of Second-Order Change is that it is a lasting paradigm shift created when we are able to expand our vision and see the bigger picture. Such a change of perspective is a way of changing the "rules of the game" so that the game can be won. The *Closer Look* exercise can help to achieve this by using our observations and descriptions of nature as a window into our own souls.

The first step in achieving such a Second-Order Change is to achieve beginner's mind. As we discussed previously, beginner's mind is a way to look at the world anew with a sense of childlike wonder. It is a way of freeing ourselves from the assumptions we have made about the way the world works. If those assumptions are leading us to consequences in our lives that we don't want to experience, the way to change those consequences is to challenge those assumptions.

What assumptions may you have been making that might be creating a barrier to your intention of living fully in your True Self? How might you re-examine those assumptions, using beginner's mind, to see the world in a new way? How might your new vision of the world remove those barriers?

Read over the story you created in the *Closer Look* exercise. Now imagine that story as your observations and descriptions of what is going on inside your own mind. See the story you created as a metaphor for your own inner journey as you complete the *Reflections on a Closer Look* activity on the next pages.

page 1 of 4

Name: \_\_\_\_\_ Date: \_\_\_\_\_

After completing the *Closer Look* exercise, did you notice any common themes in your observations? Read over the questions below, and write your answers in the spaces provided.

Were your observations more about what you saw, or about your own internal state?

If it was more about what you saw, how do these observations relate to your thoughts and feelings?

If it was more about your own internal state, did you discover anything about your assumptions about the workings of your own thoughts and feelings?

Did you engage any of your other senses during the activity?

Did you write anything about what you heard?

Did you write anything about what you smelled?

	P3
Name:	Date:
Did you write anything about what you tasted?	
Did you write anything about what you felt (touch, hot, cold, etc.)?	
Did you write anything about what you felt emotionally?	
Did you write anything about your thoughts?	
How do these observations about your own inner experience of the Clos	er Look exercise relate to what
you observed on the ground? In other words, what does your response t you about your own inner states?	

## page 3 of 4

Name:	_ Date	):	
Did you find yourself inventing stories about what you saw on the ground?	Yes	Ι	No
If so, what can these stories tell you about how you see your own True Self?	' lf not,	wha	t did you write?
How did you feel before this exercise? After?			
BEFORE			
AFTER			
Did you use one sense more than others to record your observations (e.g., s	seeing	more	e than hearing)?
If your observations relied more on one sense than others, how might this relied on another sense (e.g., hearing rather than seeing)?	s expe	rienc	e change if you

page 4 of 4

Name:

Date:

If you focused primarily on observing the natural world during this experience, how might it change if you paid more attention to your own internal state (thoughts and feelings) instead?

If you focused primarily on your own inner state, how might this experience change if you focused more on the natural world?

What did you learn about your True Self and how it relates to the natural world?

Did you learn anything about your assumptions about how the world works? If so, describe the lesson:

#### 8.6 A Closer Look Inside

If we are able to make the paradigm shift from viewing nature as something separate from ourselves, to viewing nature as a part of us, we are better able to re-integrate and to reconnect with the natural world. From this perspective, we are able to gain the knowledge that we are nature, and nature is us.

Sometimes those of us who work with ecology and environmentalism like to draw a line between humans and the rest of nature. In doing so we continue to foster the myth that humans and nature are two different things; that humans are not a part of nature.

In the *Reflections on a Closer Look* exercise on the previous pages, it is hopefully made clear that the line we often draw between nature and ourselves is an imaginary line. No such distinction between humans and nature actually exists. In this exercise we are using a small patch of nature to observe and describe our own inner states. The *Closer Look* exercise allows us to use nature as a metaphor for our own inner emotional and spiritual states.

But what if this is a two-way street? What if nature herself could use us as a metaphor? Does nature learn from us and communicate with us in the same way that we learn from her and communicate with her? What if a two-way communication with nature were possible? What if we could use the metaphors we have constructed as a way of connecting to nature?

In the *Closer Look Inside* exercise on the next pages, return to your *Things that Keep Me from Feeling Connected* list and select the top thing from that list that seems to be keeping you from connecting to your True Self.

As you complete the Closer Look Inside questions, reflect back on the story you created during the *Closer Look* exercise, and to your responses to the questions in the *Reflections on a Closer Look* exercise. Viewing the story you created as a metaphor for your own personal journey to True Self, examine the details of your narrative for clues that might help you to remove your barriers to connecting to your True Self.

For example, suppose that in your Closer Look story you wrote the following: "I saw an inchworm on a blade of grass, struggling to get to the next blade of grass."

Could that sentence be a metaphor for something you are struggling with inside of yourself? If so, how might you remove the barriers that you are struggling with so that you are more freely able to connect with nature, with others, and with your True Self?

Sometimes when I do the *Closer Look* exercises with groups, there are people who don't create a story. These people usually write things like, *"I saw a bunch of green grass with several ants, and a few ladybugs."* Their responses to the exercise are heavy on observing and describing, but short on narrative content. If your responses to the exercise were of a similar nature, it could be that you have learned to see the world just as it is, without assumptions or perception filters.

Sometimes, however, such observational descriptions of the exercise, without any narrative elements, can be a way of avoiding the inner journey. In such a case, the person may be evading the story elements as a defense mechanism to keep from revealing too much to others or to self.

If you think that you may be doing this, just honestly ask yourself if you are doing so to avoid connecting with your True Self. You're your own best expert on your own inner state, so this is a question that only you can answer. If you are satisfied that the answer to this question is, *"no,"* then go on to the next section, *A Closer Look Inside*.

If the answer to the question, "Did I avoid telling a story because I wanted to avoid describing my own inner journey?" is "yes," then you may wish to go back and try the exercise again.

So what if you truly are not avoiding a narrative in order to avoid connecting with your True Self, but you just wrote a description of your observations with no story elements?

In that case, you may still continue on to the *Closer Look Inside* exercise. If you did not include any story elements, and you are not trying to avoid connecting to your True Self, then simply writing a description of everything you saw in the *Closer Look* exercise means that you can see the world in a non-judgmental fashion, without assumptions. You may use these skills to help you to answer the questions in the *Closer Look Inside* exercise that follows.

# A Closer Look Inside

page 1 of 3

Name: \_\_\_\_\_ Date: \_\_\_\_\_

Go back to your list of *Things That Keep Me from Feeling Connected* from Session 7. Has anything on the list changed as you've progressed through the *Closer Look* exercises? Find the top thing from your list that is currently keeping you from feeling connected to your True Self. Hold that barrier to connection in your mind for a moment. We're going to take a closer look at it by going inside.

Think about your number one barrier to connecting with your True Self, and answer the following questions:

What is the exact nature of this barrier? Physical or mental? Why?

Is this barrier to connection a permanent barrier, or a temporary one? Why?

Is this barrier to connection a pervasive one, touching all aspects of your life, or is it a situation-specific one, touching only one or a few areas of your life?

# A Closer Look Inside

page 2 of 3

Name: Date:

Is this barrier to connection a personal one, having something exclusively to do with you, or is it something external to you?

Is this barrier to connection something you can change, or is it something you have to accept?

Is this barrier to connection something you have control over?

Is this barrier to connection something you can re-frame in order to turn it into aid to connection?

Now visualize yourself drawing a circle around this barrier to connection in your own mind.

Allow yourself to move from Doing Mode into Being Mode. Simply observe what's going on inside of this imaginary circle you've drawn around your barrier to connection. Write down any observations about it in the exercise on the next page.

# A Closer Look Inside

page 3 of 3

Name: \_\_\_\_\_

\_ Date: \_\_\_\_\_


You've drawn an imaginary circle around your number one barrier to connection. This is the one thing that most often keeps you from connecting with your True Self. Observe it from Being Mode for a few minutes, and write down any observations you get from your thoughts, feelings, memories or senses about this barrier to connection with your True Self. Prior to doing this, you may wish to ground and center yourself. It may help to engage in a brief mindful meditation before beginning.

Use the space below to note your observations.

#### 8.7 Nature as Archetype

The Swiss Psychoanalyst Carl G. Jung originated the concept of archetypes. Jung studied cultures

from around the world, and began noticing patterns that occurred with great frequency in most mythology and lore. For example, most religions around the world have some sort of Sacred Tree archetype. There's the Tree of Knowledge in the Bible, the Lotus Tree under which Buddha was said to have achieved Enlightenment, and the Sacred Tree at the center of the world revered by many Native American and Celtic peoples. In each case, the Sacred Tree played a central role in each religion's story. Jung believed that it was no coincidence that these images kept cropping up from culture to culture. He believed that certain constellations of ideas such as the Sacred Tree, the Mother/Maiden/Crone trilogy, the



Warrior/Sage/Golden Child trilogy, the Mandala, etc. were concepts that were inborn into all humans in much the same way that certain birds are born with the knowledge of how to navigate during migration. These archetypes are not something we have to be taught; they are something we are born with.

Jung hypothesized a repository of these archetypes within each human mind. The sum of these archetypes was something he called the *collective unconscious*. This means that every human being alive today, and every human being who has ever existed, has a repository of these archetypes somewhere in their unconscious minds.

#### 8.8 The Power of the Unconscious Mind

The part of our brains that is responsible for consciousness is just the tip of the iceberg. Far more of our brainpower is used for unconscious activities. For example, until you read this sentence, were you consciously aware of your breathing? Or of your heart beating? Or of the thousands of biological processes currently going on in your body, being regulated by your brain? You probably only became conscious of these processes after this paragraph called your attention to them.

Likewise, many of our emotional reactions and memories take place on an unconscious level. If you've ever had a strong emotional reaction to a place or situation, without knowing why, you've experienced the power of the unconscious mind. The unconscious part of the mind, where emotional memories are stored, has no sense of time. That's why often a strong grief reaction doesn't get better with time. Time alone cannot heal a childhood trauma. It only gets better when we learn how to deal with it.

Think back right now to a time in your childhood when a deep spiritual connection in your life may have been severed. Do you still have a strong emotional reaction to it? If so, you've again experienced the power of the unconscious mind.

Not everything about the unconscious mind is negative, though. It has been theorized that the unconscious mind is also the seat of creativity. It's the part of your mind that is activated when you dream. Most creative people report that their best ideas seem to come out of nowhere. This "nowhere" is actually the unconscious mind at work.

Think back to the last time you were inspired by an idea or a flash of insight or a hunch that turned out to be right. Was there a conscious process involved, or did the idea just seem to come to you, fully formed? If you've had such a moment of inspiration, you've once again experienced the power of the unconscious mind.

#### 8.9 The Golden Road

The problem with trying to tap into the power of the unconscious, is that if we could be consciously aware of its workings, it wouldn't be unconscious! So how do we get there from here? Sigmund Freud, Carl Jung's mentor, called dreams the *"Golden Road to the unconscious."* He believed that the apparently nonsensical content of our dreams was in reality the unconscious mind's attempt to communicate to the conscious mind. Jung expanded on this concept, believing that the symbols we see in dreams could tap into the power of the collective unconscious through the archetypes. A dream about an archetypal image was especially powerful to Jung. Such a dream, to him, was a direct message from the collective unconscious.

Later psychotherapists began to expand on this idea, especially in the use of projections from the unconscious. You may have seen a Rorschach ink blot test, in which a subject is shown a blot of ink on a piece of paper and is asked to describe what he sees. Such images are attempts by therapists to tap into the subject's unconscious, in much the same way that Freud and Jung used dreams to achieve the same end.

Such techniques are used by therapists to try to gain insight into the unconscious minds of those who have mental health issues, but what if we could harness the power of the unconscious mind for creativity and connectedness as well?

#### 8.10 The Green Man

Have you ever looked at the clouds and seen faces or other images in them? Most children, and many adults, have played this game from time to time, but have you ever stopped to think about why you saw a certain image and not another? There is no real image there in the clouds, so any image you see is a projection of your own mind onto the pattern in the sky. The next time you see an image in the clouds, ask yourself what that image means to you, and what might be going on in your life that would cause you to see that particular image.

The ancient Celts had an archetype known as the Green Man. The Green Man was the physical embodiment of nature. They often saw faces in the trees in much the same way that we see faces in the clouds. One Celtic legend has it that when an ancestor dies, his or her soul inhabits a tree. According to this legend, each tree has its own properties and personality. If a Celt saw the face of an ancestor in a tree, they noted the type of tree and its qualities. It was believed that the ancestor whose face they saw in the tree was sending a message through the type of tree they chose to manifest in.

Of course, there was no real face in the tree. What was at work here was the observer's own unconscious mind, meeting his or her need to hear from an ancestor from beyond the grave.

When you spend time in nature, notice which things attract your attention. Think about what those things mean to you, and ask yourself why this particular thing should capture your attention at this particular time. When you are able to do this effectively, you've taken the first step on the Golden Road to the unconscious.

### 8.11 Wise Mind and the World Tree

Norse mythology believed that a giant tree stood at the center of the earth. This tree was the axis around which the world turned. This World Tree, known as Yggdrasil, had roots that reached into the deepest depths of the Earth. Its branches reached up to the heavens, where the Gods and Goddesses lived. The humans lived between these two realms, in Middle Earth.

The World Tree can also be seen as a metaphor for Wise Mind. Consider the roots of the tree of your Wise Mind as reaching deep into your unconscious mind, where your darkest and most hidden emotions dwell, while its branches reach for the higher consciousness of your waking mind; the center of rational thought. The tree of your Wise Mind unites the realm of the conscious and the unconscious, blending the emotional and the rational.

If you are troubled from time to time by strong emotions that you have difficulty coping with, the roots of these emotions probably lie in your unconscious mind. As noted in Section 8.2 above, you cannot become directly aware of the workings of your unconscious mind. You can, however, tap into the power of your unconscious mind by using symbolism. One method of using this symbolism is by seeing nature as a metaphor and an archetype.

As we discussed in Section 8.10, the Green Man is one way to tap into those unconscious feelings and motivations.

## 8.12 Connecting through the Green Man

The Green Man is not unique to Celtic folklore. Many cultures throughout the world have some form of Green Man. Because so many cultures recognize this symbol, the Green Man is archetypal. That is, his image is part of the collective unconscious shared by all humans. He is often depicted as a face surrounded by or made of leaves and other greenery. He symbolizes rebirth and the cycle of seasons as the plants return to live in the spring, so the icon of the Green Man is a fitting way to begin your own rebirth to living in True Self.



We touched briefly in Section 8.8 on the Celtic practice of seeing

faces and shapes in the leaves of trees. In this section, we will expand on that idea by going into the woods and looking for shapes and symbols in the trees. To do the next exercise you will need to have access to a leafy tree. If you are doing this exercise in the winter months, you will have to use an evergreen tree. If there are no trees in your immediate area, you may use a photograph of a tree, but the exercise works better if you can go outdoors and use a real, living tree.

To begin the Green Man exercise, first perform the Tree of Life meditation, preferably outdoors under a tree. When you have centered yourself by completing the meditation, find the tree you intend to use. It should be a leafy, full tree. Stand or sit near the tree and look at it with soft eyes, relaxing your focus. Observe the tree until a picture forms in it. Picture doing this in the same way you would look for pictures in the clouds in the sky. Don't stop looking at the tree until you can make out a picture hidden in the leaves. When you have the picture firmly in memory, go on to the next page and sketch what you saw. You don't have to be an artist about it. Just sketch enough to give a general impression of what you saw.

## The Green Man Exercise

Name: \_\_\_\_\_ Date: \_\_\_\_\_

Sketch a picture below of what you saw when you did the Green Man exercise. It doesn't have to be too detailed, as long as you can tell what the picture represents:

## **Reflections on the Green Man**

Name: \_\_\_\_\_ Date: \_\_\_\_\_

What did you see in the tree? Use what you drew to answer these questions:

What does the picture you saw in the tree symbolize to you? What is the emotional quality of the picture?

What does the picture you saw tell you about your current emotional state?

How does the picture you saw relate to living in your True Self?

What is the overall message your image gives you?

#### 8.13 Tree as Metaphor

Trees can be seen as a metaphor for life. They go through cycles and moods, just as we do. Some are strong, meeting the challenges of the seasons head-on and upright. Some bend and flow with the changing of the wind. Some are evergreen, showing their true colors no matter what the weather, while others ebb and flow with the seasons. Many ancient cultures believed that life could be understood through the trees.

Before the advent of the written word, our ancestors had no books from which to learn; no sacred texts from which to grow their spirituality, and no written history of their peoples. Nature was their sacred text. They studied the forest in the way that we study books today.

Think about applying the mindful skills of observing and describing to your studies of nature. Can you see the day-to-day changes in the trees as they grow through the seasons? What could you learn about the medicinal properties of the trees by paying close attention to them? What can you learn about the qualities of each tree by studying it? Do different trees have different personalities? Can trees be a metaphor for our own lives? If you were a tree, what sort of tree would you be?

What can you learn about your own personality by studying the trees?

#### 8.14 Animal as Metaphor

Shamanistic cultures throughout the world use animals as metaphors for emotions, or as teaching tools. We even do this in our own culture. People can be *"as hungry as a bear"* or as *"quiet as a mouse"* or as *"gentle as a lamb."* Animals and their traits are deeply rooted in our psychology.

We tend to separate ourselves from nature, and to forget that people are animals too. We are part of nature, and nature is a part of us. We cannot change that, no matter how much we might try to deny it. We even use animals in our research, from the white rats in the psychology labs to the animal testing labs and their often horrible conditions. If humans don't have traits in common with our animal brothers and sisters, then why do we consider research on animals to be helpful at all to humans?

As human animals, our psyches are rooted in the natural world. Each of us contains within us archetypes of various animals. We instinctively know that snakes can be dangerous, just as we know we have nothing to fear from the timid rabbit. When using animals as metaphors for our own personal lives, we can draw upon the strength of these archetypes to achieve our own mindful states of being.

#### 8.15 Nature as Metaphor for True Self

The more time we spend in nature, the more we come to realize that we are not separate from nature, and nature is not separate from us. This realization is a type of Second Order Change in itself. It is a paradigm shift of the mind. When we come to see ourselves as a part of everything that exists, and realize that everything that exists is also a part of us, we can never go back to our old ways of thinking that lead us to believe that we are something separate from, and apart from, nature.

This revelation usually comes when we are able to achieve beginner's mind, setting aside our old assumptions about the way the world works, and about our places in it. The western industrialized

world has taught us that we are "civilized" beings separate from the wildness of nature, but in beginner's mind we can return to that childlike sense of wonder of the natural world and enjoy the beauty of a sunset or the melody of a mountain stream.

From beginner's mind we are able to ask ourselves what we truly value in this world, and in this life. How much of what I'm worried about today will matter in five years? In ten? How much of what I'm worried about today involves the accumulation of material possessions? How much of it involves my relationship with the natural world? When we are able to determine this for ourselves, we can use our power of intention to move closer to the people we want to be, using nature as our guide.

When we achieve this unity with nature we are able to begin to see nature as a metaphor for our own stories. We are a part of nature, and nature is a part of us. We are on this journey together. When we accept nature into the narrative of our lives, we have moved one step closer to living in True Self.

## Session 9: Nature as Teacher

Our ancestors knew hundreds of medicinal uses of local plants and herbs. They knew the seasons, when to plant, when to harvest, how to forecast the weather by the behavior of plants and animals, and a host of other things based on their observations of nature. The lessons our ancestors learned haven't gone away. They're still there, waiting in the forest like an open book. All we have to do is to learn how to read it.

#### 9.0 Animal as Teacher

If you look at the myths, legends and stories of indigenous peoples, you won't have to look far to find that animals are used quite often as teaching tools. Remember Aesop's Fables? Most of those parables involved animals. Likewise, many of our fairy tales, from Goldilocks and the Three Bears to the Three Little Pigs, involve animals.

You don't have to be a shaman in order to use animals as teaching tools. You already have within you volumes of knowledge on animals and their characteristics. You can draw on these traits to create your own personal stories and legends.

#### The My Own Animal Legend exercise

## **Optional Activity: Experiencing the Forest**

If you have the opportunity to access a forest or wilderness area, try this exercise.

Go out into the forest. If possible, get far enough away from civilization that you can experience the forest without the sounds of mechanical devices like automobile engines, cell phones, etc.

Find a comfortable place to sit, and close your eyes. Pay attention to what your other senses are telling you about the forest. What do you hear? What do you smell? Can you feel the breeze on your skin? Is there a taste to the air as you exhale?

Practice observing and describing in this manner for a time.

Did this activity change your experience of the forest?

How?

on the next pages is a way to use the knowledge within you as a way to teach others and yourself. To complete this exercise, first answer the questions provided, then go on to the next page to use that information to create your own Animal Legend. Don't worry too much about being elaborate in your creativity. If the story comes from your own heart, it will be a good one.

## My Own Animal Legend

Name: \_\_\_\_\_ Date: \_\_\_\_\_

We're going to create a story about animals. These animals will be metaphorical for people you know, or people you'd like to know. Answer the questions below, then go on to the next page to create your own story:

If you were an animal, what sort of animal would you be?

Why did you choose this animal?

Think of some people you'd like to include in your Animal Legend. They can either be real or imagined people, living or dead. Think of them as animals, and list them below. You don't have to use all the spaces provided. Just include enough characters for your story to be interesting to you.

Person

Animal Representing this Person

My Own Animal Legend		Page 2 of 6
Name:	Date:	
For each animal listed above, describe what they are doing in the story:		

The animal represented by you is looking for something. What is he/she looking for?

Describe the place in which these animals live:

# My Own Animal Legend Page 3 of 6 Name: \_\_\_\_\_\_\_ The animal represented by you is going on a journey to find the thing they are looking for. Where is it that you are going?

Something (or someone...possibly one of the animals from the story) is trying to prevent you from reaching your goal. Who or what is it? Why are they trying to keep you from your goal?

There are many trials on your journey, but you finally manage to reach your destination. What happens when you get there?

# My Own Animal Legend

Page 4 of 6

Name: \_\_\_\_\_ Date: \_\_\_\_\_

Once you've reached your destination and achieved your goal, you have to return home. What happens on the trip home?

During this journey, you encounter the other animals from above. What are they doing? Are they helping or hindering you on your journey? Why?

Which animal(s) are helping you on your journey? Why?

My Own Animal Legend		Page 5 of 6
Name:	Date:	
Which animal(s) are hindering you on your journey? Why?		
You've finally arrived home again. What happens when you get there?		

What will be the moral of your story?

Now go on to the next page, and write your story out, based on the information provided above. In first blank on the next page, write the name of the animal that represents you in the story.

My Own Animal Legend		Deter	Page 6 of 6
Name:		Dale:	
Dnce upon a time, there was a	who		

(Use more paper if necessary to complete your story)

## DON'T GO ON TO THE NEXT SECTION UNTIL YOU'VE FINISHED YOUR STORY!

Name:	Date:
Was this story difficult for you to write, or was it easy? Why?	

Let's look at your story again. If you didn't complete it yet, go back and do so before continuing.

Now that you've finished your story, answer the questions below about it in the space provided.

The thing you were looking for in your story is a metaphor for the thing you most need in your life right now. Think about the qualities of the thing you were seeking. What does it symbolize? Why are you looking for it? What is your intention in finding it? Write your answers below:

The place in which the animals live represents the place where you are right now in your life. Describe your thoughts and feelings on where you live right now. For example, if you said that your animals live in a desert, think about the emotional qualities you associate with a desert, and not its physical qualities. Such answers might include: Lonely, barren, foreboding, etc. If you like deserts, your emotional qualities for this setting might include: Peaceful, quiet, and undisturbed. Write your answers in the space below:

Page 2 of 4

Name:	Date:
The place you are going on your journey represents where you would this place in the space below, again focusing on the emotional qualitie	
Think about the animal(s) that tried to prevent you from reaching your barriers to connecting with your True Self. What qualities does this an qualities keeping you from connecting to who you really are?	goal. This animal represents the imal possess? How are these
Examine what happened to you in your story once you reached your or goal? If you did, describe what happened to the animal representing y	

Use feeling words. If you reached your goal, then this attainment represents what you imagine you will achieve when you connect with your True Self:

Name: \_\_\_\_\_ Date:

If you didn't achieve your goal in the story, what was the reason? Did the animal who was working against you prevent you from achieving it, or did something else happen? Whatever prevented you from achieving your goal represents your own fears of living in your True Self. Describe these fears below. Use feeling words like sad, empty, frustrated, etc.

Look at what happens in your story when you return home. This represents how you would see your life changing if you were living every day in your True Self. Is it a positive change, or a negative change? If bad things happen in the story when you return home, what would that tell you about your own fears of living in True Self? Describe your thoughts below, using feeling words.

Did any animals help you on your journey? If so, what are the characteristics of these animals? These helper animals represent the positive qualities you see in yourself. Write these characteristics below.

Page 3 of 4

Name: \_\_\_\_\_

Date: \_\_\_\_\_

Did any of the animals hinder you on your journey? These animals represent the barriers to connecting with your True Self. They represent the reasons you see within yourself for not living in True Self. How did these animals hinder you? What could you do to befriend these animals within you so that they no longer hinder you on your journey?

What was the moral of your story? This represents the lesson you most need to learn in your life right now in order to "get out of your own way" and live fully in your True Self. Describe your thoughts and feelings on this in the space below.

What did you learn about yourself from this journey? Write any reflections or observations in the space below.

#### 9.1 Nature as Teacher

The Animal Legend exercise is an opportunity to allow nature to teach us. It is also an opportunity for us to draw the archetypal energy of various animals into our lives as aids to connection. When I have done this session in workshops in the past, we have occasionally acted out the stories people have written. This has been especially enjoyable when people were able to wear the masks they created in the *Faces and Masks* exercise during the performance.

The techniques applied in the *Animal Legend* exercise may also be used in other aspects of our lives as we learn from nature. Imagine coming upon a stream while walking in the woods. A practitioner of Mindfulness-Based Ecotherapy sees the stream and studies its every aspect. How am I like the stream? How am I different? How may its energy be tapped? Why does it reflect the light of the moon? What is its substance? What is the nature of its life force? Is there an Art of Water? How do people feel about the different faces this stream presents? These are just some of the questions one might ask when observing and connecting with a stream.

The basic lesson of Nature as Teacher is to keep an open mind about anything you are studying so that you do not allow your preconceptions to cloud what is really there. This is not as easy as it sounds, but it can be accomplished. As with all things, the skill will grow with practice and patience. The key to this is to try to see all sides of a problem before looking for an answer.

With nature as your teacher, always strive to find the truth about your universe, and not merely what you wish to see or what your senses tell you. Remember that anything you will ever learn has been filtered through the sieve of your senses. What your body can perceive is but a small fraction of what is really there. The real nature of the Universe is deeper and more mysterious than we can ever know, at least in this present form. But that does not mean that we should stop trying. Your own inner universe is forever limited to the boundaries of your senses, but because of this, you also have the ability to create your own universe. That is the true nature of Mindfulness-Based Ecotherapy: The ability to see the world as it really is, free of expectations or assumptions, and to create your own world by changing your beliefs and assumptions.

## **Session 10: Nature as Nurture**

A large and growing body of research has demonstrated that nature has incredible healing powers. People who go into the woods become calmer, more relaxed, less stressful, and healthier. Embracing the nurturing power of nature, we are healed.

#### **10.0 Nature and Nurturing Relationships**

I met my wife of fifteen years online through an Internet Personals site. On my Personals page, one of the questions asked on the Profile was, *"What is your idea of the perfect date?"* For my response, I wrote, *"Going camping in the woods...that moonlit beach is getting too crowded!"* 

Of course, the reason I'd written this is that the majority of responses to the question consisted of, *"A romantic walk on a moonlit beach."* 

The fact that so many people want to take romantic moonlit strolls along the beach with a romantic partner tells me something: That nature has the power to induce romantic feelings.

Real physiological changes occur when we go outdoors. Our heart rates slow down. Our blood pressure drops. We become more focused and

## **Optional Activity: Plant a Tree**

To experience nurturing relationships with nature, try planting a tree. If you don't have the space or the opportunity for a tree, try planting a seed in a flowerpot or a cup.

As the plant you have chosen grows, nurture it by watering it and occasionally giving it plant food and fertilizer. If necessary, trim it and make sure it gets enough sunlight.

Spend at least six months nurturing your plant. Are you able to keep it alive? Are you able to help it to thrive?

After some time nurturing your plant or tree, you may come to discover that nurturing relationships are a two-way path. As you nurture your plant, you may find that it has nurtured you as well. The more you give, the more you get back!

aware. Many similar changes occur when we fall in love. Love is a nurturing relationship. When we have similar physiological changes in nature and in love, does it mean that we love nature? Could it mean that nature has the power to nurture?

The moral of the story is that if your intention is to build stronger relationships, to connect with your partner, or with nature, you'll want to do more things that afford you the opportunity to build those connections. Nature is a powerful tool for helping both you and your partner to calm down, slow down, move out of Doing Mode into Being Mode, and to simply enjoy each other's company. If you're single, nature can still be a way to receive strong nurturing feelings similar to those of being in love.

Do you have pets? Do you find nurture from animals? Do you nurture and love your pets in return? Animals are a part of nature as well. We nurture them and they nurture us.

In Session 10 we will explore how animals and natural environments can nurture us, and how we can nurture them. The exercises in this chapter will help us to connect with the nurturing aspects of our True Selves.

#### **10.1 Non-Verbal Communication**

In Session 7 we discussed the fact that spirituality is all about connection. People often find it easier to connect with their pets than with other people, because pets are non-judgmental and accepting. They have few expectations of their human friends outside of food, shelter, and love. For this reason, when you are practicing your connection skills, it is often easier to practice with animals than with humans.

Nurturing is an aspect of connection. Connecting with nature, animals, others, and with ourselves is a very nurturing act. Some equate connection with love, and love is the most nurturing emotion. The first step in tapping into this two-way stream of nurturing and connecting is through communication.

Do you talk to your pets? Do they seem to understand you at times? Can your pets make their wants and needs known to you? Pets can't speak English. So how do you know what they want?

The answer is that pets communicate to us through the use of their body language. A dog wagging his tail means that the dog is happy. On the other hand, a cat wagging her tail means that someone is probably about to get scratched! We've learned what these signs mean by living with our pets and by paying attention to what their bodies are telling us. The more we pay attention to these non-verbal cues, the more we come to understand our pets.

As much as 70% of communication between human beings is non-verbal in nature. With pets, 100% of how they communicate with us is non-verbal. So if you can learn how to read what your pets are telling you, you have learned the art of nonverbal communication.

The vast majority of therapy and counseling done in the world today is what is called "talk therapy." In this type of therapy, therapists and their patients work on problems and find solutions by talking about them. There is, however, a vast body of experiential awareness that is non-verbal in nature. Because of this, some therapists believe that the ultimate therapy would be one in which you would not have to talk at all. Have you ever been emotionally moved by a beautiful piece of instrumental music, or by a sunset, or by a walk in the woods, or by an affectionate nuzzle from a favorite pet? If so, you've experienced non-verbal therapy.

When exploring the world of animal-assisted mindfulness, especially when connecting with animals, don't focus so much on using words to describe what you are experiencing. Approach it from Being Mode rather than Doing Mode. Just enjoy the experience. As you do the exercises in this session, explore what it might be like to live in a non-verbal world. Mindfulness-Based Ecotherapy is more about experiences than about talking. It's more of a way of directly being in the world than about verbal communication. Communication with nature is easy once you get past the idea of words.

### **10.2 Your Animal Totem**

If you're a sports fan, you're no stranger to the fact that many professional sports teams are named after animals. There's the Chicago Bears, the Carolina Panthers, the Atlanta Falcons, the Philadelphia Eagles, etc. We also use animal names as terms of endearment (for example, "Teddy Bear") or as nicknames (Richard the Lionhearted, or King Arthur, whose name means "The Bear"). This tendency is a vestige of a time when we lived closer to nature. We choose these nicknames because certain animals have certain characteristics. In using these names for ourselves, our loved ones, and our sports teams, we are either consciously or unconsciously invoking the characteristics of those animals. We are using the archetypal energy of animals to make changes in ourselves.

Do you have an affinity for a certain animal? My wife and I both love cats, and she collects cat figurines and pictures. Other friends I know collect cows, pigs, bears, etc. When I ask people about their reasons for collecting a particular animal, the usual response is, *"I don't know, I just like cats (or dogs, or whatever)."* 

If you have a favorite animal, have you ever stopped to think about why? What is it about that particular animal that attracts you? There is an almost universal tradition in indigenous spiritual paths of taking a totem animal. Sometimes even whole tribes took on the name of a particular animal (The Wolf Clan of the Cherokee people would be an example). Obviously, such connections with the animal world are important. But why? Have you ever stopped to think about what this could mean?

Think about your favorite animal for a moment. You may have more than one favorite animal. If that is the case, pick the one that first comes to mind. Picture that animal clearly in your mind. It may help to do a mindful meditation while focusing only on your chosen animal. When you feel that you have established a connection in your mind with your animal, go on to the *My Animal Totem* exercise on the next page.

# **My Animal Totem**

Page 1 of 2

Name: \_\_\_\_\_

\_ Date: \_\_\_\_\_

Think about your favorite animal. Hold the picture of that animal clearly in your mind as you complete the questions below:

What is your favorite animal? Why?

What are the characteristics of your favorite animal (for example, if your favorite animal is a lion, you might include 'fierce' or 'independent')?

In what ways are you like your favorite animal (personal traits you share in common with your favorite animal)?

# **My Animal Totem**

Name: Date:

In what ways are you different from your favorite animal (personal traits you do not share in common with your favorite animal)?

Of those ways that you are different from your favorite animal, are there any characteristics you would like to have, but don't? For example, if your animal is a lion, and the lion is independent, and you don't see that quality in yourself, but would like to possess it, list it below:

How might your totem animal bring these qualities into your life? How could you draw upon the energy of the archetype of your totem animal to help you to live more fully in your True Self?

#### 10.3 Animal as Nurture

Therapists have a saying: "The map is not the territory." One meaning of this phrase is that the greatest psychotherapist in the world can never know all the subtle nuances of her patient's thoughts and feelings. You are your own best expert on what you are feeling or thinking at any given moment. By closely examining your True Self, and learning to trust that knowledge, you journey towards the person you wish to be.

Another meaning of the saying, "The map is not the territory," is that the way we perceive others is not the true way others actually are. Each



of us carries within ourselves our own representations of the people we meet. This is also true of the animals in our lives. We see them through our own personal lenses, assigning to them attributes and feelings that come from deep inside us. Think back to the story you created in *My Own Animal Legend*. Which animals were nurturing you on your journey? What qualities did they possess? The qualities you saw are projections of your own feelings and thoughts about these animals. In a way, they are the nurturing qualities you possess within yourself.

If you have pets, you're probably aware that they help you get in touch with your own inner nurturing qualities. Many animals instinctively respond to your own nurturing by nurturing in return. My cats know when I've had a bad day, and they come to me to offer comfort and affection in the same way that I offer my comfort and affection to them. I've learned a lot about myself from the way my animals respond to me, and the way I respond to them.

Even if you don't have pets, you can still take advantage of the nurturing qualities of animals by getting in touch with your own feelings about what nurturing animals represent to you. Symbolically, these thoughts and feelings represent our own primal urges.

Think about the totem animal you selected in the previous exercise. What qualities does this animal possess that are nurturing? What qualities does it possess that aren't nurturing? How can you use these qualities in your journey to your True Self?

#### **10.4 Your Animal True Self**

In her book, *Drawing Down the Moon*, Margot Adler tells of an experience she had with catching fish bare-handed. She was having very little success, until a shamanistic friend asked her to think of animals who are natural fishermen. Adler immediately thought of a bear. Her friend then advised her to *"become the bear."* She then pictured in her mind how bears caught fish. When she adopted the pose and the technique that bears use to catch fish, she began catching them bare-handed at a rapid rate.

From mythology and legend, we are all familiar with people who transform themselves into animals. There's the werewolf, and Dracula's ability to transform himself into a bat. There are legends about witches like Baba Yaga and the Skinwalkers of the Navajo who had the power to shapeshift. Unfortunately, we took those legends literally. What if they weren't about an actual physical transformation, but a transformation of the mind? If you could mentally transform yourself into an animal of your choosing, what would that look like? What would be different about the way you carried

yourself? About the way you thought about things? About the way you felt about the world and yourself? What could you do in such a frame of mind that you couldn't do as yourself?

Of course, I'm not talking about barking like a dog at your next business meeting! But what if you could embody the courage of a lion the next time you ask for a raise? What if you could take on the gentleness of a lamb at your next romantic encounter? What if you could be as wise as an owl the next time you needed a solution to a problem?

Think about your totem animal from the *My Animal Totem* exercise. What characteristics of your totem animal could help you to affirm and live in your True Self if you pictured yourself *becoming* that animal? Could you draw on the power and energy from your totem animal to help you to succeed in transforming yourself into the person you were meant to be? How?

### 10.5 An Attitude of Gratitude

Have you ever been thanked for doing something nice for someone? How did you feel afterwards? Did it make you more likely to want to help again in the future? Did it help the person who thanked you by making them more aware and more grateful to you in return for the gesture?

Imagine that you approached life with a sense of entitlement. Suppose you expected life to hand you everything on a silver platter. How long do you imagine it would be, with such an attitude, before you began to take things for granted? How long do you imagine it would be before you started demanding things?

Now imagine you approached life with a sense of gratitude. Suppose you were grateful for the air that you breathe, the food that you eat, the clothes that you wear, and the people in your life. Would it be possible to take things for granted with such an attitude of gratitude? Would it be possible to demand or expect things with such an attitude?

In Mindfulness-Based Ecotherapy we teach students to approach life with an attitude of gratitude. Being thankful to others, to nature, or to your own concept of the divine changes the way you think and feel. Even if you have no concept of a higher power or of the divine, being grateful to the Universe for providing for you changes the way you approach things. It changes your thinking.

Nature nurtures us by providing for us. Everything you eat, the air you breathe, the water you drink, the clothes you wear, everything you see, hear, touch, taste or smell is a product of nature. How often do you thank nature for this bounty?

One way to express gratitude is to commit a nurturing act in a spirit of thanksgiving.

Most, if not all, aboriginal peoples around the world provided offerings of one form or another to nature. These offerings could consist of bits of food, or libations (liquid refreshments poured out on the ground), or of colored ribbons, or of any form they chose with which to honor the spirit of nature.

Many Native American tribes offered pinches of sacred tobacco as a sacrifice when gathering healing herbs or plants. The Celtic peoples of Europe often tossed valuable silver vessels or finely crafted tools and weapons into sacred rivers and other bodies of water. This is where we get our

tradition of tossing coins into wishing wells. These were called "sacrifices" because it was the custom to only give their best to honor the spirits of nature.

One way to establish a two-way nurturing relationship with nature is to make such offerings. In order to receive nurture from nature, we must be willing to offer our own nurturing in return. This is only natural. Would you stay in a relationship that was not nurturing you? Likewise, we have no reason to expect nurture from nature if we are not willing to give it ourselves.

A first step in establishing this nurturing relationship is to always remember to ask nature for permission before engaging in any outdoor activity, and to thank nature when the activity is over.

How do you know that nature has granted permission? The answer to this question is sort of like trying to explain what it's like to be in love, to a person who has never been in love. The best answer you can give is, "You'll know it when it happens."

One way to know that nature has granted permission is to notice, after asking, what you may feel attracted to. Does something in the environment call for your attention? After asking permission, do you feel at peace, or uneasy? Open your heart and your senses, and be willing to accept the answers you receive.

If you don't feel that nature has given you permission, then find another place, or postpone your activity until another day.

If you do feel that nature has consented, then thank her by offering something. A libation of ale, or wine, or other refreshment may be poured on the ground, or you may leave a bit of bread or cheese or other food item. When I do workshops, we sometimes cover pine cones in peanut butter, then roll them in birdseed.

Whatever offering you choose, present it in a thankful manner. You may wish to express your thanks out loud, or you may simply remain silent and respectful while placing your offering. Whatever manner you choose to express your thankfulness, the act will change your perceptions about the natural world and your place in it. This act eases the spirit and gives you a sense of peace and gratitude for all that nature has provided.

When you have committed this nurturing act, you have opened the way for a reciprocal exchange of nurturing from nature to you, and back again.

To take the first step in establishing the cycle of nurture, complete the *Attitude of Gratitude* exercise on the next page.

## An Attitude of Gratitude

Page 1 of 2

Name: \_\_\_\_\_

\_\_\_\_\_ Date: \_\_\_\_\_

For this exercise, enter your sacred space. If you have not yet established a sacred space for yourself, find any natural spot outdoors that seems to call to you. This spot will be your sacred space for the purposes of this exercise. Ask the spot's permission before continuing. If you feel that you have been granted permission, then express your gratitude by making an offering of some sort. This offering can be food, or a libation, or a colored ribbon, or an act of nurturing like watering or pruning a plant or removing debris from the area. While engaging in this activity, remain open to nature's voice by performing a mindful breathing exercise or some other form of meditation.

After you have made your offering, sit quietly in your sacred spot and observe for a few minutes. Write down your observations by answering the questions below.

Did nature grant you permission for this activity? If so, how did this permission manifest itself?

When you made your offering, how did you feel? Did your perceptions of the location change? How?

When you made your offering, did you notice any changes in your thinking? If so, what changes?

## An Attitude of Gratitude

Name: \_\_\_

Page 2 of 2

Date: \_\_\_\_\_

If this is the first time you have ever established a nurturing relationship with nature by making an offering, did this act of gratitude change how you feel about yourself? In what ways?

If this is the not first time you have ever established a nurturing relationship with nature by making an offering, when did you first start the practice? How has the practice helped you to grow in your relationship with nature?

After you made your offering and began observing this sacred space, what did you notice?

How might the things you noticed or observed change how you feel about yourself?

Was anything you noticed nurturing to you? If so, how might it help you to live more fully in your True Self?

## 10.7 Establishing the Cycle of Nurture

The Attitude of Gratitude exercise is a first step in establishing a reciprocal nurturing relationship with nature. The next step is to create a cycle of nurturer. In order to receive nurturing, we must be willing to give nurturing in return. By opening yourself to the idea of being thankful to nature for her bounty, we are able to connect more fully to nature and to ourselves by removing obstacles to connection like ungratefulness, unwillingness, and indifference.

All relationships have difficulties. From time to time we argue with our loved ones, and disagree. The next time you find yourself in such a disagreement, practice the exercise below. It works with romantic



relationships, with parents and children, with family members, and with friends. It works with pretty much any relationship where people interact with each other.

The next time another person has a problem with you, try saying this to them:

"I understand that you are suffering. I am here for you. I hear you. I care. Please tell me how I may help."

The next time you have a problem with another person, try saying this to them:

"I am suffering. I see that you are here for me. I hear you. I care. Please help me."

These simple phrases, adapted from the *Four Mantras* by Thic Nhat Hanh, let the other person know that you value the relationship enough not to let the problem interfere with it. These phrases also let the other person know that they are valued, and that you care for them. These simple statements also open the door to helping both partners in a relationship feel heard and understood. This is true whether the relationship is a romantic one, or a relationship between parent and child, relative and relative, or friend and friend. In fact, these statements may even be used between relative strangers to foster communication and understanding.

Practice these phrases with a loved one a few times before going on to the *Cycle of Nurture* exercise on the next page.

# The Cycle of Nurture

Name:

Date:

If we expect to receive nurturing from nature, we must first expect to be willing to offer such nurture in return. Nurture is a two-way street. In order to establish the cycle of nurture with your own sacred space, first go to your sacred space and find a comfortable place to sit or stand. Next ground and center yourself by engaging in a brief meditation. Now ask permission for what you are about to do, and wait for a reply. If permission is granted, continue with the exercise below. If permission is not granted, find another place or wait until another day.

When you have received permission from nature, make an offering to express your gratitude, then sit or stand comfortably and recite the following three times to all the life present in your sacred space:

"I understand that you are suffering. I am here for you. I hear you. I care. Please tell me how I may help."

Once you have recited the above three times, open your heart and your mind and wait for an answer. This answer may come in the form of a visit from an animal, or the way the wind moves through the trees, or a sound, or just a feeling within yourself. If you don't receive an answer, end the exercise and try again on another day, following the same formula described above.

When you have gotten an answer, write your responses to the questions below.

What answer did you receive?

How do you plan to respond? In what ways may you nurture nature?

# The Cycle of Nurture

Page 1 of 2

Name:

\_\_\_\_\_ Date: \_\_\_\_\_

How might the actions described above (your plan to help nature) help you to receive nurturing from nature in return?

How might nature manifest its gratitude to you for your help?

How might you prepare yourself to receive this expression of gratitude?

How might establishing this cycle of nurture with nature help you to become the person you were born to be? To live more fully in your own True Self?

## **10.8 Reflections on Nature as Nurture**

"I think over again my small adventures. My fears, those small ones that seemed so big. For all the vital things I had to get and to reach. And yet there is only one great thing. The only thing. To live to see the great day that dawns, and the light that fills the world." - Old Inuit Song



Think about all of the things that have stressed you out in your life. How many of them were a product of the mind trap? That is, how many of them had to do with anxiety over things that had happened in the past, or that might happen in the future?

How many of them had to do with words and language? Could you worry about things if you had no words or language with which to fret over them?

As we learned in Section 10.1, nature doesn't communicate with words. Plants and animals can't talk. They make their wants and needs

known in other ways. To give and receive nurturing from nature, we must be open to learning nonverbal ways of communicating. Actions are more important than words when it comes to nurturing, so in order to establish a nurturing relationship with nature, we must be willing to act instead of merely talking.

While mindfulness involves leaving doing mode and entering into being mode, nurturing involves leaving talking mode and entering into doing mode. The doing mode of the nurturing cycle is about a different kind of doing than the type of doing that occurs in the mind trap. Nurturing is about doing activities that have positive emotional content rather than negative emotional content. Studies have shown that it is virtually impossible to dwell on our own problems when we are helping others with their problems. The more we nurture others, the more we are nurtured in return.

This is true of nature as well. If we are doing things to help nature, it is difficult to remain focused on the doing of the mind trap. By leaving the world of words behind, we are free to enter into a nurturing relationship with nature and to do things that help both nature and ourselves.

We are a part of nature. The more we embrace our own capacity for nurturing, the more nature will offer nurture in return.

## Session 11: Nature as Healer

Research continues to demonstrate the healing power of nature. People in hospital rooms that have windows overlooking a garden recover faster than those who do not. People who swim with dolphins recover from depression more quickly than people who take antidepressants. Children with ADHD who play outdoors regularly display fewer symptoms than those who do not. These are just a few examples of the many beneficial effects of the healing power of nature. Mindfulness-Based Ecotherapy (MBE) helps you to connect to this healing power



## 11.0 Animal as Healer

Humans are mammals. Mammals nurture and care for their young. During this period of nurturing in infancy, we form bonds that affect how we approach others for the rest of our lives. There is a whole area of psychology, called Attachment Theory, which studies how these relationships are formed, and how they cause us to act in the ways we do. If you've had negative attachments in your childhood, it may be difficult for you to connect with other people in positive ways. Pets afford people who've experienced negative attachments the opportunity to form positive attachments in non-threatening ways.

Animals have been used in schools, in therapeutic settings, and in nursing homes to help individuals form positive attachments. The reason this works is that people have a natural instinct to nurture and to be nurtured. Through this nurturing, we are healed.

## **11.1 Animal Assisted Healing**

As mentioned in Section 0.6, there is a branch of psychotherapy known as *Animal-Assisted Therapy*. In this broad category of ecopsychology, animals help to facilitate therapeutic interventions. When animals nurture us in this manner, healing takes place in a realm beyond the words of traditional "talk therapy."

Since animals cannot rely on words for communication, they are much more sensitive to other means of communication. They can read our body language, our pheromones, our facial expressions, and the tone of our voices. This ability makes them excellent assistants in more experiential forms of therapy.

Studies compiled by Palley, et al in 2010 have shown that spending time with pets has the following effects on humans:

- The breathing rate slows down
- The heart rate slows down
- The blood pressure decreases
- Stress hormones are reduced
- Endorphins (the body's natural painkillers) are increased
- The immune system is strengthened

- People become calmer and more relaxed
- Perhaps not surprisingly, the animals also become more relaxed!

All of the characteristics listed above are obviously healing characteristics, so animals are great natural physicians!

To experience some of the healing power that animals can offer, try the Animal-Assisted Healing exercise on the next page. If you do not have a pet of your own, you may borrow one from a friend or visit a petting zoo. This exercise may be performed with any friendly four-legged friend. If you have allergies, take that into consideration when selecting your animal "therapist."

## **Optional Activity: Medicine Stick**

A Medicine Stick, also known as a Prayer Stick or a Spirit Stick, is used by many Native American tribes to make offerings and petitions to the spirit world for healing.

It is a stick, usually about the length of your forearm, which has been decorated with feathers, bits of leather, stones, shells, or other natural objects. Once it has been completed it is usually consecrated in some sort of blessing ceremony. Thereafter it is held when praying, making offerings, or asking nature for permission to use her resources.

For this activity, create your own Medicine Stick. If possible, try to use objects that you have found in nature yourself rather than purchased objects. This will give your Medicine Stick a more personal meaning to you. Decorate it with signs and symbols that mean something to you personally. You may carve them into your stick or paint them on it.

When you have completed your Medicine Stick take it with you the next time you go to your sacred space. Hold it overhead as you ask permission from your sacred space, and when you give thanks to nature for your blessings. The more you use it, the more special it will become to you. The more special it becomes, the more you give it the power to heal.



198

Page 1 of 3

Date:

# Animal Assisted Healing

Name: \_\_\_

For this exercise you will need an animal assistant. You may use your own pet for the exercise. If you do not have a pet, you may wish to borrow one from a friend or neighbor, or visit a petting zoo if there is one near you. Don't attempt this exercise with a wild animal. If you have allergies, select an animal you're not allergic to, if possible.

To engage in the Animal Assisted Healing exercise, complete the following steps, then go on to answer the questions on the next page.

- 1. Find a space, preferably outdoors, where you and your animal assistant may be undisturbed for the duration of the exercise.
- 2. Begin by taking your pulse. Write down your heart rate on the worksheet on the next page, or just make a mental note of it for now.
- 3. Ask your animal assistant for its permission and help in completing this exercise, and wait for a reply. Read the animal assistant's body language for signs that permission has been granted. If it has not, or if the animal seems uneasy in any way, postpone the activity until another time.
- 4. Once permission has been granted, thank your animal assistant by giving him or her a treat of some sort.
- 5. Bond with your animal assistant by grooming or petting it.
- 6. When you feel a bond has been established, think of a situation in which you need healing help. If you do not have such a situation, just enjoy the experience of being with your animal assistant.
- 7. Play with your animal assistant in some way. If your animal assistant is a dog, you may toss a ball or a stick. If a cat, you may offer it a bit of string. If some other animal, find a way to engage in a playful activity with it.
- 8. When you have finished playing with the animal assistant, thank it once again and express your gratitude by offering it another treat.
- 9. Take your pulse again.
- 10. Dismiss your animal assistant in a kind and gentle way.

When you have completed all 10 steps above, go to the worksheet on the next page and answer the questions.

# **Animal Assisted Healing**

Page 2 of 3

Name:	Date:	
RESTING HEART RATE AT THE BEGINNING OF THE EXERCISE:	beats per minute	
How did your animal assistant grant you permission to do the exercise?		
How did you choose to bond with your animal assistant? How did he/she resp	bond?	
How did your animal assistant choose to bond with you? How did you respon	d?	

Before playing with your animal assistant, did you think of a situation in which you needed help? Did playing with your animal assistant change the way you thought about the situation? How?

## **Animal Assisted Healing**

Did you notice any change in your thoughts, feelings, or overall mood after the exercise? If so, what?

How might animal assisted healing help you to live more fully in your True Self?

RESTING HEART RATE AT THE END OF THE EXERCISE: \_\_\_\_\_\_ beats per minute

Did your resting heart rate increase or decrease during the exercise (circle one)? INCREASE | DECREASE

\_\_\_\_\_ Date: \_\_\_\_\_

## **11.2 Reflections on Animal Assisted Healing**

If you are like most people who engage in the Animal Assisted Healing exercise, you probably experienced a decrease in your heart rate from the beginning of the exercise until the end of the exercise. Of course, if your play with your animal assistant involved running or jumping, the opposite may have been true, but overall most people become calmer and more relaxed after engaging in animal assisted healing.

McConnell, et al (2011) revealed that people who owned pets enjoyed the following health benefits:

- Pet owners are less likely to die within 1 year of having a heart attack than those who do not own pets
- Medicare patients with pets (especially dogs) had fewer physician visits than similar patients without pets
- HIV-positive men reported less depression than similar men without pets
- People with severe ambulatory disabilities (e.g., spinal cord injuries, traumatic brain injury) who were given a service dog showed well-being improvements

In addition to the research by McConnell, here are some more studies on the power of animal assisted healing:

- Covert, et al (1985) found that children trust their pets and confide in them when they have a problem. They also play with their pet when feeling stressed.
- Fine (2000) Demonstrated that having animals present in a therapy session helps to modify the emotional climate of the room. Pets seem to have a calming effect that moderates strong negative emotions.
- Salomon (1995) found that nine to thirteen year olds with higher scholastic performance reported seeking more emotional support from animals when they suffered with internal discomfort or felt lonely, compared to those with lower scholastic performance.
- Levine and Bohn (1986) found that children who live in homes where a pet is considered to be a member of the family were more empathetic than children in homes where there was no such pet.
- Covert et al. (1985) found that adolescents who owned pets had higher self-esteem scores.
- Melson (1990) found a positive association between attachment to pets and self-esteem in kindergarteners.

There's a reason that humans have had relationships with our four-legged brothers and sisters for millennia. They nurture us, and we nurture them. By their nurturing, we are healed.

### **11.3 Material Possessions and Healing**

As mentioned in Section 4.0, the only things we really need are food, clothing, shelter, and love. Everything else is a luxury item. The society we live in conditions us to believe that material possessions are the key to happiness. We tend to reinforce this when we buy each other gifts in an attempt to purchase love and affection. But what we're really teaching each other when we do this is that the gifts are more important than the giver.

This belief that owning things is the key to happiness is not very conducive to developing healing relationships with other people, or with nature. In fact, many of the things that cause us stress come from our desire to purchase more and more in our never-ending pursuit of happiness.

To illustrate how material possessions can interfere with healthy relationships, go back to your *Things That Cause Me Stress* from Section 2.1. How many of those things have to do with material possessions? List them in the exercise on the next page.

page 1 of 2

Name: \_\_\_\_\_

\_\_ Date: \_\_\_\_\_

Go back to your *Things That Cause Me Stress* from Session 2.1. How many of those things have to do with material possessions? That is, on your list of things that cause you stressful or depressing thoughts, how many of them have to do with the purchase, rental, or ownership of material goods? For purposes of this exercise, "material goods" may also include intangible goods such as stocks, bonds, insurance policies, medical bills, rental and lease fees, etc.

Once you have identified these items from your *Things That Cause Me Stress* list, write them below:

1.	
18.	

Now go back again to Section 7.1 and look at your list of *Things That Keep Me from Feeling Connected*. How many of those things have to do with material possessions or the worries they cause? List those in the exercise on the next page.

## **Anxiety from Material Possessions**

page 2 of 2

Name: \_\_\_\_\_ Date: \_\_\_\_\_

Look at your list of *Things That Keep Me from Feeling Connected* from Session 7.1. How many of those things have to do with material possessions or the worries they cause? List them below:

Now find your list of *Ways I'd Like to Feel Connected* from Session 7.3. How many of those have to do with material possessions? List those in the exercise on the next page.

## **Material Possessions as Aids to Connection**

Name: \_\_\_\_\_ Date:

In Session 7.3, find your list of Ways I'd Like to Feel Connected. How many of those have to do with material possessions? In other words, you are looking for items on the list in Session 7.3 that are material possessions that help you to feel a spiritual, divine, or numinous connection to nature, to your loved ones, and to yourself. When you have identified those items, list them below.

1.	
5.	
6.	
7.	
8.	
9.	
10.	

What did you learn about yourself from doing these lists? What did you learn about your relationship to material goods?

## **11.4 Connecting and Healing**

There is a relationship between feeling spiritually connected and healing. In a 2007 meta-analysis on this relationship, Dyer found that the odds of survival for people who scored highly on spiritual measures were 29% higher than those who scored lower in spiritual involvement.

Dyer also examined a number of studies that indicated that meditation is associated with positive changes in immune function, reductions in cardiopulmonary and gastrointestinal tract symptoms in cancer patients, beneficial changes in blood pressure and heart rate, and decreased mortality risk, all of which may be related to long-term health.

This meta-study also found that the type of spirituality wasn't as important as the fact that participants had some sort of spiritual practice. For purposes of this study, agnostic and atheist Buddhists were included, with similar results. Using our definition of "spiritual" as "connected to something larger than self," even people who have no concept of a higher power or of the divine can reap the healing benefits of connecting.

Looking back on your lists on the exercises *Anxiety from Material Possessions* and *Material Possessions as Aids to Connection*, did you learn anything about the relationships between material possessions and spirituality? Do material possessions act more often as aids to spiritual connection, or as deterrents to spiritual connection?

If spirituality leads to healing, and material possessions often act to hinder us from achieving high levels of spiritual connection, what does that say about the relationship between material possessions and healing? Perhaps there is a reason that so many advanced practitioners of spiritual paths around the world practice asceticism.

### 11.5 Chaos and Order

Nature is all about balance. In order for new life to begin, old life must pass away. The seeds that fall in autumn contain the beginnings of new life in the spring. The circle of life and death is neither good nor bad. Each half of the cycle depends on the other for its existence.

Consider the seasons. The winter solstice marks the longest night of the year. From that day forward, days get longer and longer until the summer solstice, which is the shortest night of the year. At midsummer the days begin to grow shorter and the nights grow longer until the winter solstice returns again, marking off a lighter part of the year and a darker part of the year.



All life on earth exists in a perpetual balance of chaos and order. Chaos represents the forces of death, darkness and decay, and order represents the forces of life, light, and growth.

Humans and animals live balanced between these forces of chaos and order. The ideal life is one that strives for a balance between these forces. To live a life ruled by chaos is to live without direction and purpose. Such a life is one of death, darkness, and decay. On the other hand, to live a life ruled by order is to become obsessive about everything, always chasing after an orderly perfection that does not

exist in the natural world. Finding balance between the forces of chaos and order allows one to live a life of purpose without engaging in compulsive, controlling behavior.

Carl Jung believed that all human beings contain within them the potential for all behaviors, both "good" and "bad." According to Jung, the Persona is the mask we wear in our everyday lives. It is the face we present to others. The Persona represents who we think we are, and who we would like to be. The Shadow, on the other hand, represents all those traits we wish to suppress in ourselves. All our anger, fears, and negative emotions and behaviors are pushed down into the Shadow and denied expression in the Persona.

Jung believed that the key to mental health was a process called *individuation*. Individuation involves striking a balance between the Shadow and the Persona. The Shadow represents the forces of chaos and darkness within an individual, and the Persona represents the forces of order and light. While the Shadow contains all of our darker and more negative emotions, it is also the seat of creativity. To deny the existence of one's Shadow is to deny one's own ability to be creative. However, allowing the Shadow to rule one's life creates a situation where the individual is ruled by the forces of chaos and darkness. Jung saw psychoanalysis as the process by which we balance light and darkness within ourselves, thus achieving individuation.

Some moral, religious and ethical systems try to deny the existence of our darker impulses. These systems focus solely on the Persona: The face we present to others. The more such systems suppress the darker impulses in the Shadow, the more unbalanced the individual becomes. In such a case, the Shadow becomes a pressure cooker with no means to release the pressure. In extreme cases, the pressure cooker blows, leading to dysfunction and even psychosis.

Mindfulness-Based Ecotherapy recognizes the need to balance Persona and Shadow. By acknowledging our darker impulses, we open the door to creating this balance, leading to individuation. Many people think that acknowledging our darker impulses means having to act on these impulses. Nothing could be further from the truth. Suppose someone has done something that leads you to be angry with that person. Your first impulse might be the desire to retaliate in some way by returning anger for anger, or by hurting that individual in some way. Those who focus only on the Persona would attempt to suppress and deny this impulse, even though the desire to retaliate is a perfectly normal reaction to being angered. The angrier such a person becomes, the more he tries to suppress that anger, until he reaches boiling point and reacts explosively to the situation.

In Mindfulness-Based Ecotherapy we seek to restore balance by acknowledging this impulse. Instead of swallowing our anger, we would recognize it as a darker impulse. But instead of returning anger for anger, we strive to express that anger in positive ways; perhaps by confronting the source of the anger and saying to the person, "You know, I really felt angry when you did \_\_\_\_\_\_. I don't want to be angry with you. What can we do to resolve this situation?"

As much as we might sometimes like to think otherwise, we are not separate from nature. A huge body of research confirms that our environment and the seasons affect our moods and behavior. If you think about it for a moment, you will probably find this to be true for yourself as well. Do you find yourself becoming more contemplative and introspective during the winter months? Do you become happier and more outgoing in the summer months? Does a walk in the woods improve your mood? If so, you are not alone. The tools of Mindfulness-Based Ecotherapy allow us a tangible symbolic representation of these inner states of being. Just as the seasons move back and forth between cycles of light and darkness, so our own moods and feelings cycle between lighter and darker times. Celebrating the changes of the seasons and the cycle of life allows us to acknowledge both our lighter and our darker impulses in a contemplative and meditative way. By acknowledging them, we restore balance to our lives and to our own spiritual journeys.

### **11.6 Healing Rhythms**

Mindful awareness helps us to know our bodies and their complex cycles. Mindful awareness also reminds us that when troubles come, whether in mind or body, it is helpful to remember that *"this too shall pass."* A step in becoming aware of how these cycles influence us is to actually chart them and look for any patterns we may find. The following page is a journal page you can use to monitor the comings and goings of your various cycles.

Here's how to use the journal page: You may wish to make several copies of the page so that you can chart your progress for a number of weeks or months. The page is divided up for each day of the week. For any situation in which you feel the need to monitor what your body's cycles are doing, note the day and time, then move to the next block and describe your mood. It's a good idea to monitor both your positive and negative moods so that you'll know when you are more likely to have each. Next, move to the *Situation* block and record what's going on at the time. Try to avoid the obvious; for example, if you just had a fight with your boss, then it's perfectly understandable that you might be in a bad mood. Try to note subtler shifts of mood; we're plotting your body's natural biorhythms here, and those natural biorhythms can be corrupted by outside influences like fights with your boss.

Next, in the columns marked *Outdoor* and *Indoor* write whether you were indoors or outdoors when you made the observation. See if being outdoors has any different overall effect than being indoors, and vice-versa. You may wish to write a specific location under the appropriate column, to see if there is a specific location that may be affecting your mood.

Keep doing the chart until you feel confident that you are mindful of your body's various cycles and moods. You can use this information to your advantage by avoiding any major decisions or interactions when you're cycling towards a less productive mood, or by saving the important activities for when you are more likely to be operating at peak efficiency. For example, if you know you tend to be more tired and irritable in the evenings at the first of the week, you might want to postpone any important decisions until the mornings of the later days of the week.

When you have established a fairly consistent pattern with your moods and their cycles, you may use this information to your advantage to heal yourself and your relationships.

# **Biorhythm Journal Chart**

Name: \_\_\_\_\_ Date: \_\_\_\_\_

DAY	TIME	MOOD	SITUATION	OUTDOOR	INDOOR
MONDAY					
TUESDAY					
WEDNESDAY					
THURSDAY					
FRIDAY					
SATURDAY					
SUNDAY					

## 11.7 True Self and Healing

We are nearing the end of our journey together. The next session, *Living in True Self*, has been the ultimate destination, and we are almost there. Upon finishing Session 12 you should have a much better understanding of who you are, and how to live as the person you were meant to be.

So how does one live in True Self?

When a person has integrated Shadow and Persona and has balanced the forces of chaos and order, that person has the ability to live in True Self.



We all have a vision of how we see ourselves, called the *Perceived Self.* We all also have a vision of how we would like to be. This vision is called the *True Self.* When the Perceived Self and the True Self are evenly matched, a person feels calm and at peace with herself and with the world, but the farther apart the Perceived Self and the True Self are, the more chaotic and stressful her journey will be.

When the Perceived Self and the True Self are far apart, there are two possible solutions to bring them back into balance. The first is to bring the Perceived Self more closely in alignment with the True Self. The second is to bring the True Self more closely into alignment with the Perceived Self. In reality, most people achieve individuation, and therefore the ability to live in True Self, by moving the Perceived Self and the True Self more closely towards each other so that they meet in the middle.

The Perceived Self is ruled by chaos, and the True Self is ruled by order. The way to move the Perceived Self more closely towards the True Self is to see that a truly balanced person needs a little chaos in their lives, because that's where the creativity comes from. The way to move the True Self more closely to the Perceived Self is to see that a person needs a little order in their lives as well, because that's where stability and confidence come from.

The way to determine which direction to go when aligning your Perceived Self and your True Self is to think about the seasons of the year, and the cycles of life and death they bring. These cycles are a dance between the forces of chaos and the forces of order. Both light and dark are necessary in order to find balance, as are life and death, growth and decay, Shadow and Persona. Do you have more chaos in your life, or more order? Do you have a balance between the two? Are you comfortable with finding that balance if you do not have it?

A person who is perfectly balanced between the Perceived Self and the True Self is a person who is spiritually connected. Such a spiritually connected person does not need material possessions to feel better about themselves. Their self-esteem and self-confidence are generated from within. Their sense of value comes from what they are, and not from what they own.

When we attain this level of balance and mastery, the power of nature has healed us.

## Session 12: Living in True Self

Do you remember a time when you knew exactly who you were, what you wanted to be, and where your life was going? When you do something that isn't healthy for you, or make a mistake, which part of you is it that recognizes the mistake? What part of you is it that holds the highest dreams and aspirations for your life? Mindfulness-Based Ecotherapy (MBE) recognizes that part of you as your *True Self.* The ultimate goal of Mindfulness-Based Ecotherapy (MBE) is to realize your True Self, and to live in it.



### 12.0 Per Ardua ad Astra

I was born the year after the United States entered the space race, in 1959. My childhood was spent watching rocket launches and lunar landings. Television and movies of the time were filled with spacemen exploring strange new worlds and seeking out new life and new civilization. More than anything else, I wanted to join them and to be an astronaut when I grew up.

Then I had my first eye exam.

It turns out that I had an astigmatism. Astronauts have to have perfect vision, so at the ripe old age of nine years old, when men were walking on the moon for the first time, I was told that I had no chance of being an astronaut.

I was depressed about it for several years, until I decided that there was no use beating myself up over a minor twist of fate. So instead I asked myself what it was about being an astronaut that was attractive to me, and what other careers might offer the same or similar experiences.

The answer I came up with was that it was the adventure of seeing places and things that nobody had ever seen before that made being an astronaut so desirable. So would it be possible to do that here on Earth?

The next step was to think about what sorts of careers might give me the chance to be an explorer. I examined several possibilities before deciding to major in Experimental Psychology. The idea of discovering things about the mind that no one had ever experienced before excited me even more than the idea of walking on the moon!

The final skill of Mindfulness-Based Ecotherapy is living in True Self. My experience with having to change career directions very early in life taught me to look behind the mask to find the meaning. I thought that being an astronaut was the only way to live in my own True Self, until that option was no longer available to me. But after a little soul searching I found a career that was even more exciting.

In this session we will discuss what it truly means to live in True Self, and how to find all of the characteristics and traits that make us who we are. We'll also talk about how to dig a little deeper to find the meaning behind the masks we wear with others and with ourselves.

## 12.1 Mindful Awareness of the True Self

Ponder this phrase for a moment: "I truly love myself."

What sort of feelings did that sentence generate? What sort of thoughts? Sometimes we get caught up in the idea that loving ourselves is somehow selfish or egotistical. But let's think about that for a

moment. If you don't love yourself, is it really fair of you to expect anybody else to love you? Not only that, but if you don't love yourself, and you're in a relationship with someone who loves you, eventually you might find yourself thinking along these lines, either consciously or unconsciously:

"I don't really love myself, yet this person says they love me. If I don't love myself, yet this person says they love me, then there must be something wrong with him/her! How could a 'normal' person love someone like me, when I can't even love me?"

Of course, the above paragraph is exaggerated just a bit, but there is some truth to it from time to time. If you don't really love yourself, then you can't really show others how to love you in the way you'd like to be loved.

## **12.2 Personal Truths**

Think back to the image of your True Self that you have been creating since you began this course. Take off all the masks you present to the rest of the world, and ask yourself, *"Who am I, really?"* Be as honest as possible when answering this question.

The purpose of the exercise in the next section is to discover your personal truths. Personal truths are the unwritten rules we have chosen to live our lives by. Some examples of personal truths would be:

*"I am a creative person" "I care about those around me" "My relationships end in disaster"* 

Think about your own personal truths for a moment before going on to the next page. This should be an open and honest "warts and all" assessment that includes all of your thoughts about yourself and your own identity. List both your positive qualities and negative qualities.

It may help to center yourself first by taking a few deep breaths, and to ground yourself by stating a few personal affirmations. If necessary, try a little basic mindful meditation before looking deeply inside of yourself to discover your personal truths. When you feel you are ready, go on to the next page and complete the exercise there.

# **My Personal Truths**

Name: \_\_\_\_\_ Date: \_\_\_\_\_

What are some of the personal truths by which you live your life? List as many as you feel necessary in the space below. Use extra paper if needed:

1.	
3.	
4.	
5.	


In what positive ways have your personal truths helped you to live the life you want to live? List them below:

1.	
3.	
4.	
5.	

In what ways have your own personal truths hindered you from living up to your own potential? From living the life you would like to lead?

1.	
2.	
3.	
4.	
5.	

In what ways could you change your personal truths to help you to live up to your own full potential? List those changes below:



### **12.3 Turning Negatives into Positives**

What did you learn about yourself in the previous exercise? Were you surprised by anything you learned?

Now go back to your list of personal truths, and put a check mark beside the ones that are helpful. Circle the ones that are less helpful. Take the less helpful ones, the ones you have circled, and try to change them into more positive personal truths in the space below. For example, one of the personal truths you listed might say, *"All my relationships end in disaster."* 

A more positive way of stating this might be: "In the past, I've had relationships that have disappointed me, but I choose to learn from my mistakes and move on so that I may grow as a person."

A few pointers to look for while rephrasing these statements:

Try to avoid rephrasing in ways that are global, external, and permanent. A global statement is one that is true in all situations at all times.

An example of global thinking would be, *"I am an unlovable person."* A better way to phrase it might be, *"I am a lovable person who sometimes does unlovable things."* 

An external statement would be one in which your personal truth is derived from circumstances which are beyond your control; i.e., things external to you. An example would be, *"People treat me with disrespect."* 

While this may be true on occasion, you really have no control over how other people treat you. The behavior of others is an external event beyond your control. What you can control is how you react to the way you are treated. One way to rephrase the above statement would be, *"I can't help the way others treat me, but I can change the way I react to them."* 

A permanent statement is one that assumes that this is the way things have always been, and this is the way they will always be. An example would be, *"I can't help it, that's just the way I am."* One possible way to rephrase that statement would be, *"I've usually reacted a certain way in the past, but I am in control of my life, and from this moment forward, I choose to react* in a different manner this time and every time in the future so that I may get different results."

Think about your circled responses from the previous page, then go on to the next exercise, *Positive Affirmations of My Personal Truths.* 

Rephrase all of your circled responses on the next page so that they are positive affirmations rather than negative ones. Remember to keep away from global, external, and permanent thinking.

## **Positive Affirmations of My Personal Truths**

Name: \_\_\_\_\_ Date: \_\_\_\_\_

Rephrase any circled responses from the previous exercise, *My Personal Truths,* so that they are more helpful to you in achieving the life you would like to live:

1.	
2.	
5.	
6.	
7.	
8.	

Was this exercise difficult for you? Why or why not?

Did you notice any recurring themes? Were these themes positive or negative?

How could you adapt more positive personal truths to help you live the life you would like to live?

#### 12.4 Radical Acceptance of the True Self

You can never love another until you truly love yourself. The first step in learning to love yourself is to truly accept who you are. The first step in learning to accept who you are is to accept yourself with all your perceived flaws and imperfections, but also with all your good qualities. Give yourself permission to make mistakes once in a while.

It's been said, "When you lose, don't lose the lesson." The idea here is that each mistake can be an opportunity for learning and growth. The Positive Affirmations of My Personal Truths exercise is a way

to turn perceived negative qualities about yourself into positive personal truths.

Now go back to all the personal truths you placed a check mark by on the *My Personal Truths* page. Add those to the ones you rephrased from the *Positive Affirmations of My Personal Truths* page. The list you've created is a basic sketch of your True Self. One way to look at your True Self is to accept that your True Self is the person inside of you that feels loved by others, and feels loved by you. When problems arise in our lives, it is usually because we have lost sight of our True Selves, so it is important to know who we really are and what we really want.

The way this often plays out in relationships, is that we sometimes become so involved with the other person that we give up our True Selves in the process. Think back on any negative relationships you may have had in the past. Did you give up a part of your True Self in an effort to sustain that relationship? If so, how did that turn out?

Healthy relationships do not require that we sacrifice who we really are for the sake of another. We can compromise with our partners or other loved ones, but that compromise should never come at the cost of a part of ourselves, especially if we are living in True Self. One way to prevent this from happening is to ask yourself, "Am I doing this because this is what I want to do, or am I doing it because I'm afraid I'll lose this person if I don't?"

It's one thing to do things for another person because you *want* to do it; it is quite another thing to do things for another person because you feel

## **Optional Activity: Vision Quest**

The Vision Quest is a time-honored rite of passage common to shamanic tribes throughout the world. It is used to determine life's purpose. The Vision Quest may take on many forms, but for this optional activity we will be using the form of the all-night vigil.

If you choose to do this activity, first find a place that calls out to you. It may be your sacred space, or some other place that feels full of energy to you. Make sure it is a place that you will be undisturbed for the duration of the night. Dress in comfortable, loose-fitting clothing. You may wish to take a blanket with you to ward off the chill night air. When you have arrived at your sacred space, first ask permission to use the space, then make an offering and express gratitude. Next, sit or stand comfortably and ground and center yourself. You may wish to perform a mindful meditation like mindful breathing, the sensory integration meditation, or the Tree of Life meditation. It may help to build a campfire or to light a candle to give you a center of focus.

Once you feel you are ready, ask the Universe to reveal your life purpose to you, and wait for a reply. Sometimes this reply may come as a vision, or a dream, or just as a feeling in your spirit. Stay awake all night if possible, and greet the dawn with open acceptance.

Look for messages from the environment. Do the trees speak to you? Are you visited by any animals? A visit from your totem animal would be especially powerful at this time.

When your life's mission is revealed, greet the dawn and offer thanks.

If your mission is not revealed, try again at another time, after preparing yourself by a period of meditation, fasting, and thanksgiving. obligated to do it. One way to tell the difference between doing it because you want to and doing it because you have to is to ask yourself, "Would I feel guilty if I didn't do this?"

If the answer to this question is, "yes," then it is likely that the other person has asked you to step outside of your True Self and do something out of character for you.

Before going on to the next section, find a mirror. It's better to have a full-length mirror for this exercise, but if you don't have one available, a hand-held mirror will work. This exercise will work even better if you have access to a calm reflecting pool of water somewhere outdoors.

Look into the mirror, and on the next page, describe what you see when you look at yourself. Pay attention to details, and list as many as you can.

# What I See when I Look in the Mirror

Name:	Date:

Look into a mirror, preferably a full-length mirror, and describe what you see in as much detail as possible. Use the space below to record your observations and descriptions.

#### 12.5 The Mirrored Self

Now go back to what you wrote on the previous page. How much of what you wrote had to do with physical appearance, and how much of it had to do with your inner experience of yourself? Are the two related?

Western culture tends to focus a great deal on appearances. We've been conditioned in our society to believe that our external identity defines who we are. In other words, how we look tends to dictate how we feel. If we don't consider ourselves attractive, our self-esteem suffers and we feel insecure about ourselves.

What we tend to forget is that the opposite viewpoint can be true as well. That is, how we feel about ourselves can dictate how attractive we appear to others. Have you ever met someone whose poise and self-confidence immediately made them more attractive to you? Such a person has learned to accept their body with all of its flaws and imperfections, but also with all of its assets and good points. Their attitude and how they feel about themselves has actually worked to make them more attractive to those around them.

Go back to your list again. If you wrote anything about your physical appearance that was negative, think of at least two positive things about your appearance. For example, if you wrote, *"I don't like my nose,"* you might write, *"I have a nice smile,"* and, *"I like my eyes."* 

If you have any positive character traits listed, think about how those traits manifest themselves in your body. As you focus on the positive aspects of yourself, do you notice any changes within your own body? Do you stand up straighter when you meditate on your positive qualities? Do you feel muscle tension beginning to evaporate when you think about your positive character traits? Make it a part of your daily routine to look at yourself in the mirror for a minute or two, focusing only on the positive. And don't forget to smile at yourself while doing so!

Feel what this positive energy does to the way you carry yourself.

#### 12.6 Nature and the Mindful Body

In early childhood, we are not aware of ourselves as separate beings. We see ourselves as a part of our parents. The moods and feelings of our primary caretakers become our moods and feelings, and vice-versa. It's like language. If you grew up in a Spanish-speaking household, you'd speak Spanish. If you grew up in an English-speaking household, you'd speak English. Likewise, we learn our emotional language from the people who shape our childhood.

As we mature, we gradually develop a sense of identity; a sense that we are individuals. We become separate from the people who raised us. There are positive aspects to this idea of separation. If we develop our own sense of identity, we learn to be responsible for our own physical and emotional wellbeing. We learn that we are responsible for our own happiness, and that others are responsible for their own emotions as well. However, sometimes we can take this idea of separation too far. When this happens, we come to think that the environment around us has no impact on us, and that we have no impact on the environment.

In reality, we are not separate from the environment in which we live. When we go out into nature, physiological changes occur. Our heart rates slow down, our blood pressure decreases. Our minds become more open and accepting. In short, nature gives us a sense of calmness and wellbeing. Even if you live in an urban environment, you can reap the benefits of these physiological changes by incorporating houseplants into your living space, or by listening to recordings of natural sounds like waterfalls, rainstorms, or crickets chirping.

Our actions change our environment. What we do to the Web of Life, we do to ourselves. If we pollute the water table, we eventually find ourselves drinking polluted water. If we poison the food chain, we eventually find ourselves eating tainted food. These toxins then become a part of us. This idea can be extended to emotional pollution as well. If we act in emotionally toxic ways, we will eventually find that others respond to us in the same way. Could it be that our tendency to emotionally pollute the environment is somehow linked to our tendency to physically pollute the environment?


Nature teaches us that we are not separate from the natural world, and that the natural world is not separate from ourselves. We need nature to survive. We need nature to thrive. And nature needs us. Part of living in True Self is the simple acceptance of these facts.

As you bring your consciousness into closer alignment with your own image of your True Self, meditate on the role nature has to play in teaching you more about your body and the way it interacts with the natural world. You may try meditating both indoors and outdoors. If you do this, note any differences in the way your body experiences itself indoors and outdoors. In doing so, you will learn more about how your True Self manifests itself. You will also learn more about your own place in the world.

#### 12.7 Wise Mind and Communication

#### "Allow others to live as they choose, and allow yourself to live as you choose." – Richard Bach

Without communication, there could be no relationships. The main, if not the only, cause that relationships develop difficulties is poor or misunderstood communication. Thinking back to the concept of Wise Mind as a harmony of Emotional Mind and Rational Mind, let's apply Wise Mind to



What do you see?

communication. What would a balance of emotional and rational communication look like? Could it be that the Wise Mind of communication is the ability to make our emotional needs known in a calm and rational manner, without blaming, shaming or trying to 'guilt' our partners into submission?

A part of this Wise Mind of Communication is to take responsibility for our own emotional wellbeing, and to expect

the same of others.

Look at the picture to the left and describe what you see. If you see the picture in more than one way, describe the first thing that you notice in the picture.

Some people see a rabbit in the picture to the left. Some people see a duck. Some people see both immediately. Can you see both the rabbit and the duck? Which did you see first?

Suppose you saw the rabbit, but didn't see the duck. Further suppose that your partner saw the duck but didn't see the rabbit. Who would be right? Who would be wrong?

The answer, of course, is that there is no right or wrong answer. Both the rabbit and the duck are in the picture. If you saw the rabbit, and your partner saw the duck, you'd both be looking at the same picture and coming to different conclusions. Neither of these conclusions is right, and both are.

Think back to a past disagreement you may have had with your partner. Was it truly a case of *"I'm right and (s)he's wrong,"* or were you both looking at the same picture and coming to different conclusions about what was there, based on your own experiences of the situation?

When you communicate from Wise Mind, you come to realize that you are responsible for your own emotional wellbeing, and that is *all you are responsible for*. Likewise, when you communicate from Wise Mind, you are aware that your partners are responsible for their own emotional wellbeing, and that is *all they are responsible for*. No matter how much you try, you cannot force someone to see things your way unless they are willing for it to happen, and vice-versa. Wise Mind realizes that you see the rabbit, and your partner sees the duck, and that's okay. You're each entitled to your own viewpoint of the situation. Wise Mind realizes that what you are not entitled to is the right to invalidate your partner's thoughts, feelings or opinions. Wise Mind knows how to agree to disagree.

A part of living in True Self is learning to free yourself from emotional dependence and codependence on your family and/or romantic relationships. Living in True Self involves taking responsibility for your own emotional wellbeing, and allowing others to be responsible for their own emotional wellbeing.

#### 12.8 True Self and the Power of Intention

The ultimate goal of Mindfulness-Based Ecotherapy is to free yourself from the assumptions and barriers to connection that keep you from living fully in your True Self. Refer back to your list of *Things that Keep Me from Feeling Connected* from Session 7. How many of those barriers to connection have to do with your own assumptions about the way things work in your life?

Return to your image of your True Self that we created in Session 2.4: *Radical Acceptance of True Self.* Our intention with Mindfulness-Based Ecotherapy is to be able to live fully in True Self. What paradigm shifts would have to take place in order for that to happen? How many assumptions have you made about life that may not be helpful to your living fully in True Self? Is there a way you could change your own personal story that would lead you to be more accepting of yourself? If you did so, would it help you to become the person you were meant to be?

Imagine this scene:

You're walking alone in the forest one day. Suddenly your Fairy Godmother appears before you.

"Greetings," she says. "You have found my secret hiding place, and now you will be granted a single wish."

You protest, "But I thought Fairy Godmothers granted three wishes?"

"Ahhh," your Fairy Godmother says, "But I am a special Fairy. I have but one power...the power to give you the life you have always wanted. I cannot grant you material possessions, or change other people, or make any changes in the environment around you. All I can do is to change you into the person you want to be."

Your Fairy Godmother waits for your reply. What would you tell her? Go on to the next page and answer the questions on the *What I Would Tell My Fairy Godmother* exercise.

# What I Would Tell My Fairy Godmother

Name: \_\_\_\_\_

\_\_\_\_\_ Date: \_\_\_\_\_

You're walking in the woods when you meet your own special Fairy Godmother. She offers to grant you a single wish, but this Fairy Godmother cannot change other people. She cannot change the world. This Fairy Godmother can only change things about the way you think and feel. The Fairy Godmother asks you what you would like to change about yourself.

What would you tell your Fairy Godmother? Answer the questions below in the space provided:

What would you ask the Fairy Godmother to change about the way you think?

What would you ask the Fairy Godmother to change about the way you feel?

What would you ask the Fairy Godmother to change about the assumptions you have made concerning your life?

What would you ask the Fairy Godmother to change about the assumptions you have made about your ability to live fully in your True Self?

### 12.9 Becoming the Fairy Godmother

What did you learn about yourself from the Fairy Godmother? Of course, the above is a fanciful scenario, but the good news is that the Fairy Godmother is real! The Fairy Godmother is your own True Self. Look again at your answers to the questions on the *What I Would Tell My Fairy Godmother* exercise. Are there any answers there that are beyond your own ability to change? Why? Why not?

### 12.10 Killing the Goose

"Love people, not things; use things, not people." — Spencer W. Kimball

There's a fairy tale called The Goose Who Laid the Golden Egg. For you who are unfamiliar with the story, it's about a farmer who had a magical goose. This magical goose laid one golden egg per day. The farmer sold these eggs and made quite a comfortable living for himself and his family. But one day the farmer began thinking that instead of just having the one egg every day, wouldn't it be nice to have a whole bunch of golden eggs all at once?

The farmer began to have many sleepless nights thinking of all the things he could buy if he could get all the eggs at once.

Finally one day his greed got the better of him, and he decided to kill the goose, cut it open, and take all the eggs at once for himself. So this is what he did.

But when he killed the goose and cut it open, there were no eggs inside. The goose produced a fresh new golden egg every day, but it took a day for the goose to produce it. Now that the farmer had killed the goose, not only did he not have a big pile of golden eggs, but the one golden egg per day that he had gotten in the past was gone as well. So for the rest of his life he had to work and scratch in the dirt just to get by.

We do not live in a sustainable society. Most of the resources that we take for granted are finite in

quantity. Many cannot be replenished. Once they're gone, they're gone. Little by little, we are killing off the goose that laid the golden egg. Even the most dyed-in-the-wool materialist must know this deep in the back of his or her mind. What sort of impact does this have on our individual psyches? On our collective conscious? A quick glance at the popularity of movies with apocalyptic themes will tell you that this meme is deeply imbedded within us.

What sort of impact does this knowledge have on the way we live our day-to-day lives?



The quote from Spencer W. Kimball reminds us to think about what's truly important in life. How much of your own personal happiness comes from things? How much of it comes from your relationship with people? With nature? With yourself? Yes, a certain amount of material possessions are necessary to survive in life, but as the Beatles reminded us, "Money can't buy me love."

#### 12.11 What's Possible

What if you could create the whole world all over again? Think about the Fairy Godmother from the previous section. Suppose you had another Fairy Godmother who would restore the world to its primal state, with all the people and all the animals, and all the forests, but without all the factories, traffic, and industries that pollute the Earth, our Mother. Suppose you could start over with all the knowledge and technology we have right now. But imagine the technology would be applied in appropriate, sustainable ways that focused on people and nature instead of rabid materialism. What sort of world would you create?

There are a lot of top-down environmental efforts through legislation to improve our ecological situation. There is a place for such actions, but I don't think that a top-down approach will yield results quickly enough to avert environmental catastrophe. I believe that what is needed is a bottom-up approach.

Section 8.1 illustrates the concept of second-order change. A first-order change is winning or losing according to the rules of the game. A second-order change involves changing the rules of the game so it is possible to win. The game we're playing right now with the environment is a no-win game. We need to change the rules of the game if humankind, and the planet, are going to survive and thrive.

The way we change the rules of the game is to change the culture itself by changing our values. Material possessions are a necessity, but they are not a solution to all of life's problems. If we change our values to respect the things that are truly important in our lives, then I believe that a sustainable culture will automatically emerge from the bottom-up.

Can you imagine a whole culture of people living mindfully and caring about themselves by caring about the environment? If that culture swept over the planet, what would that do for the mental and physical wellbeing of every person on this earth? Imagine a whole world full of people in touch with their own True Selves, living out the lives they were born to have! I personally cannot imagine a greater adventure.

This workbook contains the basic tools you need to bring about such a paradigm shift for you and your family. Take the lessons you've learned here. Apply them to your own life, and help your family and friends to apply them to their lives as well. If the whole world learned to live mindfully, in balance with and a part of nature, then the global environmental crisis would take care of itself.

#### 12.12 Walking the Path

We're now coming to the end of our journey together. Whether you are completing this workbook as part of a class, or on your own, congratulations for all you hard work! You've learned a great deal about yourself, your relationship with others, and your relationship with nature. You've developed and created some tools that will help you along your journey. Now go out and do something nice for yourself...you deserve it!

If you completed this workbook on your own, and are interested in taking a live series with a trained facilitator, visit www.mbft.org for a schedule and registration information.

Now go forth and enjoy living as the person you were meant to be!

# Glossary

- Animal-Assisted Therapy an experiential form of therapy in which animal assistants help to facilitate the therapeutic process.
- archetype an inborn symbol, image or concept common to all people and present at birth in the unconscious mind. The collection of all archetypes common to all humans is what Jung called the *collective unconscious*.
- autonomic nervous system the part of the central nervous system that regulates automatic functions like breathing and heartbeat. The autonomic nervous system is made up of the sympathetic and parasympathetic nervous systems.
- *beginner's mind* The ability to greet each day with a new mind, without assumptions, preconceptions, or judgments. It is about cultivating a childlike sense of wonder about the world around us, and about ourselves.
- *being mode* The antithesis of doing mode; the process of focusing on what your senses are telling you in the present moment rather than focusing on the thinking cycle.
- *being non-judgmental* the act of setting aside assumptions and preconceptions about the motives and actions of others and of self; the ability to be gentle and forgiving.
- *catastrophizing* a ruminating cycle in which a person creates negative predictions about the outcome of future events, usually through the process of *musturbating*.
- *centering* one of the skills of mindfulness; centering involves letting go of thoughts about the past or future and bringing thoughts to the present moment by focusing on one thing at a time and living in the now.
- collective unconscious according to Carl Jung, the collective unconscious is the repository of all archetypes, or symbols, shared by all of humankind. This repository resides in the unconscious mind and is inborn rather than learned.
- connecting the act of joining with others, or with the divine, or with nature and ourselves in a loving, respectful and grateful way
- *crystal ball thinking* trying to predict the future or read other people's thoughts and feelings by making assumptions and judgments about their thoughts, feelings, or intentions.
- describing one of the skills of mindfulness; the process of taking energy out of the thinking cycle and placing energy into the sensing cycle by describing the details of a thing to oneself.
- *doing mode* the opposite of *being mode*; the state of engaging the thinking cycle in an effort to find solutions to a problem or to ruminate over problems or feelings.
- *downstairs brain* the feeling part of the brain, consisting of the limbic system and related structures. The downstairs brain only has three ways it can respond to stimuli: fight, flight, or freeze.
- ecopsychology the study of the effects of nature on the psychology of humans and other animals.
- ecotherapy the use of the tools and techniques of ecopsychology in a therapeutic way and/or in a therapeutic setting.
- emotional mind the state of mind when one is being ruled by one's emotions.
- *experiential avoidance* the act of trying to stop stressful thoughts or emotions, thereby making the stressful thoughts and feelings cycle worse.
- fascination a natural interest in the environment, requiring no effort of concentration
- *fight, flee or freeze* the only three options for response that the downstairs brain of the limbic system has.

focused attention - a concentrated cognitive effort to avoid distractions in the environment.

- focusing on one thing at a time one of the skills of mindfulness; the ability to direct one's attention to one task at a time or one experience at a time in order to avoid getting overwhelmed with a multitude of tasks.
- fully participating one of the skills of mindfulness; the act of engaging all the senses to focus on the here and now, thereby enriching the moment-to-moment experience of life.
- grounding one of the skills of mindfulness; the process, during meditation, of connecting yourself to the earth by imagining roots of energy extending from your trunk and into the ground.
- *Hebb's Postulate* "What fires together, wires together;" i.e., as neurons are activated in new pathways, they tend to connect to each other, strengthening the connection. The more those pathways are used, the stronger the connection becomes. This is how habits of thinking and feeling are formed.
- *Ideal Self* In Rogerian therapy, the Ideal Self is the person an individual would like to be; who we would be if we could "get out of our own way."
- *individuation* The process of striking a balance between the Shadow and the Persona. The Shadow represents the forces of chaos and darkness within an individual, and the Persona represents the forces of order and light.
- insanity doing the same thing in the same ways and expecting different results this time
- *intention, the power of* one of the skills of mindfulness; the process of creating solutions instead of focusing on the problem.
- Internal Observer the self that is not part of the thought or feeling cycle; the True Self.
- *letting go* one of the skills of mindfulness; the ability to change the things one can while accepting the things one cannot change.
- *limbic system* the "downstairs brain" responsible for emotions; the limbic system can only respond to a situation in one of three ways: fight, flee or freeze.
- *living in the now* living in the present moment
- living in True Self see "True Self, living in"
- meme an idea or a belief that gets passed on from one person to another; an imitated thing
- *mind trap* to be trapped by the mind into dwelling on memories of the past, or projections of memory onto the future.
- *mindful acceptance* the art of being able to let go of the things in your life you cannot change.
- *mindful awareness* the process of shifting from doing mode to being mode.
- *mindful openness* the quality of learning to "zoom out" and see things in the bigger picture. The ability to focus on our values instead of on the day-to-day details.
- *Mindfulness-Based Ecotherapy (MBE)* a blending of mindfulness and ecopsychology. MBE uses nature to facilitate mindful awareness. MBE is used as a framework for helping individuals and families to find deeper connections in their own lives, and to give more meaning and enjoyment to the activities of daily living.
- *musturbating* a type of mind trap in which we become caught in ruminating cycles that lead to catastrophizing. Musturbating often takes the form of phrases like, "I must do this," or "I must not do this."

*naming ceremony* – a rite of passage in which a person takes a new spiritual name, or is given one.

natural experiences – experiences in nature.

- nature as healer one of the skills of Mindfulness-Based Ecotherapy; the skill of using nature to facilitate healing.
- *nature as metaphor* one of the skills of Mindfulness-Based Ecotherapy; the skill of using nature as a metaphor for one's life journey to living in True Self.
- *nature as nurture* one of the skills of Mindfulness-Based Ecotherapy; the skill of creating a reciprocal nurturing cycle with nature.
- nature as teacher one of the skills of Mindfulness-Based Ecotherapy; the skill of using nature as a teacher.
- numinous an experience that gives one a spiritual sense of connection to the divine, to others, or to self
- *observing* one of the skills of mindfulness; the ability to shift from thinking mode to sensing mode by paying attention to and observing the present moment.
- ogham The Celtic alphabet known as ogham consists of three sets of five consonants and one set of five vowels. The traditional variant of this alphabet contains a total of twenty-five letters. Each letter in the ogham alphabet also stands for a tree. The letter 'A' stands for the elm tree, the letter 'B' stands for the birch, the letter 'C' stands for the hazel, and so on.
- *parasympathetic nervous system* the part of the autonomic nervous system responsible for calming and soothing.

Perceived Self – the way we see ourselves.

Persona – the face, or personality, or mask, which we present to others.

power of intention - see intention, power of

- *radical acceptance* the concept that we must accept the things we cannot change; the realization that we cannot change others, we can only change ourselves.
- rational mind the reasoning, logical mind, devoid of emotion.

reconnecting – the process of connecting again to nature in order to restore spiritual balance.

- root meme the meme that is the source of all other memes in a complex idea or belief.
- *ruminating cycle* sometimes referred to as 'snowballing,' a ruminating cycle is the process by which one stressful thought or feeling leads to another and to another until we are overwhelmed.
- sacred space a natural space (preferably outdoors) that is set aside for quiet contemplation, meditation, and connecting with nature.
- sensing mode the opposite of thinking mode; moving energy and attention out of the thinking cycle and into the sensing cycle by focusing on what your senses are telling you.
- sensory integration meditation a type of mindful meditation that allows us to bring our minds more in tune with our bodies by focusing only on the information we get from our senses
- Serenity Prayer "God grant me the serenity to accept the things I cannot change; courage to change the things I can; and wisdom to know the difference."
- Shadow in Jungian psychoanalysis, the Shadow is the counterpart to the Persona; the Shadow consists of all the behaviors and impulses we would prefer to hide from others.
- situation-specific learning a type of learning in which two stimuli become linked together so that being stimulated by one causes the recall of the other as well; e.g., if a bell is rung every time a dog is fed, the dog will eventually begin to salivate whenever a bell is rung because he is expecting to be fed.

- sympathetic nervous system the part of the autonomic nervous system responsible for activating the fight, flight, or freeze response.
- *thinking mode* the counterpart of sensing mode; the process of engaging in the ruminating cycles of doing mode.
- totem an animal guide or assistant selected by an individual as an archetype and a metaphor for oneself.
- *True Self* the Ideal Self; who you would be if you could live without limits.
- *True Self, living in* the process of individuation; a skill of Mindfulness-Based Ecotherapy; becoming the person you were born to be.
- upstairs brain the cerebral cortex; the part of the brain that regulates thinking.
- wise body a body informed by the skills of mindfulness.
- *wise mind* a balance of rational mind and emotional mind; emotion tempered by reason and reason informed by emotion.

# References

Adler, Margot (1986). Drawing Down the Moon. New York, NY: Penguin Books.

- Altner, N. (2002). Mindfulness Practice and Smoking Cessation: The Essen Hospital Smoking Cessation Study. *Journal for Meditation and Meditation Research*, 2, 9-18.
- Alvarsson J, Wiens S., & Nilsson M. (2010). Stress and recovery during exposure to nature sounds and environmental noise. Int. J Environ Res Public Health, 2010 (7) 1036-106.
- Antonioli, C. & Reveley, M. A. (2005). Randomised controlled trial of animal facilitated therapy with dolphins in the treatment of depression. British Medical Journal, 2005, vol. 331, no. 7527, pp. 1231–1234.
- Astin, J.A. (1997). Stress Reduction through Mindfulness Meditation: Effects on Psychological, Symptomatology, Sense of Control, and Spiritual Experiences. *Psychotherapy Psychosomatics*, 66, 97-106.
- Astin J.A., Berman B.M., Bausell B., Lee W.L., Hochberg M, & Forys K.L. (2003). The efficacy of mindfulness meditation plus Qigong movement therapy in the treatment of fibromyalgia: a randomized controlled trial, *Journal of Heumatology*, 2003 Oct; 30(10):2257-62.
- Baer, R. A. (2003). Mindfulness training as a clinical intervention: A conceptual and empirical review. *Clinical Psychology: Science and Practice*, 10(2), 125–143. Introduction to Special Issue 183
- Baer, R. A., Smith, G. T., & Allen, K. B. (2004). Assessment of mindfulness by self-report: The Kentucky Inventory of Mindfulness Skills. Assessment, 11, 191–206.
- Baer, R. A., Smith, G. T., Hopkins, J., Krietemeyer, J., & Toney, L. (2006). Using self-report assessment methods to explore facets of mindfulness. Assessment, 13, 27–45.
- Bartholomew, K., & Horowitz, L. M. (1991). Attachment styles among young adults: A test of a four-category model. *Journal of Personality and Social Psychology*, 61, 226-244.
- Benson, H. (1996). Timeless healing: The power and biology of belief. New York: Fireside Books.
- Benzies, Karen & Mychasiuk, Richelle (2007). Fostering family resiliency: a review of the key protective factors. *Child* and Family Social Work 2009, 14, pp 103–114.
- Bergum, Vanjie (1989). Woman to Mother: A Transformation. Bergin and Garvey Publishers, Westport, Connecticut.
- Bernhard, J. D., Kristeller, J., Kabat-Zinn, Jon (1988), Effectiveness of relaxation and visualization techniques as an adjunct to phototherapy and photochemotherapy of psoriasis. *Journal of the American Academy of Dermatology*, 19(3), 572-573.
- Bishop, S. R. (2002). What do we really know about mindfulness-based stress reduction? *Psychosomatic Medicine, 64, 71–84*.
- Blair, D. (2009). The Child in the Garden: An Evaluative Review of the Benefits of School Gardening. The Journal of Environmental Education, WINTER 2009, VOL. 40, NO. 2
- Bly, Robert (1990). Iron John: A Book about Men, Addison-Wesley, New York, NY.
- Borchers, J.G., and Bradshaw, G.A. (December, 2008). How green is my valley—and mind. Ecotherapy and the greening of psychology. *Counseling Today, pp.* 38-41. Brown, D., Forte, M., & Dysart, M. (1984). Visual sensitivity and mindfulness meditation. *Perceptual and Motor Skills*, 58(3)775-784, June, 1984.
- Brown, D., Forte, M., & Dysart, M. (1984). Differences in visual sensitivity among mindfulness meditators and nonmeditators, *Perceptual and Motor Skills*, 58(3), 727-733, June, 1984.

- Brown, K. W., & Ryan, R. M. (2003). The benefits of beings present: Mindfulness and its role in psychological wellbeing. *Journal of Personality and Social Psychology*, 84, 822–848.
- Brown, K. W., Ryan, R. M., & Creswell, J. D. (2007). Mindfulness: Theoretical foundations and evidence for its salutary effects. *Psychological Inquiry*, 18(4), 211–237.
- Buchheld, N., Grossman, P., & Walach, H. (2001). Measuring mindfulness in Insight Meditation (Vipassana) and meditation-based psychotherapy: The development of the Freiburg Mindfulness Inventory (FMI). Journal for Meditation and Meditation Research, 1, 11–34.
- Campbell, Joseph. (1968). The Hero with a Thousand Faces. Princeton, New Jersey: Princeton University Press.
- Carlson, L.E., & Garland, S.N. (2005). Impact of mindfulness-based stress reduction (MBSR) on sleep, mood, stress and fatigue symptoms in cancer outpatients, *International Journal of Behavioral Medicine*. 2005; 12(4):278-85.
- Carlson, L.E., Speca, M., Patel, K.D., & Goodey, E. (2004). Mindfulness-based stress reduction in relation to quality of life, mood, symptoms of stress and levels of cortisol, dehydroepiandrosterone sulfate (DHEAS) and melatonin in breast and prostate cancer outpatients. *Psychoneuroendocrinology*. 2004 May; 29(4):448-74.
- Carson, J.W.; Keefe, F.J.; Lynch, T.R.; Carson, K.M.; Goli, V.; Fras, A.M. & et al. (2005). Loving-kindness meditation for chronic low back pain: results from a pilot trial. *Journal of Holistic Nursing*, 23(3): 287-304; Sep 2005.
- Celtic Tree Astrology: http://www.whats-your-sign.com/celtic-tree-astrology.html downloaded June 22, 2015
- Chadwick, P., Hember, M., Symes, J., Peters, E., Kuipers, E., & Dagnan, D. (2008). Responding mindfully to unpleasant thoughts and images: Reliability and validity of the Southampton Mindfulness Questionnaire. *British Journal of Clinical Psychology*, 47, 451–455.
- Childs, D. (2007). Mindfulness and the psychology of presence. *Psychology and Psychotherapy: Theory, Research and Practice* 80, 367–376.
- Coelho, H. F., Canter, P. H., & Ernst, E. (2007). Mindfulness-based cognitive therapy: Evaluating current evidence and informing future research. *Journal of Consulting Clinical Psychology*, 75(6), 1000–1005.
- Commentary. Mindfulness and metaphor in relapse prevention: An interview with G. Alan Marlatt. Journal of the American Dietetic Association, 94(8), 846-848, 1994.
- Cordon, S. L., Brown, K. W., & Gibson, P. R. (2009). The role of mindfulness-based stress reduction in perceived stress: Preliminary evidence for the moderating role of attachment style. *Journal of Cognitive Psychotherapy: An International Quarterly*, 23(3), 258–269.
- Covert, A.M., Whiren, A.P., Keith, J. & Nelson, C. (1985). Pets, early adolescence and families. *Marriage and Family Review*, 8(3-4), 95-108.
- Coyle, James P. (2009). An Exploratory Study of the Nature of Family Resilience, State University of New York at Buffalo, Buffalo, New York.
- Davidson, Richard J., Kabat-Zinn, Jon et al. (2003) Alterations in Brain and Immune Function Produced by Mindfulness Meditation. *Psychosomatic Medicine*, 65, 564-570.
- Davis, K. M., Lau, M. A., & Cairns, D. R. (2009). Development and preliminary validation of a trait version of the Toronto Mindfulness-scale. *Journal of Cognitive Psychotherapy: An International Quarterly*, 23(3), 185–197.
- Dimeff, L., & Linehan, M.M. (2001). Dialectical Behavior Therapy in a Nutshell. The California Psychologist, 34, 10-13.
- Dyer, Jade (2007). How Does Spirituality Affect Physical Health? A Conceptual Review, *Holistic Nursing Practice* 2007; 21(6):324–328
- Edwards, D.L. (1991). A meta-analysis of the effects of meditation and hypnosis on measures of anxiety. *Dissertation abstracts international*, 52, (2-B), 1039-1040.

- Farber, E.M., & Nall, L. (1984). An appraisal of measures to prevent and control psoriasis. *Journal of the American* Academy of Dermatology. 10(3), 511-17, March, 1984.
- Feldman, G., Hayes, A., Kumar, S., Greeson, J., & Laurenceau, J. P. (2007). Mindfulness and emotional regulation: The development and initial validation of the Cognitive and Affective Mindfulness Scale-Revised (CAMS-R). *Journal of Psychopathology and Behavioral Assessment, 29, 177–190.*
- Fine, A. (2000). Animals and therapists: incorporating animals in outpatient psychotherapy. In A. Fine (ed.) Handbook on Animal-Assisted Therapy: Theoretical Foundations and Guidelines for Practice (179-211). San Diego, California, Academic Press.
- Fisher, A. (2002). Radical ecopsychology. Psychology in the service of life. Albany: State University of New York Press.
- Freud, S. (2004) The Interpretation of Dreams: Third Edition. Glacier National Park, Montana: Kessinger Publishing.
- Froggatt, Wayne (1993). Choose to be Happy: Your Step-by-Step Guide, Harper-Collins, Aukland, New Zealand.
- Garner-Nix, J., Blackman, S., Barbati, J., & Grummitt, J. (2008). Evaluating distance education of a mindfulness-based meditation program for chronic pain management. *Journal of Telemedicine and Telebealthcare, 14, 88–92*
- Gelderloos, P., Walton, K., Orme-Johnson, D., & Alexander, C. (1991). Effectiveness of the transcendental meditation program in preventing and treating substance misuse: A review. *International journal of the addictions*, 26 (3), 293-325.
- Goldenberg, D.L., Kaplan, K.H., & Galvin-Nadeau, M. (1993). The Impact of Meditation-Based Stress Reduction Program on Fibromyalgia. *General Hospital Psychiatry*, 15, 284-289, 1993.
- Goldin, P., Ramel, W., & Gross, J. (2009). Mindfulness meditation training and self-referential processing in social anxiety disorder: Behavioral and neural effects. *Journal of Cognitive Psychotherapy: An International Quarterly, 23(3), 242–257.*
- Graves, Robert (1997). The White Goddess, Farrar Straus Giroux, London, England.
- Gray, D.P. (2004). Complementary and alternative therapies. In: *Medical Surgical Nursing*, S.M., Lewis, L. Heitkemper, & S.R. Dirksen, (Eds). pp: 94-109, St. Louis: Mosby Inc; ISBN-13: 978-0323016100.
- Grepmair, L., Mitterlehner, F., Loew, T., Bachler, E., Rother, W., & Nickel, M. (2007). Promoting mindfulness in psychotherapists in training influences the treatment results of their patients: A randomized, double-blind, controlled study. *Psychotherapy Psychosomatics*, *76*, *332–338*.
- Grossman, P., Nieman, L., Schmidt, S., & Walach, H. (2004). Mindfulness-based stress reduction and health benefits: A meta-analysis. *Journal of Psychosomatic Research*, 57(1), 35–43.
- Harter, S. (1999). The Construction of the Self: A Developmental Perspective. New York, NY: Guilford Press.
- Hassink, J. &, van Dijk, M. (Eds.). (2006). Farming for health: Green-care farming across Europe and the United States of America. Proceedings of the Frontis Workshop on Farming for Health, Wageningen, the Netherlands, 16-19 March, 2005. New York: Springer.
- Hayes, S. C., Strosahl, K., & Willson, K. G. (1999). Acceptance and commitment therapy: An experiential approach to behavior change. New York: Guilford Press.
- Herbert, Frank (1965). Dune, Chilton Books, New York, NY.
- Hirst, I.S., (2003). Perspectives of mindfulness. Journal of Psychiatric and Mental Health Nursing, 10: 359-366.
- Hölzel, Britta, Carmody, James, Vangela, Mark, Congletona, Christina, Yerramsettia, Sita M., Garda, Tim, & Lazar, Sara W. (2011). Mindfulness practice leads to increases in regional brain gray matter density. *Psychiatry Research: Neuroimaging 191 (2011) 36-43.*

- Johnson, Susan M. (2004). The Practice of Emotionally Focused Couple Therapy: Creating Connection. Brunner-Routledge, New York, NY.
- Jung, C. G. (1927). The Archetypes and the Collective Unconscious. Collected Works, Vol. 9.i, pars. 87-110.
- Jung, C. G. (1962). Symbols of Transformation: An analysis of the prelude to a case of schizophrenia (Vol. 2, R. F. C. Hull, Trans.). New York: Harper & Brothers.
- Kabat-Zinn, J., (1982). An Out-Patient Program in Behavioral Medicine for Chronic Pain Patients Based on the Practice of Mindfulness Meditation: Theoretical Considerations and Preliminary Results *General Hospital Psychiatry*, 4: 33-47.
- Kabat-Zinn, J. (1990). Full catastrophe living: Using the wisdom of your mind to face stress, pain and illness. New York: Dell.
- Kabat-Zinn, J., (1996). Mindfulness Meditation: What It Is, What It Isn't, and Its Role in Health Care and Medicine. *Comparative and Psychological Study on Meditation*, 1996 161-170.
- Kabat-Zinn, J., & Chapman-Waldrop, A., (1988). Compliance with an Outpatient Stress Reduction Program: Rates and Predictors of Completion. *Journal of Behavioral Medicine*, 11: 333-352.
- Kabat-Zinn, J., Chapman, A., & Salmon, P., (1997). Relationship of Cognitive and Somatic Components of Anxiety to Patient Preference for Different Relaxation Techniques *Mind/Body Medicine*, 2, 101-109.
- Kabat-Zinn, J., Lipworth, L., & Burney, R., (1985). The Clinical Use of Mindfulness Meditation for the Self-Regulation of Chronic Pain. *Journal of Behavioral Medicine*, 8: 163-190.
- Kabat-Zinn, J., Lipworth, L., Burney, R., & Sellers, W., (1986). Four year Follow-up of a Meditation-Based Program for the Self-Regulation of Chronic Pain: Treatment Outcomes and Compliance. *Clinical Journal of Pain*, 2: 159-173.
- Kabat-Zinn, J., Massion, A.O., Kristeller, J., Peterson, L.G., Fletcher, K., Pbert, L., Linderking, W., & Santorelli, S.F., (1992). Effectiveness of a Meditation-Based Stress Reduction Program in the Treatment of Anxiety Disorders. *American Journal of Psychiatry*, 149: 936-943.
- Kabat-Zinn, J., Wheeler, E., Light, T., Skillings, A., Scharf, M.S., Cropley, T.G., Hosmer, D., and Bernhard, J. (1998). Influence of a mindfulness--based stress reduction intervention on rates of skin clearing in patients with moderate to severe psoriasis undergoing phototherapy (UVB) and photochemotherapy (PUVA), *Psychosomatic Medicine*, (60), 625-632.
- Kabat-Zinn, J. (2003). Mindfulness-based Interventions in context: Past, present, and future. *Clinical Psychology*, May, 2003, 10 (2), 144-156.
- Kaplan, K.H., Goldenberg, D.L., Galvin-Nadeau, M. (1993). The Impact of Meditation-Based Stress Reduction Program on Fibromyalgia. *General Hospital Psychiatry*, 15, 284-289.
- Kornfield, Jack & Breiter, Paul (2004). A Still Forest Pool: The Insight Meditation of Achaan Chah. Quest Books, Wheaton IL.
- Kreitzer, M.J., Gross, C.R., Ye, X., Russas, V., & Treesak, C. (2005). Longitudinal impact of mindfulness meditation on illness burden in solid-organ transplant recipients, *Progressive Transplant*. June 2005; 15(2):166-72.
- Kristeller, J.L. & Halleh, C. B. (1999). An exploratory study of a meditation-based intervention for binge eating disorder. *Journal of Health Psychology*, 4: 357 – 363.

- Kuo, F.E., & Taylor, A.F. (2004). A Potential Natural Treatment for Attention-Deficit/Hyperactivity Disorder: Evidence from a National Study. *American Journal of Public Health, September 2004, Vol 94, No. 9.*
- Kutz, I., Borysenko, J.Z., & Benson, H. (1985). Meditation and Psychotherapy: A Rationale for the Integration of Dynamic Psychotherapy, the Relaxation Response, and Mindfulness Meditation. *American Journal of Psychiatry*, 142(1), 1-8, January, 1985.
- Kuyken, W., Byford, S., Taylor, R. S., Watkins, E., Holden, E., White, K., et al. (2008). Mindfulness-based cognitive therapy to prevent relapse in recurrent depression. *Journal of Consulting and Clinical Psychology*, 76(6), 966–978.
- Lau, M. A., Bishop, S. R., Segal, Z. V., Buis, T., Anderson, N. D., Carlson, L., et al. (2006). The Toronto Mindfulness Scale: Development and validation. *Journal of Clinical Psychology*, 62, 1445–1467.
- Lazar, S. W., Kerr, C. E., Wasserman, R. H., Gray, J. R., Greve, D. N., Treadway, M. T., et al. (2005). Meditation experience is associated with increased cortical thickness. *Neuroreport*, 16(17), 1893–1897.
- Linehan, M. M. (1993). Cognitive behavioral treatment of borderline personality disorder. New York: Guilford Press.
- Levine, M.M. & Bohn, S. (1986). Development of social skills as a function of being reared with pets. Living together: people, animals and the environment. Delta Society International Conference, Boston, MA.
- Louv, Richard (2005). Last Child in the Woods: Saving Our Children from Nature-Deficit Disorder. Chapel Hill, NC: Algonquin Books.
- Lykins, E. L. B. & Baer, R. A. (2009). Psychological functioning in a sample of long-term practitioners of mindfulness meditation. Journal of Cognitive Psychotherapy: An International Quarterly, 23(3), 226–241.
- Mansky, P.J., & Wallerstedt, D.B. (2006). Complementary medicine in palliative care and cancer symptom management. *Cancer Journal*: 2006 Sep-Oct; 12(5):425-31.
- Marcus, M.T., Fine, M., & Kouzekanani, K. (2001). Mindfulness-Based Meditation in a Therapeutic Community. *Journal of Substance Use*, 5, 305-311.
- Marcus, M.T., Fine, M., Moeller, F. G., Khan, M.M., Pitt, K., & Liehr, P. (2003). Changes in stress levels following mindfulness-based stress reduction in a therapeutic community. *Addictive Disorders and Their Treatment*, 2: 63-68.
- Marcus, M.T., Liehr, P., Schmitz, J., Moeller, F., Swank, P., Fine, M., Cron, S., Granmayeh, L.K., & Carroll, D. (2007). Behavioral Therapies Trials. *Nursing Research*, 56, 3: 210-216.
- Marlatt, G.A. (1994). Mindfulness and metaphor in relapse prevention: an interview with G. Allan Marlatt. *Journal of the American Dietetic Association*, 94(8), 846-8, Aug., 1994.
- Massion, A. O., Teas, J., Heber, t J.R., Wertheimer, M.D., & Kabat-Zinn, J. (1995). Meditation, melatonin and breast/prostate cancer: hypothesis and preliminary data, *Medical Hypotheses*, 44(1), 39-46. Jan. 1995.
- McConnell, Allen R. et al (2011) Friends with Benefits: On the Positive Consequences of Pet Ownership. *Journal of Personality and Social Psychology*, 2011, Vol. 101, No. 6, 1239 –1252
- Mehrabian, Albert (1972). Silent Messages: Implicit Communication of Emotions and Attitudes, Wadsworth Publishing Company, Belmont, California.
- Melson, G.F. (1990). Pet ownership and attachment in young children: relation to behavior problems and social competence. Annual Meeting of the Delta Society, Houston, TX.
- Miller, J., Fletcher, K., & Kabat-Zinn, J. (1995). Three-year follow-up and clinical implications of a mindfulness-based intervention in the treatment of anxiety disorders. *General hospital psychiatry*, 17, 192-200.

- Minor, H.G., Carlson, L.E., Mackenzie, M.J., Zernicke, K., & Jones, L. (2006). Evaluation of a Mindfulness-Based Stress Reduction (MBSR) program for caregivers of children with chronic conditions. *Social Work Health Care*, 2006; 43(1):91-109.
- Minor, Robert N. (2007). When Religion is an Addiction. Humanity Works, St. Louis, MO.
- Mirisse, Dhammika (2000). Stress reduction for youth through mindfulness and lovingkindness meditation. (Master's thesis, University of Colombo, Sri Lanka, Simon Fraser University). National Library of Canada.
- Napoli, Maria. (2004). Mindfulness training for teachers: A pilot program. Complementary health practice review, 9 (1) 31-42.
- National Institute for Clinical Excellence. (2004). Depression: Management of depression in primary and secondary care. *Clinical Guideline 23*.
- Nhat Hanh, Thich (1997). True Love: A Practice for Awakening the Heart, Shambhala Publications, Boston, Massachusetts.
- Palley, Lori S.; O'Rourke, P. Pearl; & Niemi, Steven M. (2010). Mainstreaming Animal-Assisted Therapy. *ILAR Journal*, Volume 51, Number 3 2010.
- Perry, B. D. (2009, November 25). Childhood Experience and the Expression of Genetic Potential: What Childhood Neglect Tells Us About Nature and Nurture. Retrieved November 25, 2009, from Feral Children's website: http://www.feralchildren.com/ en/pager.php?df=perry2002&pg=9
- Purcell, A.H. Corbin, J.D. Hans, K.E. (2007). Urban Riparian Restoration: An Outdoor Classroom for College and High School Students Collaborating in Conservation, *Madrono, Vol. 54, No. 3, pp. 258–267, 2007.*
- Roggenbuck, J.W. & Driver, B.L. (2000). Benefits of Nonfacilitated Uses of Wilderness. USDA Forest Service Proceedings RMRS-P-15-VOL-3.
- Rowan, John (1990). Subpersonalities: The People Inside Us. Routledge, Chapman & Hall, Incorporated.
- Salomon, A. (1995). Animals as a means of emotional support and companionship for children aged 9 to 13 years old. Conference on Human Animal Interactions, Animal Health, and Quality of Life, Sept 6-9, Geneva, Switzerland.
- Segal, Z. V., Williams, J. M. G., & Teasdale, J. D. (2002). Mindfulness-based cognitive therapy for depression: A new approach for preventing relapse. New York: Guilford Press.
- Sempik, J. and Spurgeon, T. (2006) Lessons learnt Evidence from practice: The use of plants and horticulture in promoting health and well-being in: Proceedings of the 6th International Congress on Education in Botanic Gardens, Richmond: Botanic Gardens Conservation International in association with Oxford: University of Oxford Botanic Garden (ISBN 1-905164-13-0).
- Shapiro, S. L. (2009). The integration of mindfulness and psychology. Journal of Clinical Psychology, 65(6), 555-560.
- Siegel, Daniel J. (1999). The Developing Mind: How Relationships and the Brain Interact to Shape Who We Are, Guilford Press, New York, NY.
- Siegel, Daniel J. (2007). The Mindful Brain: Reflection and Attunement in the Cultivation of Well-Being, W.W. Norton & Co., New York, NY.
- Snyder, M. & Wieland, J. (2003). Complementary and alternative therapies: What is their place in the management of chronic pain? Nurs Clin North Am. 38(3): 495-508; Sep 2003.
- Sponselee, A.M., de Kort, Y. & Meijnders, A. (2004). Healing Media: The moderating role of presence in restoring from stress in a mediated environment. *Presence 2004*.
- Stein, Murray (2005). Individuation: Inner Work. Journal of Jungian Theory and Practice, Vol. 7, No. 2.
- Tale of Two Wolves, Downloaded from http://www.firstpeople.us/FP-Html-Legends/TwoWolves-Cherokee.htm, January 7, 2010

- Teasdale, J. D., Segal, Z. V., Williams, J. M. G., Ridgeway, V. A., Soulsby, J. M., & Lau, M. A. (2000). Prevention of relapse/recurrence in major depression by mindfulness-based cognitive therapy. *Journal of Consulting and Clinical Psychology*, 68, 615–623.
- Toneatto, T., & Nguyen, L. (2007). Does mindfulness meditation improve anxiety and mood symptoms? A review of the controlled research. La Revue Canadienne de Psychiatrie, 52(4), 260–266.
- Twain, Mark (1998). The Adventures of Tom Sawyer, Dover Thrift Editions, New York, NY.
- Van den Berg, A. E., & Ter Heijne, M. (2005). Fear versus fascination: Emotional responses to natural threats. *Journal of Environmental Psychology*, 25 (3), 261-272.
- Vetesse, L. C., Tonneatto, T., Stea, J. N., Nguyen, L., & Wang, J. J. (2009). Do mindfulness meditation participants do their homework? And does it make a difference? A review of the empirical evidence. *Journal of Cognitive Psychotherapy: An International Quarterly, 23(3), 198–225.*
- Walsh, F. (2006). Strengthening Family Resilience, Second Edition. New York, NY: Guilford Press.
- Whittington, A. (2006). Girls in the Woods: Exploring the Impact of a Wilderness Program on Adolescent Girls' Constructions of Femininity. *Journal of Experiential Education*, 2006, Vol. 28, No. 23, pp. 285-289.
- Williams, Mark; Teasdale, John; Segal, Zindel, and Kabat-Zinn, Jon (2007). The Mindful Way Through Depression: Freeing Yourself from Chronic Unhappiness. Guilford Press, New York, NY.

# ABOUT THE MINDFULNESS-BASED ECOTHERAPY PROGRAM

The Mindfulness-Based Ecotherapy Program is an evidence-based 12 week program that utilizes nature's healing power to facilitate well-being. It is available for use at any mental health organization. If you are a mental health professional interested in presenting the program at your organization, training is available for facilitators at www.mbft.org.

If your organization would like to implement the Mindfulness-Based Ecotherapy Program, Charlton Hall, MMFT, LMFT also offers facilitated live instruction and consultation on the program, as well as volume discounts on copies of the *Mindfulness-Based Ecotherapy Handbook.* 

The Mindfulness-Based Ecotherapy Facilitator's Manual will be available in March of 2016.

# **ABOUT THE AUTHOR**

Charlton (Chuck) Hall, LMFT/S is a Licensed Marriage and Family Therapist and Supervisor in South Carolina. Chuck's area of research and interest is using Mindfulness and Ecopsychology to facilitate acceptance and change strategies within a family systemic framework, and he has presented research at several conferences and seminars on this and other topics. He facilitates workshops on Mindfulness and Ecospirituality throughout the Southeast. Chuck's approach to therapy involves helping individuals and families to facilitate change through Mindfulness and Ecopsychology techniques in a non-judgmental, patient-centered, positive environment.

# **Books by Charlton Hall, MMFT, LMFT-S**

### Green Circles: A Sustainable Journey from the Cradle to the Grave

*Green Circles* offers a unique perspective on green living by observing environmentally friendly living throughout the human life cycle. Starting with natural childbirth, finishing with green burial, and examining all phases of life in-between, Hall offers tips and suggestions to help each of us live a greener lifestyle.

ISBN-10: 1481977733 ISBN-13: 978-1481977739

### The Mindful Mood Management Workbook

This workbook is a resource book for those dealing with problems of emotional aggression and emotional addiction. Although it was designed to be used in conjunction with the 12-week Mindful Mood Management program, it may also be useful as a reference for those who have difficulty with emotional regulation.

ISBN-13: 978-1494244927 ISBN-10: 1494244926

### Starting a Family Therapy Business

Although there are many books on starting a business, and even some books on starting a therapy or counseling business, there are none that focus specifically on the special considerations of Marriage and Family Therapists thinking of going into private practice for themselves. This book was written to address these considerations. If you are a Marriage and Family Therapist going into private practice for the first time, this book is for you. If you are another type of mental health professional, you will also find much information that will be useful to you in setting up a private practice. ISBN-13: 978-1492891512 ISBN-10: 1492891517